Alkylresorcinols in Adipose Tissue as Long-term Biomarkers of Whole Grain Wheat and Rye Intake

Huaxing Wu

Faculty of Natural Resources and Agricultural Sciences Department of Molecular Sciences Uppsala

Doctoral thesis Swedish University of Agricultural Sciences Uppsala 2017 Acta Universitatis agriculturae Sueciae 2017:73

Cover: Whole grain rye and wheat, from blurred to clear (Photo: Wenbo Dong)

ISSN 1652-6880 ISBN (print version) 978-91-7760-036-7 ISBN (electronic version) 978-91-7760-037-4 © 2017 Huaxing Wu, Uppsala Print: SLU Service/Repro, Uppsala 2017

Alkylresorcinols in Adipose Tissue as Long-term Biomarkers of Whole Grain Wheat and Rye Intake

Abstract

Alkylresorcinols (AR) are phenolic lipids present in the outer parts of rye and wheat grain kernels. Total AR concentration and the ratio of two AR homologs, C17:0/C21:0, in plasma have been evaluated and used as biomarkers of whole grain rye and wheat intake. The AR C17:0/C21:0 ratio is 1.0 in rye and 0.1 in common wheat and reflects the relative intake of whole grain rye. However, due to the short half-life (4-5 h) of AR in plasma, more long-term biomarkers are needed.

This thesis investigated whether AR in adipose tissue could be used as long-term biomarkers of whole grain wheat and rye intake, and whether these biomarkers, in parallel with whole grain intakes determined by dietary assessment, were associated with blood lipid profiles and breast cancer incidence in two Nordic populations.

A sensitive, high-throughput GC-MS method for quantification of AR concentrations in adipose tissue biopsies was developed, evaluated, and applied. The AR concentrations in adipose tissue were evaluated as long-term biomarkers by correlating them to whole grain intake, measured precisely by repeated food records during a 12-week intervention, and to long-term whole grain wheat and rye intake estimated with food frequency questionnaires (FFQs) in observational studies. Intake was found to be modestly to well correlated with total AR concentrations in adipose tissue, with sex being an important determinant. The performance of AR in adipose tissue as biomarkers of whole grain wheat and rye appeared comparable to that of AR in plasma, and therefore they were further tested in relation to blood lipid profiles and incidence of breast cancer in two observational studies.

Overall, total whole grain wheat and rye, reflected by biomarkers or dietary assessment, were not associated with blood lipids or breast cancer incidence in the populations studied. However, AR C17:0/C21:0 ratio in adipose tissue was inversely associated with low-density lipoprotein cholesterol (LDL-C) in blood and positively associated with the risk of developing ER+ breast cancer among women. These findings suggest that whole grain wheat and rye may have different effects on the endpoints studied but need to be confirmed in other population. The results illustrate the importance of using dietary biomarkers in parallel with conventional dietary assessment.

Keywords: Adipose tissue, alkylresorcinols, biomarkers, breast cancer, cholesterol, plasma, rye, wheat, whole grain

Author's address: Huaxing Wu, Department of Molecular Sciences, SLU P.O. Box 7015, 750 07 Uppsala, Sweden

Dedication

To my parents

五谷为养

Grains and beans, backbone of nutrition -黄帝内经 -Yellow Emperor's Classic of Internal Medicine

Contents

List o	of publications	7
Abbre	eviations	10
1	Background	13
1.1 W	hole grains and health	14
	1.1.1 Whole grains and cardiovascular disease	16
	1.1.2 Whole grains and breast cancer	18
	1.1.3 The potential role of individual whole grains on health	20
1.2 Es	stimation of whole grain intake	20
	kylresorcinols in cereals	21
1.4 Al	bsorption, distribution, and elimination of alkylresorcinols	23
	1.4.1 Absorption	23
	1.4.2 Distribution	23
	1.4.3 Elimination	23
1.5 Al	kylresorcinols and their metabolites as dietary biomarkers	25
	1.5.1 Dietary biomarkers	25
	1.5.2 Alkylresorcinols in plasma and their metabolites in plasma or uri	ine
	as intake biomarkers	27
	1.5.3 Alkylresorcinols in adipose tissue as long-term biomarkers?	29
2	Aims of thesis	30
3	Materials and methods	31
3.1	Reference compounds	31
3.2	Instrumentation	31
3.3	Alkylresorcinols analysis in adipose tissue and plasma	31
	3.3.1 Sample extraction	33
	3.3.2 Solid phase extraction clean-up	33
	3.3.3 Derivatization	34
	3.3.4 Analysis of alkylresorcinols on GC-MS	34
	3.3.5 Calibration	35
	3.3.6 Evaluation of the method	35
3.4	Samples and study designs	36

	3.4.1 Populations, subjects and samples	36
	3.4.2 Dietary assessment of whole grain intake	40
3.5	Statistical analysis	42
4	Results and discussion	45
-		-
4.1	Determination of alkylresorcinols in adipose tissue	45
4.2	Alkylresorcinols in adipose tissue in response to a 12-week controlled	
	whole grain intervention	51
4.3	Alkylresorcinols in adipose tissue as biomarkers under free-living	
	conditions	53
4.4	Alkylresorcinols in adipose tissue vs. alkylresorcinols in plasma as	
	biomarkers	57
4.5	Alkylresorcinols in adipose tissue in relation to blood lipids	58
4.6	Alkylresorcinols in adipose tissue in relation to breast cancer	
	incidence	60
		00
5	General discussion	63
6	Main findings	66
7	Future research	67
Refer	rences	68
Ackn	owledgements	83

List of publications

This thesis is based on the work contained in the following papers, referred to by Roman numerals in the text:

- I Wierzbicka, R.*, Wu, H.*, Franek, M., Kamal-Eldin, A. & Landberg, R. (2015). Determination of alkylresorcinols and their metabolites in biological samples by gas chromatography–mass spectrometry. *Journal of Chromatography B*, 1000, 120-129.
- II Wu, H.*, Kolehmainen, M., Mykkanen, H., Poutanen, K., Uusitupa, M., Schwab, U., Wolk, A. & Landberg, R. (2015). Alkylresorcinols in adipose tissue biopsies as biomarkers of whole-grain intake: an exploratory study of responsiveness to advised intake over 12 weeks. *European Journal of Clinical Nutrition*, 69, 1244-1248.
- III Wu, H.*, Omar, NA., Håkansson, N., Wolk, A., Michaëlsson, K. & Landberg, R. Evaluation of alkylresorcinols in adipose tissue biopsies as long-term biomarkers of whole grain wheat and rye intake in free-living Swedish men and women. (*Submitted*)
- IV Wu, H.*, Omar, NA., Håkansson, N., Wolk, A., Michaëlsson, K. & Landberg, R. Long-term whole-grain rye but not wheat intake reflected by alkylresorcinols in adipose tissue, is associated with lower LDL-cholesterol in Swedish women. (*Manuscript*)
- V Wu, H.*, Kyrø, C., Tjønneland, A., Boll, K., Olsen, A. & Landberg, R. Association between adipose tissue alkylresorcinol concentrations and breast cancer risk: a case-subcohort study. (*Manuscript*)

Papers I-II are reproduced with the permission of the publishers.

*Corresponding author

8

Associated papers not included in this doctoral thesis:

- VI Biltoft-Jensen, A., Damsgaard, C. T., Andersen, E. W., Ygil, K. H., Andersen, R., Ege, M., Christensen, T., Thorsen, A.-V., Tetens, I., Wu, H. & Landberg, R. (2016). Validation of reported whole-grain intake from a web-based dietary record against plasma alkylresorcinol concentrations in 8-to 11-year-olds participating in a randomized controlled trial. *The Journal* of Nutrition, 146, 377-383.
- VII Shi, L., Brunius, C., Lindelof, M., Shameh, S. A., Wu, H., Lee, I. & Landberg, R. & Moazzami, A. A. (2017). Targeted metabolomics reveals differences in the extended postprandial plasma metabolome of healthy subjects after intake of whole-grain rye porridges versus refined wheat bread. *Molecular Nutrition & Food Research*, 61.

The contribution of Huaxing Wu to Papers I-V was as follows:

- I: Participated in planning the experiments, performed the laboratory and statistical analyses of alkylresorcinol concentrations in plasma and adipose tissue, and had shared main responsibility for writing and revising the manuscript with Roksana Wierzbicka (shared first authorship).
- II: Performed the statistical analyses and had main responsibility for writing and revising the manuscript.
- III: Participated in planning experiments, performed the laboratory- and statistical analyses, and had main responsibility for writing and revising the manuscript.
- IV: Planned the study in collaboration with supervisors, performed the laboratory and statistical analyses, and had main responsibility for writing and revising the manuscript.
- V: Planned the study in collaboration with supervisors, performed the laboratory and statistical analyses, and had main responsibility for writing and revising the manuscript.

Abbreviations

AACC	American Association of Cereal Chemists
ANOVA	Analysis of variance
AR	Alkylresorcinol(s)
AX	Arabinoxylan
CI	Confidence interval
COSM	Cohort of Swedish Men
CVD	Cardiovascular disease
EI	Electron impact ionization
ER	Estrogen receptor
ER-	Estrogen receptor negative
ER+	Estrogen receptor positive
FFQ	Food frequency questionnaire
GC	Gas chromatography
GC	Gas chromatography- mass spectrometry
GLM	Generalized linear model
HDL-C	High-density lipoprotein-cholesterol
HR	Hazard ratios
HRT	Hormone replacement therapy
ICC	Intra-class correlation
LDL-C	Low-density lipoprotein-cholesterol
LOD	Limit of detection
LOQ	Limit of quantification
MUFA	Monounsaturated fatty acids
NCI	Negative chemical ionization
PUFA	Polyunsaturated fatty acids
QSM	Quick silylation mixture
RDG	Refined diet group
SFA	Saturated fatty acids
SIM	Selected ion monitoring

SMC	Swedish Mammography Cohort
SPE	Solid phase extraction
TCHOL	Total cholesterol level
TFAA	Trifluoroacetic anhydride
TG	Triglyceride
TIC	Total ion chromatogram
TWG	Total whole grain intake from FFQ
WGDG	Whole grain diet group
WGR	Whole grain rye intake from FFQ
WGR%	Relative whole grain rye intake from FFQ
WGR&W	Whole grain rye and wheat intake from FFQ
WGW	Whole grain wheat intake from FFQ
WHO	Word Health Organization

1 Background

Non-communicable diseases are major threats to sustainable development globally and are estimated to have account for around 60% of all deaths in 2002 (WHO, 2005), 63% in 2008 (WHO, 2013), and 70% in 2015 (WHO, 2017), while the number is projected to increase to 73% by 2020 (WHO, 2005). Cardiovascular disease (CVD) (17.7 million deaths) and cancer (9.0 million deaths) are the two leading causes of death world-wide (WHO, 2017).

CVD is strongly affected by lifestyle (Lichtenstein *et al.*, 2006). A number of behavioral risk factors, including alcohol and tobacco use, physical inactivity, an unhealthy diet with excess salt, fat, and energy, and metabolic risk factors, such as elevated blood pressure, blood sugar, blood lipids, and body weight, play major roles in development of CVD (Mendis *et al.*, 2011). Despite high mortality rates, CVD mortality has been significantly reduced in high-income countries (Western Europe, North America, Australia, New Zealand, Japan, and the Republic of Korea), due to promotion of a healthy lifestyle and good healthcare. An increase in mortality is mainly seen in middle- and low-income countries, where it is related to an unhealthy lifestyle and rising life expectancy (WHO, 2014).

Cancer is also highly affected by lifestyle factors, including diet (Willett, 2002, Willett *et al.*, 2006). Breast cancer is the most common cancer among women (25% of all cancers in female) with 1.7 million new cases and 0.5 million deaths in 2012 (Stewart and Wild, 2014). Breast cancer risk factors include age (higher at younger ages), age at menarche and menopause (increased risk for earlier menarche and/or later menopause), age at first pregnancy (risk of breast cancer for women have their first child at age: before 20 < after 30 < after 35), family history (including BRCA1, BRCA2, and other genes), previous benign breast disease (severe atypical epithelial hyperplasia), exposed to radiation (mainly during the World War II), use of oral contraceptives, hormone replacement therapy (HRT), use of alcohol (McPherson *et al.*, 2000), and infection with human mammary tumor virus

(Holland and Pogo, 2004, Liu *et al.*, 2001, Pogo *et al.*, 2010). Based on expression of estrogen receptor, breast cancer can be divided into estrogen-receptor-positive (ER+) and estrogen-receptor-negative (ER-) subsets, where the former responds better to endocrine therapy and lifestyle change (Rugo *et al.*, 2016).

1.1 Whole grains and health

Much attention has been devoted to the role of nutrients in prevention of noncommunicable disease and reducing mortality in the past (Garland and Garland, 1980, Trowell, 1972). More recently, attention has turned to the role of foods and food patterns to a greater extent (Hu, 2002).

Cereals are important staple foods and are the main source of energy intake in the US and Europe (O'Neil *et al.*, 2012, Ocke *et al.*, 2009). During the past 100 years, cereals have generally been consumed as refined grains, which mainly consist of starchy endosperm. Whole grain, on the other hand, contains all parts of the grain, *i.e.*, the starchy endosperm, bran, and germ, and is a rich source of nutrients (Table 1), including vitamins (Melanson *et al.*, 2006), dietary fibers (Turner and Lupton, 2011), unsaturated fatty acids (Slavin, 2003), and phytochemicals (Liu, 2007), and minerals (Melanson *et al.*, 2006). Accumulating data, mainly from observational studies, suggests beneficial health effects of whole grain foods, and increased intake is therefore recommended by national dietary guidelines in many countries (Slavin *et al.*, 2016). For example, in the latest Nordic Nutrition Recommendations 2012, refined cereals are recommended to be replaced with whole grain cereals to reduce disease risk and sustain health (Becker *et al.*, 2013).

A common definition of whole grain that has been used in many countries, including in the Nordic Nutrition Recommendations, is that provided by the American Association of Cereal Chemists (AACC) from 1999:

"Whole grains shall consist of the intact, ground, cracked or flaked caryopsis, whose principal anatomical components-the starchy endosperm, germ, and bran-are present in the same relative proportions as they exist in the intact caryopsis."

The AACC definition include caryopses from a broad range of grains classified into three groups: (1) Cereals: wheat, triticale, rye, corn, barley, oats, millet, sorghum, and rice; (2) pseudocereals, including amaranth, buckwheat and quinoa; and (3) wild rice.

Nutrient	Unit	Refined wheat	Wheat	Rye	Oat	Buckwheat	Corn	Barley	Brown rice	Millet
Energy	kcal	361	340	325	404	335	361	345	363	382
Protein	g	12.0	13.2	15.9	14.7	12.6	6.9	10.5	7.2	10.8
Total lipids	g	1.7	2.5	2.2	9.1	3.1	3.9	1.6	2.8	4.3
SFA ²	g	0.2	0.4	0.3	1.6	0.7	0.5	0.3	0.6	0.5
MUFA ²	g	0.1	0.3	0.3	2.9	0.9	1.0	0.2	1.0	0.9
PUFA ²	g	0.7	1.2	1.0	3.3	0.9	1.8	0.8	1.0	2.6
Carbohydrate	g	72.5	72.0	68.6	65.7	70.6	76.9	74.5	76.5	75.1
Dietary fiber	g	2.4	10.7	23.8	6.5	10.0	7.3	10.1	4.6	3.5
Sugars	g	0.3	0.4	2.3	0.8	2.6	0.6	0.8	0.7	1.7
Calcium	mg	15	34	37	55	41	7	32	11	14
Iron	mg	0.9	3.6	5.0	4.0	4.1	2.4	2.7	2.0	3.9
Magnesium	mg	25	137	160	144	251	93	96	112	119
Phosphorus	mg	97	357	499	452	337	272	296	337	285
Potassium	mg	100	363	717	371	577	315	309	289	224
Sodium	mg	2	2	2	19	11	5	4	8	4
Zinc	mg	0.9	2.6	5.0	3.2	3.1	1.7	2.0	2.5	2.6
Thiamin	mg	0.08	0.50	0.32	0.69	0.42	0.25	0.37	0.44	0.41
Riboflavin	mg	0.06	0.17	0.25	0.13	0.19	0.08	0.11	0.08	0.07
Niacin	mg	1.0	5.0	4.3	1.5	6.2	1.9	6.3	6.3	6.0
Vitamin B-6	mg	0.04	0.41	0.44	0.13	0.58	0.37	0.40	0.74	0.37
Folate	μg	33	44	33	32	54	25	8	16	42
Vitamin E	mg	0.4	0.7	2.7	0.7	0.3	0.4	0.6	0.6	0.1
Vitamin K	μg	0.3	1.9	5.9	3.2	7	0.3	2.2		0.8

Table 1. Nutrient composition (per 100 g) of refined wheat and common whole grains cereals¹

¹ Data from the National nutrient database for standard reference Release 28 (USDA, 2017). ² SFA, saturated fatty acids; MUFA, monounsaturated fatty acid; PUFA, polyunsaturated fatty acid

However, there is currently no widely accepted definition of a whole grain product. The HEALTHGRAIN Forum recently proposed a definition of a whole grain product as: "A whole-grain food is one for which the product is made with \geq 30% whole-grain ingredients on a dry-weight basis and more whole-grain ingredients than refined-grain ingredients" (Ross et al., 2017b). From a scientific point of view, the amount of whole grain consumed per day may be of greatest relevance in relation to health outcomes (Aune et al., 2016). It is therefore crucial that whole grain consumption can be estimated accurately.

The evidence of beneficial health effects of whole grains used to justify the dietary guidelines is primarily based on results from observational studies. Observational studies have consistently shown that high whole grain intake is inversely associated with risk of CVD (Aune *et al.*, 2016, Jacobs and Gallaher, 2004, Mellen *et al.*, 2008, Wu *et al.*, 2015), type 2 diabetes (Cho *et al.*, 2013, Meyer *et al.*, 2000, Salmerón *et al.*, 1997, Ye *et al.*, 2012), and colorectal cancer (Aune *et al.*, 2016, Chatenoud *et al.*, 1998, Jacobs *et al.*, 1998). There is yet a number of outcomes where a protective role of whole grains has been suggested and investigated based on plausible hypotheses, but where results remain inconclusive. Breast cancer is one such outcome.

1.1.1 Whole grains and cardiovascular disease

A recent meta-analysis suggested that three daily servings of whole grains was associated with a 19, 12 and 22% lower risk of developing coronary heart disease, stroke and total CVD, respectively (Aune *et al.*, 2016). Despite large differences in the types of grains consumed in different parts of the world (Table 2), studies included in the meta-analysis (Aune *et al.*, 2016) consistently show protective associations for a wide range of types and amount of grains consumed (Table 3).

Country	Whole grain	Reference
some studies.		
Table 2. The most com	monly consumed whole grains from di	fferent parts of the world reported in

Country	Whole grain	Reference
Sweden	Wheat (14-19%), rye (53-56%), and oats (15-16%)	(Kyrø et al., 2012)
Norway	Wheat (72%), rye (20%), and oats (6%)	(Kyrø et al., 2012)
Denmark	Wheat (8-10%), rye (71-73%), and oats (15-19%)	(Kyrø et al., 2012)
US	Wheat, corn, oats, barley and rice	(Jonnalagadda et al., 2011)
France	Wheat, oats and buckwheat	(Bellisle et al., 2014)
China	Corn and sorghum	(Wang et al., 2016)

Region	n	Quantity of intake	Outcomes	Reference	
US 75 521 wor		1.77 serving/d vs. less than 0.26 serving/d of whole grain	33% lower in Coronary heart disease incidence	(Liu <i>et al.</i> , 1999)	
US	75 521 women	1.77 serving/d vs. less than 0.26 serving/d	30-40% lower ischemic stroke incidence	(Liu <i>et al.</i> , 2000)	
US	75 521 women and 43 744 men	Highest quintile with median 33.0 g/d for women and 47.8 g/d for men vs. lowest quintile with median 4.2 g/d for women and 5.9 g/d for men	15% lower CVD mortality	(Wu <i>et al.</i> , 2015)	
US	566 399 men and women	median 3/1 0 g/d vs. lowest		(Huang <i>et al.</i> 2015)	
US	Higher intake quintile with median 2.9 serving/d vs. low quintile with median 0.31 serving/d		t 52% lower CVD (Sahyo mortality al., 20		
US			28% lower CAD incidence	(Steffen <i>et al</i> 2003)	
US	Quintiles of whole grain divid by DASH Score: higher intake 34 827 women serving/d vs. lowest quintile with mean 0.78 serving/d		Not significant	(Fitzgerald e al., 2012)	
Norway, Sweden and Denmark	120 010 men and women	Per doubling in intake	20% (women) or 10% (men) lower CHD mortality	(Johnsen <i>et al.</i> , 2015)	
Sweden	32 561 women	Per 90g/day increase	22% lower CVD mortality	(Rautiainen e al., 2012)	
Finland 3 932 men and for won women g/d for g/d for		Highest quintile 195-963 g/d for women and 280-1321 g/d for men vs. lowest quintile 0-89 g/d for women and 0-139 g/d for men	Not significant	(Mizrahi <i>et</i> <i>al.</i> , 2009)	
Spain	7 447 men and women	Higher intake quintile with median 84 g/d vs. lowest quintile with mean 0 g/d	Not significant	(Buil- Cosiales <i>et al.</i> , 2014)	
China	1 104 men and 1 341 women	Per once/d	Not significant	(Wang <i>et al.</i> , 2016)	

Table 3: Whole grain intake and risk of cardiovascular disease in different regions of the world

Potential mediators of beneficial effects of whole grains on cardiovascular disease

The observed protective role of whole grains on CVD might be mediated through effects on body weight, blood pressure, glycemic control, blood lipids and inflammation which are all recognized as cardiometabolic risk factors (Behall *et al.*, 2006, Dudina *et al.*, 2011, Esmaillzadeh *et al.*, 2004, Jensen *et al.*, 2006, McKeown *et al.*, 2002, Montonen *et al.*, 2013, Qi *et al.*, 2006, Tighe *et al.*, 2010). One of the most established mechanism of protective effects of whole grains on CVD is through total cholesterol (TCHOL) and LDL-C reduction caused by viscous dietary fiber and phytosterols (Hunninghake *et al.*, 1994, Ripsin *et al.*, 1992). The cholesterol lowering effect has been shown for beta-glucans from oats and barley and there are approved health claims in Europe (Agostoni *et al.*, 2011). Whole grain foods are good source of phytosterols (Ostlund and Lin, 2006) and intakes of 2.3 ± 0.5 g/d have been shown to lower TCHOL and LDL-C by 7-11% and 10-15%, respectively (Moruisi *et al.*, 2006).

Whole grain foods with well-preserved structure and a high content of viscous fiber could also delay the absorption of macronutrients, leading to better glycemic control (Cara *et al.*, 1992, Hallfrisch *et al.*, 1995). Moreover, whole grain intake could reduce total energy intake, as well as increase short-chain fatty acid production from gut microbiota (Clark and Slavin, 2013, Cooper *et al.*, 2015). However, the joint or separate role of whole grain wheat and rye for most of the mechanisms above remains yet unclear due to few studies (Hollaender *et al.*, 2015, Nilsson *et al.*, 2008, Rosén *et al.*, 2011, Slavin *et al.*, 1999, Ye *et al.*, 2012).

1.1.2 Whole grains and breast cancer

Although whole grain intake has been hypothesized to have a protective role for development of breast cancer (Jacobs *et al.*, 1995), the overall association between intake of whole grain or cereal fiber and risk of breast cancer is inconsistent and may be affected by the use of hormone replacement therapy and menopausal status (Table 4).

Suggested mechanisms for impact of whole grain intake on breast cancer

Whole grain-derived dietary fiber and lignans may play roles in preventing the development of breast cancer (Adlercreutz, 2010, Jacobs *et al.*, 1995, Slavin, 2000). Dietary fiber can interfere with estrogen metabolism and interrupt reabsorption of estrogens and their precursors in the intestine (Arts *et al.*, 1991a, Arts *et al.*, 1992, Braaten *et al.*, 1994), while plant lignans can be metabolized by the mammalian microflora to enterolactone and enterodiol, which have

Region	n	Quantity of intake	Outcomes	Reference (Egeberg <i>et</i> <i>al.</i> , 2009)	
Denmark	25 278	Whole grain product intake: highest quintile (more than 163 g/d) vs lowest quintile (less than 72 g/d)	Not significant		
Greece	Greece 500 Whole grain int times/week vs I		51% lower breast incidence	(Mourouti <i>et al.</i> , 2016)	
US 90 534		Whole grain intake: highest quintile (44.8±16.8 g/d) vs lowest quintile (2.8±2.0 g/d)	26% lower premenopausal breast cancer incidence	(Farvid <i>et al.</i> , 2016)	
US	29 119	Whole grain intake: highest quintile (19-108.5 g/d) vs lowest quintile (0- 3.5 g/d)	Not significant	(Nicodemus et al., 2001)	
Denmark, France, Germany, Greece, Italy, Norway, Spain, Sweden, the Netherlands, and UK	334 849	Cereal fiber intake: highest quintile (more than 10.9 g/d) vs lowest quintile (less than 4.7 g/d)	Not significant	(Ferrari <i>et al.</i> , 2013)	
UK 35 792		Cereal fiber intake: highest quintile (more than 13 g/d) vs lowest quintile (less than 4g/d)	Not significant	(Cade <i>et al.</i> , 2007)	
France	4 684	Cereal fiber intake: highest quintile (more than 7.7 g/d) vs lowest quintile (less than 4.4 g/d)	Not significant	(Deschasaux et al., 2013)	
Canada	89 835	Cereal fiber intake: highest quintile (more than 5.6 g/d) vs lowest quintile (less than 2.6 g/d)	Not significant	(Terry <i>et al.</i> , 2002)	
US	88 678	Cereal fiber intake: highest quintile (median 8.4 g/d) vs lowest quintile (median 2.4 g/d)	Not significant	(Holmes <i>et al.</i> , 2004)	
US 116 671 (me		Cereal fiber intake: highest quintile (median 8.8 g/d) vs lowest quintile (median 4.2 g/d)	Not significant	(Cho <i>et al</i> ., 2003)	
US	Cereal fiber intake: highest S 185 598 (median 8.9 g/d) vs lowest (median 2.5 g/d)		Not significant	(Park <i>et al.</i> , 2009)	
Sweden	51 823	Cereal fiber intake: highest quintile (median 21.5 g/d) vs lowest quintile (median 10.4 g/d)	50% lower incidence among former use of postmenopausal hormone	(Suzuki <i>et al.</i> , 2008)	

Table 4. Whole grain and cereal fiber intake and risk of breast cancer in different studies.

phytoestrogenic effects and can affect estrogen binding and signaling (Arts *et al.*, 1991a, Arts *et al.*, 1992, Arts *et al.*, 1991b, Damdimopoulou, 2008, Granata *et al.*, 2009, Illman *et al.*, 1993, Warner and Gustafsson 2014).

1.1.3 The potential role of individual whole grains on health

Most of the epidemiological studies on whole grain and health, have typically investigated the role of total whole grain intake, whereas the specific role of different whole grains have been less investigated (Kyrø *et al.*, 2013, Kyrø *et al.*, 2014b). Grains differ considerably in their content and composition of nutrients and bioactive compounds (Table 1) and the type of grains consumed varies worldwide (van der Kamp *et al.*, 2014) (Table 2). Among the different whole grains, wheat and rye are most commonly consumed in the Nordic countries (Engeset *et al.*, 2015), but their separate role, particularly the role of rye, remains yet unclear due to few studies (Hollaender *et al.*, 2015, Nilsson *et al.*, 2008, Rosén *et al.*, 2011, Slavin *et al.*, 1999, Ye *et al.*, 2012).

Compared with whole grain wheat, whole grain rye contains higher amounts of total and viscosity forming dietary fiber (Andersson *et al.*, 2013, Hansen *et al.*, 2003, Saastamoinen *et al.*, 1989) and phytosterols (1098-1420 μ g/g in rye vs. 670-959 μ g/g in wheat). Whole grain rye may therefore play a more important role for cholesterol lowering effects than whole grain wheat. Moreover, whole grain rye, but not other cereals to the same extent, is a rich source of lignans that are converted to enterolactone and enterodiol that have estrogenic and antiestrogenic effects (Andersson *et al.*, 2013, Nurmi *et al.*, 2008). Based on this, rye has been hypothesized to reduce risk of breast cancer (Adlercreutz, 2010).

1.2 Estimation of whole grain intake

In observational studies, whole grain intake is typically estimated by selfreporting methods such as food frequency questionnaires (FFQ) and dietary recalls, whereas food records are typically used in dietary intervention studies (Thompson and Subar, 2008). These methods are prone to relatively large measurement errors, particularly FFQs, which are typically used to estimate long-term whole grain intake (Kipnis *et al.*, 2002, Kristal *et al.*, 2005). The measurement errors are both random and systematic, and result from misreporting, poor information from databases on whole grain products, variations in the whole grain content in different whole grain products, and intake variation over time (Willett, 2012). In questionnaires, typically only a few questions can be used to capture whole grain intake, and the questions may cover foods that are typically based on several grains. Moreover, it is difficult to estimate whole grain intake from different grains separately by the dietary assessment methods, which might be one major reason why so few observational studies have been conducted on the separate role of different whole grains, while dietary intervention studies to date have generally used whole grains foods based on mixed grains (Brownlee *et al.*, 2010, Kristensen *et al.*, 2012, Tighe *et al.*, 2010).

To overcome some of these obstacles and facilitate investigation of the role of different whole grain types in health, dietary biomarkers that provide objective measurement of specific whole grain intakes may be used (Landberg *et al.*, 2014). Alkylresorcinols in plasma and their metabolites in plasma and urine have been suggested, evaluated, and applied as concentration biomarkers of whole grain wheat and rye intake (Ross, 2012).

1.3 Alkylresorcinols in cereals

Whole grain wheat, rye, barley (Kulawinek et al., 2008, Ross et al., 2003c), and quinoa (Ross et al., 2017a) contain 5n-alkylresorcnols, which are a group of amphiphilic phenolic lipids. In whole grains, alkylresorcinols (AR) content is highest in rye (720-761 µg/g) (Nyström et al., 2008, Ross et al., 2003c) and common wheat (410-761 µg/g) (Andersson et al., 2008a, Ross et al., 2003c), and significantly lower in barley (30-103 µg/g) (Andersson et al., 2008b, Ross et al., 2003c) and guinoa (32-93 µg/g) (Ross et al., 2017a). The main AR homologs present in wheat and rye consist of alkyl chains with odd number carbon atoms (C15:0, C17:0, C19:0, C21:0, C23:0 and C25:0) (Figure 1) (Kulawinek et al., 2008, Ross et al., 2003c) and are located in the outer part of the kernel (outer cuticula of the testa) (Landberg et al., 2008b). Recently, quinoa has been found to contain AR with even number carbon atoms chain or branched alkyl tails (Ross et al., 2017a). Unsaturated or keto/hydroxyl group substituted alkyl tails are also present in minor amounts in wheat and rye (Knödler et al., 2010, Kozubek and Tyman, 1995, Kozubek and Tyman, 1999, Seitz, 1992, Wieringa, 1967).

During milling, AR are mainly found in the bran fraction, leaving very low amounts in the starchy endosperm and germ (Kulawinek *et al.*, 2008, Landberg *et al.*, 2008b, Ross *et al.*, 2003c). For this reason, bran and whole grain wheat and rye products are the main sources of AR in the Nordic population, while refined wheat only provides a minor contribution. The AR content in different whole grain kernels is influenced by the plant species, thousand-grain weight (usually a negative correlation), breeding, growth environment, and extraction ratio in milling (Andersson *et al.*, 2008b, Ross *et al.*, 2003c, Shewry *et al.*, 2010). AR are stable and can resist common food processing method, as shown by good correlations between the whole grain content in different food product

ingredients and final products (Chen *et al.*, 2004, Landberg *et al.*, 2006a, Menzel *et al.*, 2012, Ross *et al.*, 2003c).

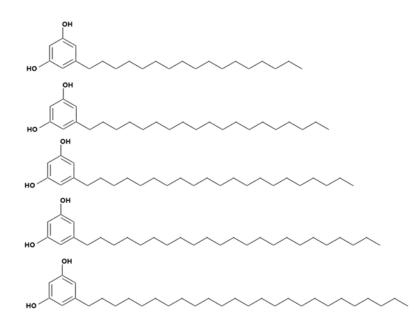


Figure 1. Most common whole grain wheat and rye derived alkylresorcinols with odd number carbon atoms alkyl chains from C17:0 to C25:0. Modified from (Landberg *et al.*, 2014).

The relative homolog composition of AR varies between grains, but remarkably little within grain species (Andersson *et al.*, 2008a, Ross *et al.*, 2017a, Shewry *et al.*, 2010). AR with both even and odd number carbon atoms alkyl chain are present in quinoa (Ross *et al.*, 2017a), while the alkyl chains of AR found in rye and wheat only consist of odd number carbon atoms (Andersson *et al.*, 2008a, Shewry *et al.*, 2010). The AR C17:0/C21:0 ratio has been shown to differ between grains, with a ratio of 0.1 in whole grain wheat, 1.0 in whole grain rye, and 0.01 in durum wheat (Chen *et al.*, 2004, Menzel *et al.*, 2012, Ross *et al.*, 2003c).

1.4 Absorption, distribution, and elimination of alkylresorcinols

1.4.1 Absorption

The absorption of AR was first studied in rats and about 50-65% of AR was found to be absorbed (Tłuscik *et al.*, 1990). Ross and co-workers showed in an ileostomy operated pig model that AR are absorbed in the upper part of the gastrointestinal tract, with about 60-80% of the ingested dose absorbed (Ross *et al.*, 2003b) and that about 60% was absorbed in 10 ileostomy operated subjects (Ross *et al.*, 2003a).

In common with other lipophilic compounds, AR are not soluble in blood and therefore cannot be easily injected and therefore the absolute bioavailability has not been determined (Landberg *et al.*, 2006b). However, higher relative bioavailability for longer AR homologs was suggested based on differences in dose-adjusted areas under the plasma concentration-time profiles for different homologs (Landberg *et al.*, 2006b).

1.4.2 Distribution

After absorption in the small intestine, AR are transported to the systemic circulation either through the lymphatic pathway or portal vein (Linko-Parvinen *et al.*, 2007, Marklund *et al.*, 2014b). There is reported no differences in portal vein blood and arterial blood AR concentrations, suggesting that lymphatic absorption is the main route (Landberg *et al.*, 2006b). Studies in pigs have confirmed the presence of AR in lymph (Marklund *et al.*, 2014b). AR can be found in different blood fractions, mainly erythrocyte membranes and isolated lipoprotein fractions from plasma (very-low-density lipoprotein and high-density lipoprotein). AR concentrations in erythrocyte membranes and lipoprotein are highly correlated, and higher proportions of longer AR homologs are incorporated into erythrocyte membranes (Linko-Parvinen *et al.*, 2007, Linko and Adlercreutz, 2005).

AR are also distributed in adipose tissue, as first indicated by radio activity measured in adipose tissue of rats fed a ¹⁴C-labeled C21:0 (Ross *et al.*, 2004c) and later in a study where AR were measured in human adipose tissue biopsies (Jansson *et al.*, 2010). However, the distribution of AR between blood and adipose tissue has not been studied in detail.

1.4.3 Elimination

Radioactive compounds detected in urine from rats fed ¹⁴C-labeled AR C21:0 (Ross *et al.*, 2003b) have been identified as two main AR metabolites: 3,5-dihydroxybenzoic acid and 3-(3,5-dihydroxyphenyl)-1-propanoic acid (Ross *et al.*, 2004a, Ross *et al.*, 2004b, Ross *et al.*, 2004d). A rat feeding experiment has also shown that co-ingestion of AR elevates the γ -tocopherol level in liver and lungs

(Ross *et al.*, 2004c), suggesting competition for metabolic enzymes, and thus, that AR might have similar metabolism to tocopherol (Birringer *et al.*, 2001). Thus, it has been hypothesized that the alkyl chain in the AR molecule first undergoes ω -oxidation, followed by β -oxidation to form 3,5-dihydroxybenzoic acid and 3-(3,5-dihydroxyphenyl)-1-propanoic acid, which partly undergo phase II metabolism to form glucuronide and sulfate conjugates (Koskela *et al.*, 2007). Several recently reported new metabolites of AR, including 2-(3,5-dihydroxybenzamido) acetic acid and 5-(3,5-dihydroxyphenyl) pentanoic acid and their glucuronide and sulfate conjugates, further support this hypothesis (Zhu *et al.*, 2013). In addition, 3,5-dihydroxycinnamic acid has also been found to be a metabolite of AR from rye foods, but it might not come from AR through the route mentioned above (Bondia-Pons *et al.*, 2013). AR metabolites are mainly excreted in urine (Marklund *et al.*, 2013, Ross *et al.*, 2004a, Ross *et al.*, 2004b, Ross *et al.*, 2004d), but some have also been found in bile from pigs and ileostomal effluent from humans (Marklund *et al.*, 2014b).

The apparent elimination half-life of AR in plasma is estimated to be 4-5 h (Landberg *et al.*, 2006b, Landberg *et al.*, 2009a, Marklund *et al.*, 2014b) whereas the half-life of the two main AR metabolites (3,5-dihydroxybenzoic acid and 3-(3,5-dihydroxyphenyl)-1-propanoic acid) in plasma was somewhat longer (10.1-16.3 h) (Söderholm *et al.*, 2009) and in urine (9.9-13.5 h) (Söderholm *et al.*, 2011). Thus, AR in plasma and their metabolites in plasma and urine may only reflect short-term whole grain intake, particularly in populations with low and irregular intake. More long-term biomarkers are therefore highly warranted.

1.5 Alkylresorcinols and their metabolites as dietary biomarkers

1.5.1 Dietary biomarkers

Biomarkers can be defined in several ways. The National Institutes of Health defines a biomarker as "*a characteristic that is objectively measured and evaluated as an indicator of normal biological processes, pathogenic processes, or pharmacologic responses to a therapeutic intervention.*" (Strimbu and Tavel, 2010). Biomarkers can be classified into three categories: exposure biomarkers, susceptibility biomarkers and effect biomarkers (Council, 1987). Exposure biomarkers should objectively reflect the xenobiotic material presented to an organism. Such a xenobiotic material can be a dietary component related to a specific food item. In nutritional studies, several biomarkers have been evaluated as indicators of food exposure and/or nutritional status (Bowman *et al.*, 2011, Eisert *et al.*, 2005, Lampe, 2003, Prentice *et al.*, 2002, Yin *et al.*, 2015). These biomarkers are referred to as dietary biomarkers, and can either represent the actual concentration or content of the nutrient or bioactive compound of interest, its metabolites, or its related metabolites in various biospecimen (Rappaport *et al.*, 2014).

Biomarker classification

Dietary biomarkers can be classified as *recovery biomarkers, concentration biomarkers, replacement biomarkers,* and *predictive biomarkers* (Corella and Ordovas, 2015, Van Dam and Hunter, 2013).

Recovery biomarkers aim to provide unbiased estimates of the intake over a given period of time based on the concept of the balance of intake and excretion (recovery usually>80%) without being significantly influenced by differences in absorption, distribution, metabolism, and excretion (Bingham, 2002). Unfortunately, there are only a few biomarkers that qualify for this group, including doubly labeled water for average energy expenditure, and 24-h urinary nitrogen, sodium, and potassium for intake of protein, sodium, and potassium, respectively (Freedman *et al.*, 2014, Kawasaki *et al.*, 1993, Schoeller and van Santen, 1982, Schoeller *et al.*, 1986).

Concentration biomarkers on another hand, reflect the concentration of target compound at a specific time point. Concentration biomarkers are affected not only by the dietary intake, but also by non-dietary determinants causing variations in absorption, distribution, metabolism, and excretion of the biomarker (Van Dam and Hunter, 2013). For example, vitamin C concentration

in serum has been used as a biomarker of vegetable and fruit intake (Drewnowski *et al.*, 1997). However, the concentration of vitamin C is also affected by the smoking status of participant (Schectman *et al.*, 1989).

Some concentration biomarkers for compounds with a poor or even no intake database have been classified as *replacement biomarkers*. The best example of replacement biomarkers are phytoestrogen concentrations in serum and urine as dietary biomarker of phytoestrogen intake (Grace *et al.*, 2004).

Predictive biomarkers, share commonalities with recovery biomarkers but are recovered to a far lower extent (Tasevska *et al.*, 2005). For example, sucrose and fructose in 24-h urine reflect and predict sugar consumption in subjects with less influence by factors other than intake than for concentration biomarkers but with a low recovery (< 0.1% of ingested dose) (Tasevska *et al.*, 2005).

Biomarker evaluation

Any suggested dietary biomarker must be thoroughly evaluated (Bearer *et al.*, 2004). Validity and reproducibility of a dietary biomarker are two important features in determining biomarker performance. The validity of a dietary biomarker refers to its sensitivity and specificity in response to true dietary intake, *i.e.*, the degree to which the biomarker measure what it is supposed to measure (Hunter *et al.*, 2010, Kaaks, 1997). As there are no method that can measure diet without any measurement error (*i.e.*, the true intake), repeated weighed food records have often been used as a proxy for true intake for biomarker validation (Eysteinsdottir *et al.*, 2012, Kaaks, 1997). While comparing the biomarker with intake from FFQ, weaker correlations are typically observed as a result of relatively larger measurement error inherent in FFQ compared to food records. Correlations between an imperfect measure of dietary intake (due to measurement errors) and the biomarker reflect 'relative' validity (Masson *et al.*, 2007, Ocke *et al.*, 1997).

Since specific food intake varies over time, different numbers of repeated assessments are needed to capture the long-term mean intake of specific foods/nutrients (Fung *et al.*, 2008). The reproducibility describes the correlation between repeated measurements within the same individual, *i.e.*, the degree of fluctuation of the biomarker over time within an individual (Kaaks, 1997). This is often assessed by determination of the intra-class correlation coefficient (ICC) (Bartko, 1966), calculated as:

 $ICC = \sigma_B^2 / (\sigma_B^2 + \sigma_w^2)$

Where σ_B^2 and σ_w^2 are inter- and intra-individual variation, respectively.

The ICC is an estimate of the proportion of total variation that is due to variation between individuals. In other words, a high ICC indicates a small variation within an individual in relation to the variation between individuals, and thus a single measurement of the dietary biomarker is sufficient to reflect long-term food intake, which is often of primary interest in epidemiological studies (Hankinson *et al.*, 1995).

1.5.2 Alkylresorcinols in plasma and their metabolites in plasma or urine as intake biomarkers

AR concentrations in plasma and the concentrations of their main metabolites (3,5-dihydroxybenzoic acid and 3-(3,5-dihydroxyphenyl)-1-propanoic acid) in urine have been evaluated as concentration biomarkers in several intervention and observational studies (Andersson *et al.*, 2011, Cuff *et al.*, 2015, Landberg *et al.*, 2009a, Marklund *et al.*, 2013, McKeown *et al.*, 2016a, McKeown *et al.*, 2016b, Nybacka *et al.*, 2016). The correlations between intake of whole grain or cereal fiber (as a surrogate) and plasma total AR concentrations were strongest (r=0.34-0.58) in studies using instruments with smaller measurement errors, *e.g.*, weighed food records and FFQ specifically designed to capture whole grain intake, and weaker in studies with general FFQs (r=0.12-0.44) (Table 5).

Although the apparent half-life of plasma AR is relatively short, it reflected the whole grain intake and source of whole grain (wheat or rye) in populations with high and regular intake (Andersson *et al.*, 2011, Landberg *et al.*, 2013, Montonen *et al.*, 2010). It has also been used in studies of different endpoints (Biskup *et al.*, 2016, McKeown *et al.*, 2016a, Olsen *et al.*, 2010). Moreover, plasma AR concentration has been used to assess compliance in several whole grain intervention studies (Kristensen *et al.*, 2012, Ross *et al.*, 2011). A recent whole grain intervention study used plasma AR concentration to monitor the compliance of participants and observed that >60% of participants in the whole grain group did not follow the study design (Kristensen *et al.*, 2017). Another study used AR concentrations along with other biomarkers as the basis to remove subjects with poor compliance in a secondary analysis of the outcome of a lifestyle intervention, and found significant improvements in the effects observed (Marklund *et al.*, 2014a).

A main advantage of using intact plasma AR as biomarkers compared to their metabolites is the possibility to reflect total whole grain wheat and rye intake by measuring total AR concentration, but also the possibility to assess the relative intake of whole grain rye and wheat through measuring the AR C17:0/C21:0 ratio (Kristensen *et al.*, 2012, Kyrø *et al.*, 2014a, Linko-Parvinen *et al.*, 2007, Magnusdottir *et al.*, 2014a). The plasma AR C17:0/C21:0 ratio has been shown to be lowest (around 0.1) in the UK with mainly wheat as the source of whole

grain intake (Kyrø *et al.*, 2014a, Mann *et al.*, 2015, Ross *et al.*, 2007), modest (around 0.3) in Sweden and Denmark, where both whole grain wheat and rye are consumed (Kyrø *et al.*, 2013, Kyrø *et al.*, 2014a, Ross *et al.*, 2007), and highest (around 0.6) in Finland, with relatively high consumption of whole grain rye (Kyrø *et al.*, 2014a, Montonen *et al.*, 2003).

Region	n	Intake variable	Method	Correlation	Reference
Sweden	28	Whole grain intake	3-d weighed food records	Spearman's r=0.58	(Landberg et al., 2008a)
Sweden	51	Whole grain intake	3-d weighed food records	Spearman's r=0.38	(Andersson et al., 2011)
Finland	39	Rye bread	4-d Food records	Spearman's r=0.34	(Linko et al., 2005)
Finland	56	Cereal fiber	3-d Food records	Pearson's r=0.41	(Aubertin-Leheudre et al., 2008b)
Switzerland	29	Whole grain intake	3-d weighed food records	Pearson's r=0.57	
	23	Whole grain intake	Cereal- specific FFQ ¹	Pearson's r=0.54	(Ross et al., 2009)
Denmark	360	Rye bread	FFQ	Spearman's r=0.25	(I and have at al. 2011)
		Crisp bread	FFQ	Spearman's r=0.12	(Landberg et al., 2011)
UK	252	Whole grain intake	FFQ	Spearman's r=0.33-0.44	(Ross et al., 2012)
US	407	Whole grain wheat-rich foods	FFQ	Spearman's r=0.31	(Ma et al., 2012)

Table 5. Correlation of total plasma alkylresorcinol (AR) concentration with whole grain/cereal fiber intake from food frequency questionnaires (FFQ) and food records.

¹ Cereal-specific FFQ with 43-item on cereal products.

Beside AR concentrations in plasma, AR metabolites in plasma (Aubertin-Leheudre *et al.*, 2009, Aubertin-Leheudre *et al.*, 2010), spot urine (Wierzbicka *et al.*, 2017), 12-h urine (Guyman *et al.*, 2008), 24-h urine (Landberg *et al.*, 2009a, Marklund *et al.*, 2013) and 72-h urine have also been studied as biomarkers of whole grain intake (Aubertin-Leheudre *et al.*, 2008, Aubertin-Leheudre *et al.*, 2010). AR metabolites in these matrices show a similar correlation to whole grain intake as intact AR in plasma and similar reproducibility (Cuff *et al.*, 2015), but slightly longer half-life (~10h)

(Söderholm *et al.*, 2011). However, AR metabolites cannot reflect the source of whole grain (wheat or rye).

1.5.3 Alkylresorcinols in adipose tissue as long-term biomarkers?

Since long-term dietary exposure is probably most relevant in studies of the role of whole grain in chronic disease prevention, biomarkers for long-term intake of separate whole grains are greatly needed, particularly for studies in populations with low and irregular intake of whole grain.

Lipophilic compounds, such as fatty acids, have a longer half-life in adipose tissue than in blood (Katan et al., 1997, Strawford et al., 2004) and have been used as long-term biomarkers of diet in several studies (Ito *et al.*, 1991, Petrek et al., 1997, Schmidt et al., 2014). Inspired by this concept, total AR concentration in adipose tissue has been measured and shown to be well correlated (r=0.48) with long-term whole grain bread intake from FFQ in a small pilot study (Jansson et al., 2010). This suggested AR in adipose tissue has large potential to be used as long-term biomarker of whole grain wheat and rye intake as well as their relative intakes. Such biomarkers could be used to investigate the potential role of whole grain rye for cholesterol reduction as well as investigating the controversial role of whole grains, particularly rye, in prevention of breast cancer. However, the analytical method for AR in adipose tissue reported in the pilot study (Jansson et al., 2010) does not allow analysis with high precision nor high-throughput. Moreover, studies to evaluate AR in adipose tissue as longterm biomarkers by investigating response to controlled intakes, correlations to estimated intakes by different dietary assessment methods and in different study settings were lacking before the initiation of the research in this thesis.

2 Aims of thesis

The overall aims of this thesis were to evaluate if AR in adipose tissue could be used as long-term biomarkers of whole grain wheat and rye intake and to investigate whether these biomarkers, in parallel with whole grain intakes determined by food frequency questionnaires, are associated with blood lipid profiles and breast cancer incidence in the Nordic populations. The aims were addressed through the following objectives:

- 1) Develop a robust, high-throughput, sensitive and affordable GC-MS method for determination of AR concentrations in a small volume (10-50mg) of adipose tissue biopsy sample (**Paper I**).
- Investigate the response of AR concentrations in adipose tissue during controlled dietary intervention conditions using samples and data from a 12week whole grain intervention study (Paper II).
- 3) Examine potential determinants of AR concentrations in adipose tissue among free-living men and women (**Paper III**).
- Compare the performance of AR concentrations in adipose tissue and in plasma as biomarkers of whole grain wheat and rye intake (Papers II-III).
- 5) Investigate whether long-term intake of whole grain rye and/or wheat are associated with favorable blood lipid profiles, using FFQ-based estimates of whole grain intake, total AR concentrations and AR C17:0/C21:0 ratio in adipose tissue and plasma as exposure measurements (Paper IV).
- 6) Investigate whether AR in adipose tissue, as biomarkers of whole grain rye and/or wheat, are associated with risk of developing breast cancer in a casesubcohort study in Danish women (Paper V).
- 30

3 Materials and methods

3.1 Reference compounds

Analyzed alkylresorcinols (C17:0, C19:0, C21:0, C23:0 and C25:0) and AR used as internal standards (C20:0, C22:0, C24:0, C26:0) were of >95% purity and were provided by Reseachem Lifescience (Burgdorf, Switzerland). Similar weight of analyzed AR homologs were solubilized in methanol and diluted with methanol to nine different concentrations that reflected the range of AR likely to be found in plasma and in adipose tissue biopsy samples (Table 6). Alkylresorcinol internal standards (C20:0, C22:0, C24:0, C26:0) were solubilized in methanol (300 μ g/L for each internal standard AR homologue) and used for preparation of calibration curves and in samples.

3.2 Instrumentation

AR in samples were quantified using two gas chromatography-single quadrupole mass spectrometry (GC-MS) instruments (Finnigan Trace GC/Finnigan Trace DSQ II, Thermo Fisher Scientific, Waltham, MA, USA). A stainless steel liner was installed in the spilt/splitless inlet on one of the GC-MS, while a straight glass liner was installed in the other GC-MS. ZB-5MS columns $(15m\times0.25mm\times0.25\mu m, Zebron)$ were installed on both instruments. Helium (1.0mL/min) was used as carrier gas.

3.3 Alkylresorcinols analysis in adipose tissue and plasma

In the study described in **Paper I**, a method for quantification of AR in adipose tissue biopsies was developed and evaluated based on a method for AR measurement in plasma (Landberg *et al.*, 2009b). The method comprises four main steps: (1) Sample extraction; (2) Solid phase extraction (SPE) clean-up; (3) Derivatization, and (4) GC-MS analysis.

Standard mixture	C17:0		C19:0		C2 1	C21:0		C23:0		C25:0	
	nmol/L ¹	pmol/g ²									
1	3.5	14.0	2.5	10.0	2.8	11.2	2.3	9.2	2.2	8.8	
2	7.0	28.0	5.0	20.0	5.5	22.0	4.5	18.0	4.4	17.6	
3	20.9	83.6	15.0	60.0	16.6	66.4	13.6	54.4	13.2	52.8	
4	34.8	139.2	25.0	100.0	27.7	110.8	22.6	90.4	22	88.0	
5	69.5	278.0	50.0	200.0	55.4	221.6	45.3	181.2	43.9	175.6	
6	104.3	417.2	75.0	300.0	83.2	332.8	67.9	271.6	65.9	263.6	
7	208.6	834.4	150.0	600.0	166.3	665.2	135.8	543.2	131.7	526.8	
8	347.7	1390.8	250.0	1000.0	277.2	1108.8	226.3	905.2	219.6	878.4	
9	417.2	1668.8	300.0	1200.0	332.7	1330.8	271.5	1086.0	263.5	1054.0	

Table 6. Standard solutions for calibration (n=9) and their corresponding target alkylresorcinol (AR) concentration in plasma or content in adipose tissue.

¹ Corresponding AR concentration in plasma if the standard mixture would have been spiked to 200 μL blank plasma. ² Corresponding AR concentration in adipose tissue sample if the standard mixture would have been spiked to 50 mg blank adipose tissue sample.

3.3.1 Sample extraction

Plasma sample extraction

Plasma (200 μ L) was vortexed with internal standard (18.0 ng of AR in 15 μ L methanol, which contained equal weight of AR C20:0, AR C22:0, AR C24:0, AR C26:0), and extracted with diethyl ether (3 mL), for a total of three times. The organic extract was combined and dried at 35 °C under a gentle stream of nitrogen in a glass test tube. Extracted AR in the dried glass tube were reconstituted in methanol (1 mL), ready for SPE clean-up (Landberg *et al.*, 2009b).

Adipose tissue extraction

Adipose tissue (10-50 mg) was homogenized using a bead homogenizer with internal standard solution (18.0 ng of AR in 15 μ L methanol, which contained equal weight of AR C20:0, AR C22:0, AR C24:0, AR C26:0) and organic solvent A was added (1 mL of diethyl ether, methanol, or acetone was tested). The organic extract was transferred to a new tube and evaporated to dryness at 35 °C. The dried extract was then further extracted with organic solvent B (1 mL of diethyl ether, methanol or acetone was tested). Organic extract from the second extraction were either cooled at 4 °C for 30 min followed by filtration with a 0.45 μ m syringe filter, or centrifuged (0 °C, 20 817× g, 10 min). The clear extract/supernatant was ready for SPE clean-up.

3.3.2 Solid phase extraction clean-up

SPE-cleanup of plasma and adipose tissue was performed using either a fourchannel SPE robot (flow rate: 1mL/min) with Oasis[®] MAX 60 mg SPE cartridges (Waters, Milford, MA, USA) or an 8-channel pipette with Oasis[®] MAX 96-well 60 mg SPE plate (under 5 mm Hg).

The MAX cartridges were activated with 1mL of conditioning solution (0.1 M NaOH : methanol, 3:7 v/v), loaded with the clear sample extract, washed with methanol (3 mL), and finally eluted with 3 mL 2% formic acid in methanol (Figure 2). The eluted samples were evaporated to dryness under a nitrogen stream at 60 °C.

The same protocol as for MAX cartridges was applied to the MAX 96-well SPE plate, except that 4 mL instead of 3mL of 2% formic acid in methanol was used to elute AR from the plate during method development.

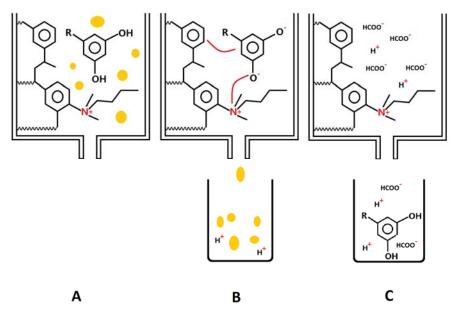


Figure 2. Sample cleanup with Oasis[®] MAX solid phase extraction cartridges. The MAX cartridges/plates were first activated with 1 mL of conditioning solution (0.1 M NaOH: methanol, 3:7 v/v), and then sample contained unwanted matrix (yellow droplet) was loaded (A) and then cartridge was washed with 3 mL methanol (B). Unwanted matrix (yellow droplet) was eluted and discarded, while alkylresorcinols were retained on cartridge. Alkylresorcinols were eluted from the cartridge with 3 mL (or 4 mL during method development) 2% formic acid in methanol (C).

3.3.3 Derivatization

AR from adipose tissue were derivatized with trifluoroacetic anhydride (TFAA), while for AR in plasma, TFAA was compared with quick silylation mixture (QSM, pyridine:hexamethyldisilazane:trimethylchlorosilane, 9:3:1 v/v/v). Reaction conditions for the TFAA derivatization, including reaction time (30-60 min), temperature (30-60 °C), reconstitution method (vortexing and/or heating), and stability of derivatized samples were investigated.

3.3.4 Analysis of alkylresorcinols on GC-MS

Plasma samples derivatized with QSM were analyzed using the method previously described (Landberg *et al.*, 2009b). Briefly, sample (1.5 μ L) was injected into the GC-MS fitted with a straight glass liner (300 °C) in splitless mode. The oven temperature was held at 100°C (0-1 min), raised to 250 °C by

8.6 °C/min, then raised to 300°C by 40°C/min, and held at 300°C for 2 min. The transfer-line and ion source was held at 310 °C and 250°C, respectively. Selected ion monitoring (SIM) under electron-impact ionization (EI) at 70eV was used for quantification, with a quantification ion (in bold) and a confirmation ion for each AR homolog: m/z **492** and 268 for C17:0, m/z **520** and 268 for C19:0, m/z **548** and 268 for C21:0, m/z **576** and 268 for C23:0, m/z **604** and 268 for C25:0, and m/z **520** and 268 for C20:0 (internal standard).

Plasma and adipose tissue samples derivatized with TFAA were injected into the GC-MS fitted with a stainless steel liner. The transfer-line and ion source was held at 310 °C and 250°C, respectively. The GC conditions, including inlet temperature (250-320 °C), and oven temperature were optimized. The EI (70eV) and negative-chemical-ionization (NCI) modes were tested and compared.

3.3.5 Calibration

Standard solutions (Table 6) were randomly analyzed along with all samples in each batch. Known AR concentrations were linearly regressed against the ratio of target-AR/ internal-standard-AR. AR C20:0 was used to calibrate all target AR (C17:0-C25:0) in plasma samples, while different internal standard AR homologs were used for different AR homologs in adipose tissue: C20:0 for C17:0 and C19:0, C22:0 for C21:0, and C24:0 for C23:0 and C25:0.

3.3.6 Evaluation of the method

The linearity of the GC-MS was evaluated using standard solutions (Table 6) which covered likely AR concentrations in the needle biopsy adipose samples (usually around 10-50 mg). The linearity of the method was tested using six adipose tissue samples (10.2-54.0 mg) from one pig homogenized with a random number of stainless steel beads (*n*=1-6). The theoretical limit of detection (LOD) and limit of quantification (LOQ) were taken as the AR concentrations where the signal to noise ratio was 3 and 10, respectively. The precision of the method was estimated by analyzing AR concentration in replicates of a quality control adipose tissue (n=4 per day, repeated 3 times during one week). The accuracy of the method was evaluated by spiking the quality control adipose tissue with three levels of AR mixtures (10 ng, 20 ng and 30 ng of total AR; equal mass for all target AR homologs).

3.4 Samples and study designs

Populations and study design used for the human studies reported in **Papers II** - **V** are summarized in Table 7 and short descriptions are provided below.

3.4.1 Populations, subjects and samples

SYSDIMET (Paper II)

Data, plasma and adipose tissue biopsy samples were obtained from the Dietary Modulation of Gene Expression and Metabolic Pathways in Glucose Metabolism (SYSDIMET, ClinicalTrials.gov Identifier: NCT00573781) study conducted on Finnish participants (n=131) (de Mello et al., 2011). All participants were aged 47-65 years, had impaired glucose metabolism (fasting plasma glucose concentration in the range 5.2-7.8 mmol/L and 2-h plasma glucose concentration in the range 7.8-11.0 mmol/L), and met at least two of the following criteria: body mass index (BMI) 26-39 kg/m²; waist circumference ≥ 88 cm in women and ≥ 102 cm in men; blood pressure $\geq 130/\geq 85$ mm Hg or use of medication for hypertension; serum triglycerides ≥ 1.7 mmol/L; and high-density lipoprotein-cholesterol (HDL-C) <1.3 mmol/L in women and <1.0 mmol/L in men at baseline. During the 12-week intervention, all participants were randomly allocated to one of three dietary intervention groups: (1) A refined diet group (RDG) (n=45) consuming refined wheat products; (2) a healthy diet group (n=44) with high intake of whole grain, fatty fish, and blueberries; and (3) a whole grain-enriched diet group (n=42) with high intake of whole grain. Participants in the healthy diet group and the whole grain-enriched diet group were asked to replace their other habitual cereal products with products containing more than 50% of whole grain and to consume more than 35 g (weight before cooking) whole grain pasta per day. In addition, a daily portion of their habitual cereal product was permitted, and oat snack bars were provided (one a day on a voluntary basis).

Since the whole grain intake guideline was the same for the healthy diet group and the whole grain-enriched diet group, these two groups were merged to one whole grain diet group (WGDG) for the purpose of the study. In total, plasma and adipose tissue samples from 17 subjects in the WGDG group and 10 subjects in the RDG group, collected at baseline and at end of the study (week 12), were available for analysis.

Paper	Main objective	Country	Subjects	Age ² (years)	BMI ² (kg/m ²)	Type of study	Self-reported method	Biopsy
П	Evaluate AR as biomarkers	Finland	27			12 wk intervention with two treatment groups. Whole grain diet group ³ (WGDG, n=17) and refined diet group (n=10)	Whole grain intake estimated by 4 day food records before the intervention (week 0) and in week3, 7, and 11 of the intervention.	Adipose and plasma collected at baseline and after 12-wk intervention
Ш	Evaluate AR as biomarkers	Sweden	149 men	87 (85, 88)	24.6 (22.6, 27.2)	Cross-sectional study. Men were randomly selected from the Cohort of Swedish Men-Clinical; women were randomly selected	Men: whole grain intakes were reported using repeated FFQs in 1997, 2009 and 2010.	Adipose tissue and plasma collected in 2010
	Evaluate AR as biomarkers		109 women	66 (60,71)	24.3 (23.0, 25.7)	from the Swedish Mammography Cohort-Clinical	Women: whole grain intakes were reported using repeated FFQs in 1987, 1997 and 2003.	Adipose tissue and plasma collected in 2003
IV	Associate whole grain and blood lipids	Sweden	109 women	66 (60,71)	24.3 (23.0, 25.7)	Cross-sectional study. Women were randomly selected from the Swedish Mammography Cohort- Clinical	Whole grain intakes were reported using by FFQ in 2003.	Adipose tissue and plasma collected in 2003
V	Associate whole grain and breast cancer risk	Denmark	1 347 women	61 (58, 65)	24.6 (22.5, 27.5)	Case-subcohort study between 01/01/2001 and 27/04/2006	Whole grain intakes were reported using FFQ distributed once at entry (1993 and 1997).	Adipose tissue collected in a single sample at entry (1993- 1997)

Table 7. Design of human studies (Papers II- V) 1 (AR = alkylresorcinols, FFQs = food frequency questionnaires)

¹ Women in Papers III and IV are the same group of people.

² Median (25th percentile, 75th percentile).

³ Participants from the healthy diet group and the whole grain-enriched diet group in SYSDIMET (de Mello *et al.*, 2011) consumed similar amounts of whole grain, and were therefore merged to one whole grain diet group (WGDG) in Paper II.

Swedish Mammography Cohort and the Cohort of Swedish Men (*Paper III and IV*)

Between 1987 and 1990, the *Swedish Mammography Cohort (SMC)* (Figure 3) was initiated by inviting 90 303 women, born between 1914 and 1948 and living in the counties of Västmanland and Uppsala, central Sweden, by sending a questionnaire concerning diet (67-food items), height, weight, education, and marital status (FFQ-87). The response rate was 74%. In 1997, all SMC participants (n=56 030) who were still living in Västmanland and Uppsala were mailed a more comprehensive questionnaire which also included questions on dietary supplements, physical activity and smoking status (FFQ-97) (Wolk *et al.*, 2006), and response rate was 70%. Between 2003 and 2009, SMC women (n=8 311) living in Uppsala County were invited to join SMC-Clinical. These women were asked to fill out a 123-item FFQ (FFQ-03); undergo a health examination, including dual energy X-ray absorptiometry scan, registration of body weight, height, blood pressure, and waist and hip circumference; and adipose tissue biopsies, fasting blood- and urine samples were collected. The response rate was 60%.

The *Cohort of Swedish Men (COSM)* (Larsson *et al.*, 2005) was initiated in 1997 by inviting men living in the counties of Västmanland and Örebro, central Sweden and born between 1918 and 1952 (Figure 3). A total of 48 850 men filled out a questionnaire (as the FFQ-97 in the SMC). One more food related questionnaire (FFQ-09) was sent to all COSM members (n=37 861) who still lived in the study area in 2009, to which the response rate was 78%. The COSM-Clinical was started since 2010 (still ongoing), by inviting all COSM men still residing in Västmanland County in that year, to fill out a 132-item FFQ (FFQ-10), undergo the same health examination as for SMC-Clinical, and collection of adipose tissue biopsies, fasting blood and urine samples.

In total, data, adipose tissue biopsies, and plasma samples were available for 109 SMC-C and 149 COSM-C participants in **Papers III** and **IV**, respectively. Blood lipids of SMC-Clinical participants had been measured in a previous study and the data were available.

Danish Diet, Cancer and Health Study (Paper V)

The Danish "*Diet, Cancer and Health*" cohort (Tjønneland *et al.*, 2007) was started between 1993 and 1997, by inviting 80 996 men and 79 729 women, aged 50-64, born in Denmark, living in Copenhagen and Aarhus area and were not

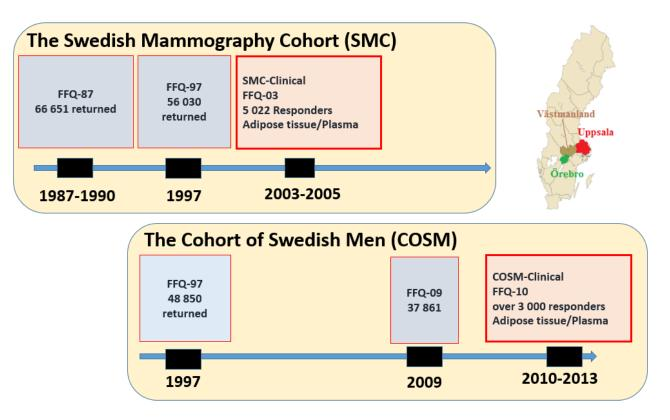


Figure 3. The Swedish Mammography Cohort (SMC) between 1987 and 2009, and the Cohort of Swedish Men (COSM) between 1997 and 2013. Women (n=109) were randomly selected from the SMC Clinical sub-study responders for **Paper III** and **IV**; men (n=149) were randomly selected from the COSM Clinical sub-study responders for **Paper III**.

registered with a previous diagnosis of cancer in the Danish Cancer Registry (Gjerstorff, 2011). A total number of 27 178 men and 29 875 women joined the cohort between 1993 and 1997. All participants were ask to fill out a 192-item FFQ prior to visiting one of two study centers. At the study centers, participants were asked to complete a lifestyle questionnaire concerning years in school, use of HRT, smoking status, menopause status, parity, age at menarche, age at first birth, age at menopause, and physical activity. In addition, anthropometric measurements, including weight, height, sitting height, and waist and hip circumference were performed. A blood sample, a spot urine sample and toenail clippings were collected from each participant. A needle biopsy of adipose tissue (35-50 mg) was taken from the buttock, frozen (-20 °C) within 2 hours of collection, and stored in liquid vapor (max.-150 °C). Vital status, migration, and disease development were followed up continuously. Breast cancer cases during the follow-up were identified by the Danish Breast Cancer Cooperative Group, the Danish Cancer Registry (Gjerstorff, 2011), and the Danish Pathology Register (Bjerregaard and Larsen, 2011).

Data and adipose tissue from women who were diagnosed with breast cancer between date of entry and December 2000 have been used in a previous study (Raaschou-Nielsen *et al.*, 2005). A case-subcohort study (Witt *et al.*, 2009) was conducted by following women for breast cancer from January 1, 2001 (new entry point) until date of cancer diagnosis, date of death, date of emigration, or April 27, 2006 (chosen as end of follow-up), which ever came first. Adipose tissue samples from this sub-cohort study were available (Witt *et al.*, 2009), and therefore the same study design was used with a few modifications. In brief, all invasive breast cancer cases (n=500) diagnosed between January 1, 2001 and April 27, 2006 and a sub-cohort of non-cases (n=1115) randomly selected from the entire cohort were included. After excluding participants with missing adipose tissue biopsies, a case group (n=414; 345 ER+, 56 ER-, and 13 ER status unknown) and a subcohort of 933 non-cases (none of whom developed breast cancer during follow-up) remained and were included in the analysis.

3.4.2 Dietary assessment of whole grain intake

SYSDIMET (Paper II)

Four-day food records with consecutive pre-defined days including one weekend day were used to estimate food intake in week before the intervention (week 0) and during weeks 3, 7, and 11 of the intervention. Food and nutrients were calculated using Nutrica software (https://fineli.fi/fineli/fi). Whole grain intake during weeks 3, 7, and 11 were averaged as whole grain intake during the

intervention. Whole grain intake information was missing for 11 participants in the WGDG.

SMC and COSM (Paper III and IV)

FFQs (FFQ-87, FFQ-97, and FFQ-03 for SMC; FFQ-97, FFQ-09, and FFQ-10 for COSM) (Figure 3) were used to collect data on average food intake frequencies during the previous year (Thomas et al., 2011, Wallin et al., 2014, Warensjö et al., 2011). Frequencies were converted to average food intake (g/day) by multiplying age-specific portion sizes (based on data from weighed food records in 159 men over 2 weeks and 213 women over 4 weeks distributed over one year). Average intake frequency of whole grain foods, including 'crispbread', 'white bread', 'whole-meal bread', 'porridge', 'muesli', 'pasta', and 'pancake', was multiplied by the specific average content of total whole grain, whole grain rye, and whole grain wheat listed for the corresponding food categories in the Swedish national food composition database (Bergström et al., 1991). The average daily intake (g/day), including total whole grain intake (TWG), whole grain rye intake (WGR), and whole grain wheat intake (WGW), for every FFQ was calculated. Total whole grain rye and wheat intake (WGR&W) was calculated as the sum of WGW and WGR. Relative whole grain rye intake (WGR%) was calculated as the ratio of WGR to WGR&W. Average whole grain intake from FFQs during years prior to adipose/plasma biopsy was calculated: for men as the mean of all three FFQs (FFQ-97, FFQ-09, and FFQ-10) for 14 years prior to adipose tissue and plasma biopsy and the mean of FFQ-09 and FFQ-10 for two years prior to biopsy; and for women as the mean of all three FFOs (FFO-87, FFO-97, and FFO-03) for 17 years prior to biopsy, and the mean of FFQ-97 and FFQ-03 for 7 years prior to biopsy.

Danish Diet, Cancer and Health Study (Paper V)

FFQ-based estimates, including mean daily intake of total energy, whole grain rye, and whole grain wheat, were calculated using the approach described in previous studies (Egeberg *et al.*, 2009, Haraldsdottir *et al.*, 1994, Helnæs *et al.*, 2016, Kyrø *et al.*, 2011, Overvad *et al.*, 1991, Tjønneland *et al.*, 1991, Tjønneland *et al.*, 1992). Total whole grain rye and wheat intake (WGR&W) was calculated as the sum of WGW and WGR. Relative whole grain rye intake (WGR%) was calculated as the ratio of WGR and WGR&W.

3.5 Statistical analysis

All statistical analyses were conducted using SAS 9.3/9.4 for Windows (SAS Institute Inc., Cary, NC, USA). Two-sided P < 0.05 was defined as statistically significant. Methods and models used in different studies are summarized in Table 8 and briefly described below.

Paper II

Whole grain intake and AR concentrations in adipose tissue and plasma were tested either with *Wilcoxon's* signed-rank test between week 0 and week 12 for each group, or with *Mann-Whitney's U*-test between two treatment groups at week 0 and week 12. Correlations between whole grain intake and AR concentrations in adipose tissue or in plasma were assessed by *Spearman's* rank correlation coefficient.

Paper III

Concentration biomarkers were found to be right-skewed and were therefore logtransformed before statistical analysis. *Spearman's* rank correlation coefficient was calculated for all correlations assessed. Analysis of variance (ANOVA) and ICC (calculated with %icc9 SAS macro) (Hertzmark and Spiegelman, 2010) were used to examine the differences between FFQ estimates and the reproducibility of FFQ-based whole grain intakes across repeated FFQs for both genders. Associations between energy-adjusted (residual method) whole grain intake (WGR and WGW) and total AR concentrations in adipose tissue or in plasma were further tested using two multiple linear regression models. In Model 1, total energy intake and energy-adjusted WGW and WGR were set as predictors, while total AR concentration in adipose tissue or in plasma (logtransform) was used as the outcome in separate models. In Model 2, sex (man or woman), age (as continuous variable), and BMI (as continuous variable) were added to Model 1 as covariates.



Paper	Statistical Procedure (SAS)	Dependent variables	Independent variables	Covariate	
II	NPAR1WAY CORR	AR concentrations in adipose tissue and plasma at week 0 and after the 12-wk intervention	Whole grain intake at week 0 and during the 12-wk intervention		
	CORR %ICC MEANS ANOVA GLM	Women: AR concentration in adipose tissue and plasma collected in 2003	Women: Whole grain intake from FFQ-87, FFQ-97 and FFQ-03	 Age, BMI¹, and sex 	
III		Men: AR concentration in adipose tissue and plasma collected in 2010	Men: Whole grain intake from FFQ- 97, FFQ-09 and FFQ-10		
IV	MEANS CORR GLM	Blood lipids measured in 2003	Whole grain intake from FFQ-03, total AR concentration and AR C17:0/C21:0 ratio in adipose tissue and plasma collected in 2003	Age and BMI ¹	
V	MEANS FREQ CORR PHREG	Breast cancer incidence	Whole grain intake from FFQ at entry, total AR concentration and AR C17:0/C21:0 ratio in adipose and collected at entry	BMI ¹ , education, parity, HRT ² , physical activity, smoking, alcohol, menopause, age at first birth, age at first menstruation.	

Table 8. Statistical methods, statistical procedures used in SAS, dependent and independent variables, and covariates used (AR=alkylresorcinols, FFQ=food frequency questionnaire).

¹ Body mass index.
 ² Hormone replacement therapy.

Paper IV

Total whole grain rye and wheat intake, and relative whole grain rye intake among female participants were assessed using three approaches (FFQ, AR in adipose tissue, and AR in plasma) in relation to blood lipids using three multiple linear models: 1) An FFQ-model where energy-adjusted WGR&W and WGR% were used as predictors; 2) an adipose-AR-model where total AR concentrations and AR17:0/C21:0 ratio in adipose tissue were used as predictors; and 3) a plasma-AR-model where total AR concentration and AR17:0/C21:0 in plasma were used as predictors. Blood lipids (TCHOL, LDL-C, HDL-C, and triglyceride) were log-transformed to improve normality and separately entered as dependent variables. Least-squares means and 95% confidence intervals of blood lipids were calculated across exposure tertiles using PROC GLM. Predictors were centered with the median of corresponding tertiles and entered into the models as continuous variables to calculate *P*-values for trend. Models were further adjusted for age and BMI (both entered as continuous variables).

Paper V

Spearman's correlation coefficients between WGR&W and total AR concentration in adipose tissue, and between WGR% and AR C17:0/C21:0 ratio in adipose tissue, were calculated. The time-to-event hazard ratios (HR) of total breast cancer and of ER+ and ER- breast cancer were calculated using Cox's partial likelihood (Cox, 1992). Age (in days) was used as the time scale in the models. Since the study followed a case-cohort design, the risk set for cases outside the subcohort were set to half a day before their time of event (Prentice, 1986). Total whole grain rye and wheat intake, and relative whole grain rye intake were estimated using FFQ or AR in adipose tissue, and used as exposures.

The following statistical models were evaluated:

(1)Crude FFQ-model: Energy-adjusted WGR&W + WGR% + total energy intake. (2)Crude AR-model: Total AR concentration + AR C17:0/C21:0 ratio.

Exposures in the FFQ-model and the AR-model were either categorized according to quartiles or specified as continuous variables, where a one-unit increase represented:10g/day of energy-adjusted WGR&W; 10% of WGR%; 1 nmol/g of total AR concentration in adipose tissue; and 0.1 of AR C17:0/C21:0 ratio in adipose tissue. The crude models were further adjusted for previously studied breast cancer risk factors, including BMI, education, parity, HRT, physical activity, smoking, alcohol, menopause status, and age at first birth/first period.



4 Results and discussion

4.1 Determination of alkylresorcinols in adipose tissue

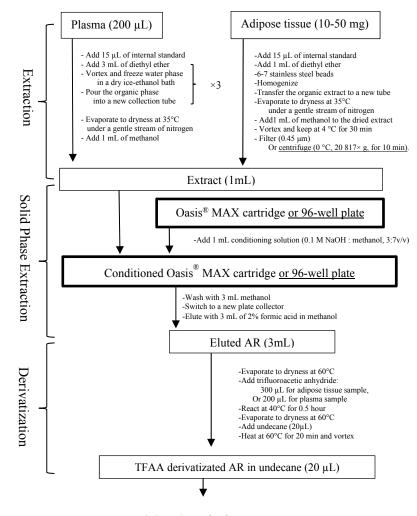
The final method developed and evaluated in **Paper I** and used for analysis of AR in adipose tissue and plasma in **Paper III-V** is shown in Figure 4. The results from method development and evaluation are summarized and discussed below.

4.1.1 Sample extraction

For sample extraction, a bead mill homogenizer was compared with Heidolph Diax 600 homogenizer used in a previous method (Jansson *et al.*, 2010). With the bead mill homogenizer, up to 24 samples could be analyzed at a time and potential cross-contamination between samples could be avoided. Different combinations of solvents A and B were tested for extraction and the combination of diethyl ether (A) and methanol (B) was selected, because all other combinations resulted in co-elution of large amounts of yellowish, oil-like impurities (even after further SPE clean-up), which caused poor baseline and required frequent maintenance of the GC-MS instruments. To remove remaining oil-like impurities extracted with the selected solvents, the sample extract was kept at 4 °C for 30 min and impurities were crystalized and could be efficiently removed by filtration or centrifugation. Centrifugation was selected for the sample analysis in **Paper V** since it is cheaper than the filtration method and more robust.

4.1.2 Solid phase extraction clean-up

To increase throughput, an Oasis[®] MAX 96-well plate with 60 mg sorbent was tested and evaluated. Most of the applied AR (82.7-94.8%) were eluted from the 96-well SPE plate during the first 1 mL of elution with 2% formic acid in methanol. Small amounts (<10%) of AR were found the second 1 mL of elution and the percentage was slightly higher for longer AR homologs, likely due to higher retention of longer AR homologues since Oasis[®] MAX also consists of hydrophobic interaction. Only small amounts of C17:0 (12.7%) and C21:0 (5.5%) were lost during the washing step. In the final method, 3 mL of methanol was used during the SPE washing step to ensure the removal of matrix interfering compounds, while 3 mL of 2% formic acid in methanol elution were applied to the plate to ensure quantitative extraction of the AR applied. With the 96-well SPE plate, 92 unknown samples + 4 quality control samples could be purified



GC-MS analysis

Figure 4. Final protocol for plasma and adipose tissue extraction, solid phase extraction, derivatization and GC-MS analysis. Steps or consumables underlined were introduced after the publication of *Paper I*.

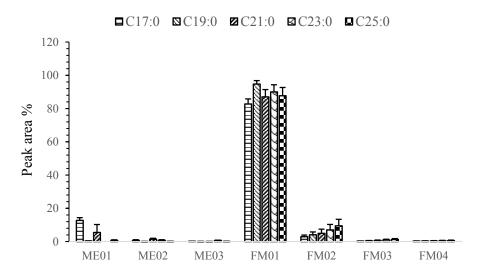


Figure 5. Total peak area percentage of alkylresorcinols homologs (C17:0-C25:0)) eluted from Oasis MAX solid phase extraction 96-well plate in three washing fractions using 1 mL methanol(ME01-ME03), followed by 4×1 mL elution fractions with 2% formic acid in methanol (FM01-FM04).

within two hours, which is $3 \times$ faster than the method with an SPE robot used previously (Landberg *et al.*, 2009b).

4.1.3 Derivatization

Derivatization of AR with TFAA was conducted at 40 °C. Excess TFAA could damage the GC column and metal liner, and was therefore removed after derivatization by evaporation at 60 °C. Reaction times longer than 30 min did not improve the yield of derivatized AR and therefore 30 min was selected. The GC-vial containing TFAA-derivatized AR in undecane were heated at 60 °C for 10 min and vortexed for 20s to ensure that AR compounds were dissolved, since the viscosity of undecane is relatively high and some remaining oil-like compounds in the sample after the SPE clean-up could interfere with the reconstitution of AR in undecane. This heat-vortex treatment significantly increased the precision of the analysis (Table 9). AR concentrations of the same batch of samples injected 2 week apart showed excellent agreement (r>0.99, P<0.001 for all target AR homologues). This shows good stability of the generated AR derivatized in undecane and samples could be stored for up to at least two weeks before analysis.

A D	Wi	thout heating	(n=4)	With heating (n=4)			
AR	Mean	SD	CV, %	Mean	SD	CV, %	
C17:0	0.04	0.009	21.2	0.04	0.003	9.7	
C19:0	0.58	0.075	12.8	0.66	0.009	1.3	
C21:0	1.20	0.103	8.5	1.24	0.047	3.8	
C23:0	0.12	0.025	20.3	0.15	0.005	3.2	
225:0	0.08	0.022	28.9	0.09	0.003	3.2	
Fotal	2.03	0.205	10.1	2.18	0.045	2.1	
Total	2.03	0.205	10.1	2.18	0.045	2.1	

Table 9. Alkylresorcinols (AR) concentrations (nmol/g) determined in a quality control adipose tissue sample with and without heat-vortex treatment (60°C for 10min and vortex for 20s) after derivatization. (SD=standard deviation, CV=coefficient of variation)

4.1.4 GC-MS analysis and method evaluation

Injection volume (2 μ L) was a compromise between sufficient sensitivity, ensuring low contamination in the liner to keep longer maintenance intervals and possibilities for reinjection of samples. The chromatographic settings enabled good separation of all AR homologs in the standard mixture (Figure 5) and in adipose tissue and plasma samples. The TFAA-derivatized AR were scanned under EI (70eV) and NCI mode. The EI mode was selected since comparable sensitivity was found for EI and NCI, while the throughput was much higher for EI than for NCI due to more frequent instrument maintenance when the instrument was operated in this mode (data not shown).

In EI mode, molecular ions and a common base ion (m/z 316) found in all TFAAderivatized AR homologs were detected (Figure 6). Compared with molecular ions, the base ion had a higher signal to noise ratio, indicating good linearity ($r^2>0.99$) across the concentrations of standard solutions. Based on these findings, the base-ion was selected for quantification with SIM mode. The theoretic LOD/LOQ per injection for AR were 0.04/0.12 fmol for C17:0, 0.05/0.16 fmol for C19:0, 0.02/0.08 fmol for C21:0, 0.02/0.07 fmol for C23:0, and 0.09/0.31 fmol for C25:0. Inter- and intra- batch coefficient of variation (CV) and accuracy for plasma and adipose tissue samples were satisfactory for most homologues at different concentration ranges (Table 10).

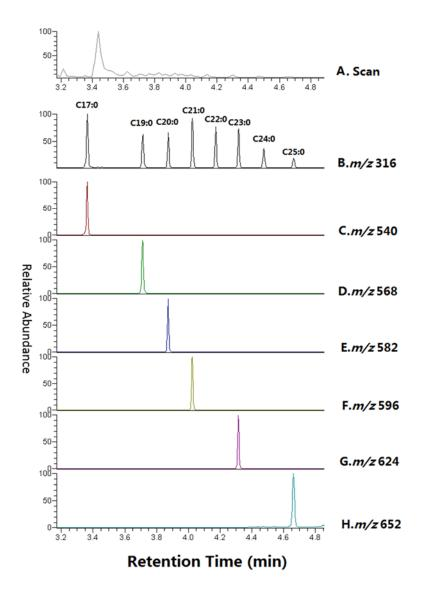


Figure 6. Comparison between Scan (A) and selective ion monitoring (SIM) modes (A-H) of an alkylresorcinol mixture (C17:0-C25:0) analyzed in the scan mode (m/z 50-650) and the same sample analyzed with SIM mode. A. Total ion chromatogram (TIC), B. the common base ion m/z 316 for all AR homologues, C. molecular ions m/z 540 for C17:0, D. molecular ions m/z 568 for C19:0, F. molecular ions m/z 582 for C20:0, F. molecular ions m/z 596 for C21:0, G. molecular ions m/z 624 for C23:0, and H. molecular ions m/z 652 for C25:0.

	Average	Intra-batch CV (%)	Inter-batch CV (%)	Recovery, %		
AR in				Low ¹	Median ²	High ³
Adipose	pmol/g					
C17:0	5	13.7	16.4	109	95	102
C19:0	31	4.4	8.3	88	89	90
C21:0	87	3.5	11.3	61	81	92
C23:0	53	4.4	14.2	81	82	88
C25:0	89	4.1	12.0	105	109	95
Plasma	nmol/L					
C17:0	5.7	3.3	5.9	110	109	110
C19:0	17.2	1.8	8.5	97	91	118
C21:0	18.8	2.6	12.4	90	94	110
C23:0	6.6	3.2	2.6	83	76	98
C25:0	7.0	7.5	8.8	99	106	101

Table 10. Intra- and inter-batch precision (as coefficient of variation) for determination of alkylresorcinols (AR) in an adipose tissue and a plasma sample used as in-house quality controls (n=4 per batch, 3 batches in total) and recovery from spiking experiments (n=4 for each spiking level). (CV=coefficient of variation)

¹ Spiked amount of each AR homologs was 2 ng for plasma samples and 0.4 ng for adipose tissue samples.

² Spiked amount of each AR homologs was 4 ng for plasma samples and 2 ng for adipose tissue samples.

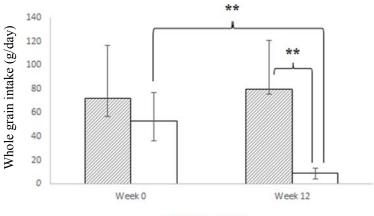
³ Spiked amount of each AR homologs was 6 ng for plasma samples and 6 ng for adipose tissue samples.

4.2 Alkylresorcinols in adipose tissue in response to a 12-week controlled whole grain intervention

In **Paper II**, the response of AR concentrations in adipose tissue to controlled whole grain intake under intervention conditions for 12 weeks was evaluated for the first time. At baseline (week 0), there was no difference in whole grain intake between the groups (Figure 7). The estimated whole grain intake at baseline was in agreement with intakes for the general Finnish population reported in the National Findiet 2012 survey (Helldán *et al.*, 2013).

During the 12 weeks intervention, WGDG group did not change its whole grain intake significantly compared with baseline, due to already high habitual whole grain intake at baseline, but RDG significantly reduced its whole grain intake during the RDG intervention.

The AR concentrations in plasma and adipose tissue were in the range reported previously for Nordic populations (Aubertin-Leheudre *et al.*, 2008, Jansson *et al.*, 2010, Kyrø *et al.*, 2014a, Landberg *et al.*, 2011, Magnusdottir *et al.*, 2013). In accordance with the reported whole grain intake, AR in plasma or adipose tissue at baseline did not differ between the groups.



WGDG RDG

Figure 7. Median and 25^{th} -75th percentiles (error bars) of whole grain intake reported in the whole grain diet group (WGDG) and refined diet group (RDG) at week 0 and week 12. Wilcoxon signed-rank test was used to compare each parameter within group between week 0 and week 12, and *Mann–Whitney's* U-test for parameters between treatment groups. **P*<0.05, ***P*<0.01 and ****P*<0.001.

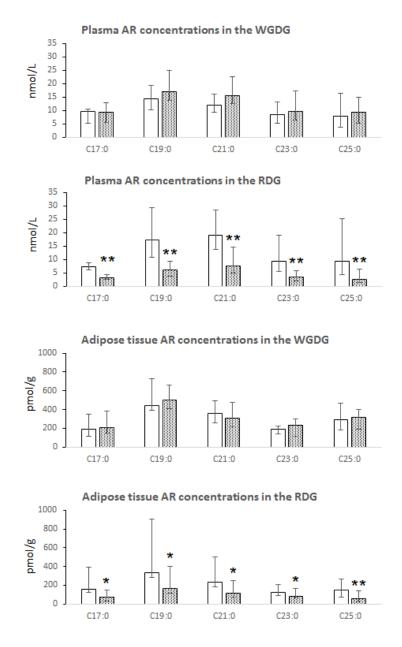


Figure 8. Median and 25th -75th percentiles (error bars) of alkylresorcinol (AR) concentrations in plasma and adipose tissue at week 0 and week 12 among subjects in the whole grain diet group (WGDG) and refined diet group (RDG). Wilcoxon signed-rank test was used to compare each parameter within group between week 0 and week 12. **P*<0.05, ***P*<0.01 and ****P*<0.001.

After the intervention, concentrations of all AR homologs in adipose tissue and plasma differed between treatments (Figure 8). This suggest that both plasma and adipose tissue reflected the reduction in whole grain intake in RDG during the12-week intervention.

Average whole grain intake from three 4-day food records (week 3, week 7 and week 11) was strongly correlated with AR in adipose tissue (r=0.60-0.84, P < 0.05) and in plasma (r=0.60-0.72, P < 0.05) at week 12. However, there was no significant association between whole grain intake and AR in adipose tissue or in plasma at baseline, which might due to lack of precision in estimating whole grain intake at base-line, where subjects had their habitual diet.

4.3 Alkylresorcinols in adipose tissue as biomarkers under free-living conditions

4.3.1 Relative validity and determinants beyond intake

Paper III

In **Paper III**, the performance of AR in adipose tissue as biomarkers of longterm whole grain intake was investigated among free-living Swedish men and women. At the time of adipose and plasma sampling, men were older than women, but BMI was similar between men and women. Adipose tissue from men contained a higher concentration of total AR than adipose tissue from women, while AR C17:0/C21:0 ratio in adipose tissue, total AR concentration, and AR C17:0/C21:0 ratio in plasma did not differ significantly between men and women.

The concentration of AR in adipose tissue was within the range reported previously for a few SMC participants (Jansson *et al.*, 2010) and for Finnish men and women (Paper II)

Similar whole grain intake was reported in the three repeated FFQs among men over a period of 17 years (Figure 9). For women, significantly higher whole grain intakes (P<0.05) and lower energy intake (P<0.05) were reported in FFQ-87 compared with the other FFQs, but no difference was found between FFQ-97 and FFQ-03.

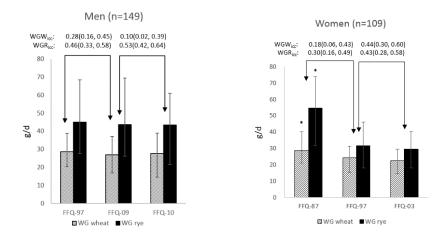


Figure 9. Median, 25th percentile, and 75th percentile of daily whole grain wheat (WGW) and whole grain rye (WGR) intake from food frequency questionnaires (FFQ) for women (in 1987, 1997 and 2003) and men (in 1997, 2009 and 2010). Intra-class correlations (ICC) of WGW and WGR between the closest FFQ are also listed. *, intake variable significantly higher than the corresponding intake from other FFQ in the *Student's* t-test for the same gender.

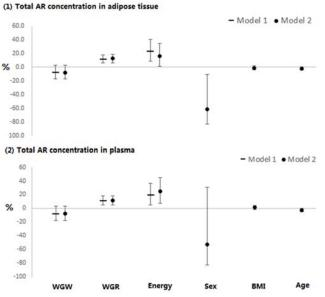


Figure 10. Percentage change in total alkylresorcinol (AR) concentration in adipose tissue and plasma per 10 g/day increment in energy-adjusted (residual method) intake of whole-grain wheat (WGW) and whole-grain rye (WGR), per 1 Mcal/day increment in total energy intake, sex (female vs male), per 1 kg/m² increment in body mass index (BMI), and per year increment in age among free living Swedish men (n=149) and women (n=109). Plasma samples were missing from 19 women. Model 1 included intake of WGW and WGR, and total energy intake; Model 2 included intake of WGW and WGR, total energy intake, sex, body mass index (BMI), and age.

The correlations between whole grain intakes and AR in adipose tissue were modest, with TWG (r=0.22-0.42) and WGR&W (r=0.27-0.44) were more strongly correlated to biomarkers than whole grain products intake (r=0.15-0.36), illustrating the advantages of deriving and using whole grain intakes (g/d) instead of product intake estimates in this population.

Correlation coefficients were strongest for WGR (r=0.31-0.42), weaker for WGR&W and TWG, and poor for WGW (r=0.09-0.33). This is most likely because WGR is mainly from crispbread which is consumed frequently and regularly (contributing 67-74% of WGR; ICC: 0.37-0.56); whereas the main sources of WGW are whole-meal bread and pasta (contributing 58-73% of WGW), which have larger variation in whole grain contents and are more irregularly consumed (ICC: 0.01-0.28). Correlation coefficients for TWG reported and AR concentration in adipose tissue in this study were in agreement with those found previously in one small study in the same population where an FFQ was used (Jansson et al. 2010), but much weaker than when using whole grain intake estimated by food records (r=0.60-0.84) (**Paper II**). This suggests that FFQ-based whole grain intake values are more prone to measurement errors than values from food records.

Repeated FFQs could be used to improve precision in estimating long-term whole grain intake and thereby improve correlations, as shown in studies comparing estimated fatty acid intakes by repeated FFQs with corresponding fatty acids in erythrocytes (Sun *et al.*, 2007). In **Paper III**, correlation coefficients between WGW or WGR and adipose tissue AR concentrations were stronger when the mean of repeated FFQs was used rather than estimates from a single FFQ, even when that FFQ was close in time to the biopsy. Correlations between WGR from repeated FFQs and biomarkers were improved to a lesser extent than for WGW, probably due to better precision in estimating long-term WGR intake.

Correlations between whole grain intake and biomarkers were stronger for women than men, suggesting that women had more stable whole grain intake than men and/or reported their intakes more accurately, despite longer time intervals between their repeated FFQs.

Among non-dietary determinants investigated, gender was found to be significantly associated with total AR concentration in adipose tissue (Figure 10). Adipose tissue total AR concentration was 61.3 % lower in women than in men after adjusting for energy-adjusted whole grain wheat and rye intake, BMI, and age.

Similarly, higher plasma AR concentrations have been found for men than women in several previous studies (Montonen *et al.*, 2010, Ross *et al.*, 2012) and the difference has been suggested to be due to faster elimination of AR in women than in men (Frank *et al.*, 2008). Higher plasma AR concentrations among men than women are likely to lead to more extensive accumulation in adipose tissue in men. An

additional reason for lower adipose tissue AR concentration in women could be larger distribution volume in women due to higher body fat content among women than men (Ley *et al.*, 1992). However, this cannot be confirmed since X-ray absorptiometry data were not available for the men studied in **Paper III**. In contrast to what has been shown for AR in plasma in other populations, there was no evidence of a difference in AR concentrations in adipose tissue (or in plasma) due to age.

Paper V

In **Paper V**, total AR concentration in adipose tissue of the Danish subjects was within the same range as observed among Swedish subjects in **Paper III** and as reported in a previous study (Jansson *et al.*, 2010), but lower than in Finnish subjects (**Paper II**). This is in agreement with the whole grain intake reported in these three countries (Finland>Sweden=Denmark) (Kyrø *et al.*, 2012, Nurmi *et al.*, 2009). The AR C17:0/C21:0 ratio in adipose tissue from the Danish women in **Paper V** was lower than among Swedish subjects (**Paper III**). The slightly lower AR C17:0/C21:0 ratio in adipose tissue is in contrast to the higher proportion of whole grain rye in the diet observed among the Danish women compared with Swedish participants in **Paper III**. In **Paper V**, total AR concentration in adipose tissue was modestly correlated with WGR&W (r=0.31, P<0.001), WGR (r=0.28, P<0.001) and WGW intake (r=0.16, P<0.001). The correlation coefficients were similar to those found for Swedish subjects (**Paper III**).

4.4 Alkylresorcinols in adipose tissue vs. alkylresorcinols in plasma as biomarkers

Based on the results in **Paper II**, it appears that AR in adipose tissue have a much faster turnover rate than many other lipophilic compounds, such as fatty acids (Beynen *et al.*, 1980, Handelman *et al.*, 1994, Strawford *et al.*, 2004). Lipophilic compounds are typically stored in adipocyte cytoplasmic lipid droplets (Brasaemle, 2007) but, in analogy with tocopherols, AR are known to associate in biological membranes (Asghar *et al.*, 1991, Linko and Adlercreutz, 2005, Simon *et al.*, 2001). We hypothesized that AR are incorporated into the membranes of adipocytes (Asghar *et al.*, 1991, Linko and Adlercreutz, 2001) where the turnover rate is faster than for lipophilic compounds in adipocyte cytoplasmic lipid droplets (Beynen *et al.*, 1980, Handelman *et al.*, 1994, Strawford *et al.*, 2001). The suggested rapid turnover rate of AR in adipose tissue may explain why they are well correlated with AR in plasma (r=0.40-0.71, *P*<0.05 for AR C17:0, C19:0, C23:0 and C25:0; r=0.27, *P*=0.17 for AR C21:0).

Initially, due to longer anticipated half-life of AR in adipose tissue than in plasma (Strawford et al., 2004), AR concentration in adipose tissue were expected to be better correlated to FFQ-based whole grain intakes than AR in plasma in Paper III. However, the correlations were of similar magnitude. One reason could be that AR in adipose tissue is located in the adipocyte membrane and that the turnover is rapid. as discussed above. Another reason could be that plasma AR concentration also reflected long-term whole grain intakes among the subjects in **Paper II and III**, as has been shown from populations where whole grain intake is frequent and regular (Andersson et al., 2011, Landberg et al., 2013, Montonen et al., 2010). Moreover, the large measurement error inherent in FFO-based whole grain intakes might have masked any potential difference in correlations with AR in adipose tissue and plasma in **Paper III**. The fact that the strongest correlation between AR in adipose tissue and plasma was observed between short homologs and that AR concentrations in adipose tissue were more than 10-fold higher than in fasting plasma suggests that the AR concentration in fasting plasma may to a large extent derive from AR liberated back from adipose tissue, as has been shown for fatty acids in fasting plasma (Halliwell et al., 1996). Mechanistic, controlled feeding studies needs to be conducted to clarify what mechanism that is at play.

Based on the results from **Papers II-IV**, it appears that AR concentrations in adipose tissue reflect long-term whole grain rye and wheat intake in a similar way as AR concentrations in plasma, in the populations investigated in this thesis. A clear advantage of using AR in adipose tissue biopsies instead of AR in plasma is that the former are not likely to be affected and potentially confounded by the lipoproteins that transport AR in plasma. On the other hand, adipose biopsy samples are less available from studies compared with plasma samples.

4.5 Alkylresorcinols in adipose tissue in relation to blood lipids

The associations between whole grain wheat and rye intake estimated by FFQ or reflected by AR in adipose tissue or plasma with blood lipid concentrations were investigated using data and samples from women in **Paper III**. BMI and age did not significantly differ across tertiles of AR (T1-T3) in adipose tissue and in plasma. As mentioned earlier, AR concentrations in adipose tissue and plasma and the AR C17:0/C21:0 ratio in **Paper III** were similar to those reported in other Nordic studies with mixed consumption of whole grain wheat and rye (Andersson *et al.*, 2011, Cuff *et al.*, 2015, Jansson *et al.*, 2010, Kyrø *et al.*, 2014a, Landberg *et al.*, 2009c, Marklund *et al.*, 2013, Nybacka *et al.*, 2016).

Total AR concentration in adipose tissue was inversely associated with TCHOL and HDL-C (*P*-trend<0.05) (Figure 11). Participants in T3 of total AR concentration in adipose tissue had 8.7% (95% CI: 1.3-15.4%) lower TCHOL and 13.5% (95% CI: 2.9-23.0%) lower HDL-C compared with participants in T1. These findings suggest that total intake of whole grain rye and wheat was associated with lower TCHOL, mainly driven by lower HDL-C concentrations. Separate roles of whole grain rye and whole grain wheat were investigated using AR C17:0/C21:0 ratio in adipose tissue (Figure 11). A higher ratio of AR C17:0/C21:0, reflecting higher relative whole grain rye intake, was associated with higher HDL-C and lower LDL-C (*P*-trend<0.05). Participants in T3 of the AR C17:0/C21:0 ratio in adipose tissue had a 14.2% (95%CI: 1.6-28.4%) higher HDL-C and a 13.9% (95% CI: 3.0-23.5%) lower LDL-C compared with participants in T1.

Based on the results for total AR concentration and AR C17:0/C21:0 ratio in adipose tissue, it appears that high total and relative whole grain wheat intake may explain the inverse association with HDL-C observed. The lower LDL-C associated with higher C17:0/C21:0 ratio is in agreement with a previous study, where this ratio in plasma was associated with lower LDL-C in men and women with signs of metabolic syndrome (Magnusdottir *et al.*, 2014c).

We hypothesize that the beneficial association observed for whole grain rye, reflected by the C17:0/C21:0 ratio, is due to higher content of viscous dietary fiber (Buksa *et al.*, 2016, Laerke *et al.*, 2015, Pettersson and Åman, 1988) and phytosterols (Andersson *et al.*, 2013, Nurmi *et al.*, 2008) in rye than in wheat. Around 80% of the viscosity in rye has been attributed to water soluble arabinoxylans (Bengtsson *et al.*, 1992). Although arabinoxylans can be found in both whole grain rye and whole grain wheat, the viscosity formed by

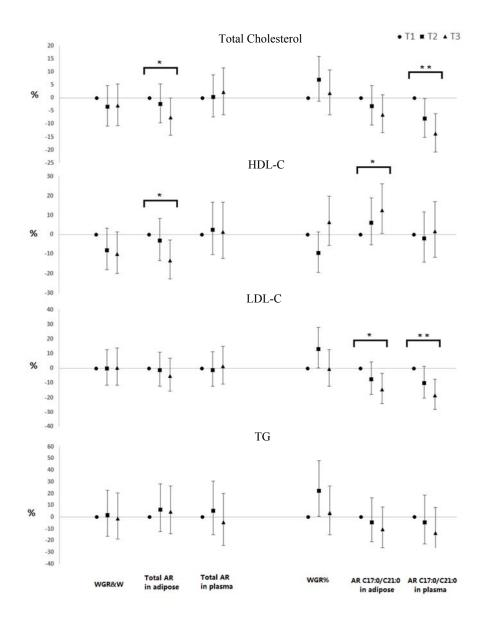


Figure 11. Percentage change and *P*-trend (**P*<0.05, ***P*<0.01 and ****P*<0.001) of total cholesterol, high density lipoprotein-cholesterol (HDL-C), low density lipoprotein-cholesterol (LDL-C), and triglycerides (TG) across tertiles of total whole grain rye and wheat intake or relative whole grain rye intake derived from food frequency questionnaire (FFQ), alkylresorcinols (AR) in adipose tissue, or in plasma among free living Swedish women (n=109). Plasma samples were missing from 19 women. The multivariate models were adjusted for body mass index (BMI) and age. WGR&W= sum energy-adjusted intake of whole grain rye and whole grain wheat from FFQ; WGR%= the ratio of FFQ-based whole grain rye intake and WGR&W.

arabinoxylans in rye is more extensive and resistant to food processing (Johansson *et al.*, 2017). Pigs fed rye have significantly higher viscosity of ileal digesta than pigs fed whole grain wheat (Laerke *et al.*, 2015). The resistant viscosity formed by arabinoxylans from rye might lower LDL-C in the blood through similar mechanisms as beta-glucan from oats and barley (Wolever *et al.*, 2010). Future dietary interventions with different doses of rye foods rich in viscosity forming arabinoxylans should be conducted to test this hypothesis.

4.6 Alkylresorcinols in adipose tissue in relation to breast cancer incidence

In **Paper V**, there was no statistically significant association between WGR&W intake or AR concentration in adipose tissue and the risk of developing breast cancer (total, ER+, or ER-) (Figure 12). This is in agreement with findings from a prospective analysis based on the entire "*Diet, Cancer and Health*" cohort (Egeberg *et al.*, 2009) and suggests that total whole grain rye and wheat intake has a limited preventive effect on associated breast cancer incidence among women in a population with high and diverse whole grain intake. This is supported by results from observational studies (Suzuki *et al.*, 2008, Terry *et al.*, 2002, Zhang *et al.*, 2011) which in general show no significant associations between cereal fiber intake and breast cancer. However, some bioactive compounds found in whole grain rye and wheat have been suggested to reduce breast cancer development (Adlercreutz, 2010, Jacobs *et al.*, 1995, Slavin, 2000).

One of the most studied group of bioactive compounds in this aspect are the lignans (Adlercreutz *et al.*, 1992, Adlercreutz *et al.*, 1993, Adlercreutz, 1998, Adlercreutz, 2007, Andersson *et al.*, 2013, Nilsson *et al.*, 1997, Slavin, 2003). Plant lignans are metabolized by intestinal bacteria to the mammalian lignans enterodiol and enterolactone(Jacobs *et al.*, 2007). Enterolactone has been suggested to reduce the risk of breast cancer by lowering the activity of estrogen (Adlercreutz *et al.*, 1992, Adlercreutz *et al.*, 1993, Adlercreutz, 1998, Adlercreutz, 2007), and has been found to be inversely associated with ER+ breast cancer, but to have no effect on ER- breast cancer, in tamoxifen prevention trials (Cuzick *et al.*, 2003).

In a previous study with all Danish postmenopausal women from the same cohort as used in **Paper V**, an inverse association between circulating enterolactone concentrations and risk of developing breast cancer was found for ER-, but not ER+, breast cancer (Olsen *et al.*, 2004). However, enterolactone is affected by several determinants other than whole grain wheat and rye, which may have contributed to the enterolactone concentrations associated with reduced ER- breast cancer risk in that study.

Another reason for the lack of association between total whole grain wheat and rye intake and breast cancer could be differing roles of rye and wheat in modifying the risk of developing breast cancer.

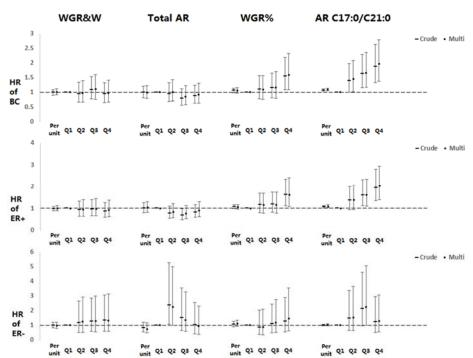


Figure 12. Association between total whole grain rye and wheat intake or relative whole grain rye intake and risk of developing invasive breast cancer (BC), estrogen-receptor-positive (ER+), or estrogen-receptor-positive (ER-). AR, alkylresorcinols; WGR&W= sum of energy adjusted intake of whole grain rye and whole grain wheat from FFQ; WGR%=ratio of FFQ-based whole grain rye intake to WGR&W. Hazard ratios (HR) and 95% Confidence intervals of breast cancer for quartiles of total whole grain rye and wheat intake (WGR&W or total AR concentration in adipose tissue), or relative whole grain rye intake (WGR% or AR C17:0/C21:0 ratio). HR for per unit of these exposures (10g/day for WGR&W; 10% for WGR%; 1nmol/L for total AR concentration; and 0.1 for AR C17:0/C21:0 ratio) were also calculated.

In **Paper V**, a higher AR C17:0/C21:0 ratio in adipose tissue, which partly reflected a higher relative whole grain rye (or lower relative whole grain wheat) intake was consistently associated with an increased risk of ER+, but not ER-breast cancer (Figure 12). Although *P*-trends for WGR% did not reach statistical significance, women in the highest quartile of WGR% had around 55% higher risk of ER+ breast cancer than women in the lowest quartile. Higher AR 17:0/C21:0 ratio in adipose tissue could reflect higher whole grain rye intake in the diet, but might also relate to as yet unknown dietary/non-dietary factors.

A high intake of short AR homologs such as AR C17:0, which is mainly from whole grain rye (Chen *et al.*, 2004, Menzel *et al.*, 2012, Ross *et al.*, 2003c) will result in a high C17:0/C21:0 ratio. Theoretically, the presence of C17:0 in adipose tissue of the breast may have promoted synthesis of progestogens and suppressed the downstream metabolism of progestogens and estradiol, as shown *in vitro* (Oskarsson and Ohlsson Andersson, 2016). High concentrations of these sex hormones are strongly associated with elevated risk of postmenopausal breast cancer (Key *et al.*, 2002). In support of this theory, it was indicated in **Paper V** that high concentrations of AR C17:0, but not AR C19:0 or ARC21:0 were associated with an increased risk of developing ER+ breast cancer (data not shown). Future intervention studies in animals and humans are needed to evaluate the potential role of AR on sex-hormone metabolism and the role of C17:0/C21:0 as a biomarker in relation to breast cancer.

5 General discussion

Alkylresorcinols concentrations in plasma and the concentration of their metabolites in plasma and urine have been evaluated and increasingly used as dietary biomarkers in epidemiological and whole grain intervention studies (Biskup et al., 2016, Drake et al., 2013, Landberg et al., 2008a, Magnusdottir et al., 2013, Magnusdottir et al., 2014a, Magnusdottir et al., 2014b, McKeown et al., 2016b, Nybacka et al., 2016, Olsen et al., 2010, Ross et al., 2004d). However, due to the short half-life, their use may be limited to populations where the intake of whole grain is high and stable (Andersson *et al.*, 2011, Landberg *et* al., 2013, McKeown et al., 2016a, Montonen et al., 2010). This PhD project was based on the hypothesis that this could be overcome by evaluating AR concentration in adipose tissue as more long-term biomarkers. AR were found to be present in adipose tissue of Swedish women in a small pilot project conducted before the start of this project and the concentrations were found to be correlated with estimated intake (Jansson et al., 2010). However, the responsiveness of AR in adipose tissue to controlled intake, factors affecting adipose tissue AR concentrations, and the performance of AR in adipose tissues as biomarkers and their relationship with disease endpoints had never been tested.

It took around two years and more than 10,000 sample injections to develop and evaluate the analytical method for analysis of AR in adipose tissue (**Paper I**). The GC-MS method developed can be used for both adipose tissue and plasma samples. Moreover the sensitivity is 10-to 40-fold higher and the method is $3 \times$ faster in running time, compared with the original method suggested for analysis of AR in plasma and adipose tissue (Jansson *et al.*, 2010, Landberg *et al.*, 2009b). Around 100 adipose tissue or plasma samples per day can be analyzed with the new method, which enabled large-scale validations and applications in the studies on which this thesis is based (**Paper III-V**) and in studies to come.

Since a 'gold standard' for determination of whole grain intake is still lacking (Kaaks, 1997), in this thesis evaluation of AR concentrations in adipose tissue as biomarker of whole grain wheat and rye intake was carried out by assessing the biomarkers with whole grain intake precisely measured by repeated food records during an intervention over a relatively short period of time (12 weeks) (Paper II), and with long-term intake of whole grain rye and wheat from single (**Paper III-V**) and repeated FFOs (**Paper III**). The latter two methods are less precise (Kristal et al., 2005), but more practical and frequently applied in observational studies (Johansson, 2014). The AR concentration in adipose tissue were found to be modestly correlated with total whole grain wheat and rye intake or whole grain rye intake, but weakly correlated with whole grain wheat intake, most probably due to poor estimation of whole grain wheat in unspecific FFQs. These findings suggest that there is room for improvement on whole grain wheat intake estimation with FFQ, and specific FFQs with more cereal food items could be a good option (Ross et al., 2009). It was found that sex affected AR concentrations in adjouse tissue (**Paper III**) and therefore any analysis using AR in adipose tissue as biomarkers should be adjusted for sex.

In comparison with plasma AR measured in populations with high and frequent whole grain intake (**Paper II-V**), it appears that AR in adipose tissue in AR reflect whole grain wheat and rye in a similar way. This may be due to a rapid exchange between AR in plasma and adipose tissue and/or due to the accurate reflection of long-term AR concentrations in plasma in these populations.

Since adipose tissue AR concentrations appeared to reflect whole grain wheat and rye in a corresponding way to plasma AR concentrations, their associations with relevant endpoints were investigated for the first time (**Papers IV** and **V**).

A consistent inverse association between AR C17:0/C21:0 ratio in adipose tissue or plasma and LDL-C was found in **Paper IV** which is in agreement with results from another study and suggests that whole grain rye rich in viscous fiber may have a role in cholesterol reduction. This should be confirmed in dietary intervention studies and may open new paths for development of healthy food products with health claims.

The role of whole grain and cereal fiber in breast cancer prevention is controversial. It has been hypothesized, but not proven, that rye, which is also rich in lignans, may be of particular benefit. This thesis is the first study to investigate the association, using objective biomarkers of whole grain intake. It was surprising to find a strong and positive association between higher AR C17:0/C21:0 ratio in adipose tissue and risk of developing ER+ breast cancer (**Paper V**). Further studies are needed to replicate this finding in independent cohorts and to understand the underlying mechanisms.

The two endpoint studies in this thesis support the idea that whole grain wheat and rye may have partly different effects on health and that future nutritional studies should put more emphasis of the role of separate grains on human health. Dietary biomarkers could provide essential and complementary information in such analyses and should be used in parallel with conventional dietary assessment methods.

6 Main findings

- 1. A high throughput GC-MS method for determination of alkylresorcinol concentrations in adipose tissue biopsies (10-50 mg) was developed, evaluated (**Paper I**), and applied in different studies (**Papers II-V**).
- 2. Total alkylresorcinol concentration in adipose tissue responded to reduced whole grain intake over a 12wk intervention and correlated well with whole grain intake estimated by 3×4-day food records (**Paper II**).
- 3. Total alkylresorcinol concentration in adipose tissue was correlated with long-term whole grain intake assessed over 14-17 years in free-living Swedish men and women. Sex was found to be an important determinant of total AR concentration in adipose tissue (Paper III)
- 4. Alkylresorcinol concentrations in adipose tissue correlated well with fasting plasma alkylresorcinol concentrations in the investigated population studied, which have high and frequent whole grain intake (**Paper II-III**).
- 5. Higher AR C17:0/C21:0 ratios in adipose tissue and plasma, reflecting higher proportions of whole grain rye in total whole grain wheat and rye intake, were consistently associated with lower low-density lipoprotein cholesterol (LDL-C) in blood. These findings are supported by plausible mechanisms of LDL-C reduction, but should be confirmed in randomized controlled trials (**Paper IV**).
- 6. Total whole grain wheat and rye did not appear to be related to risk of developing breast cancer. The AR C17:0/C21:0 ratio in adipose tissue was positively associated with risk of ER+ breast cancer, but the exact mechanism(s) behind this observation remains to be elucidated (Paper V).
- 66

7 Future research

- Total alkylresorcinol concentration in adipose tissue should be further evaluated as long-term biomarkers of whole grain wheat and rye intake in subjects with low and infrequent whole grain intake. In such studies, whole grain intake should be estimated with methods with higher precision, such as repeated weighed food records or specific FFQ with more cereal items.
- 2. Effects of age and body fat composition on alkylresorcinol concentrations should be further evaluated in populations with broader age range and body fat measurements with dual energy X-ray absorptiometry for both genders.
- 3. The elimination half-life of different alkylresorcinol homologs in adipose tissue should be estimated, preferably in populations with no/minimal background exposure to alkylresorcinols.
- 4. Determinants of AR C17:0/C21:0 ratio in adipose tissue should be established under controlled intervention conditions.
- 5. Effects of whole grain rye intake on blood lipid profile should be confirmed in human intervention studies.
- 6. Findings in **Paper V** should be replicated in an independent population and the effects of whole grain rye intake on sex hormone metabolism should be examined in animal or human intervention studies.

References

- Adlercreutz, H., Mousavi, Y., Clark, J., Höckerstedt, K., Hämäläinen, E., Wähälä, K., Mäkelä, T. & Hase, T. (1992). Dietary phytoestrogens and cancer: in vitro and in vivo studies. *Journal of Steroid Biochemistry and Molecular Biology*, 41, 331-337.
- Adlercreutz, H., Bannwart, C., Wahala, K., Makela, T., Brunow, G., Hase, T., Arosemena, P. J., Kellis, J. T., Jr. & Vickery, L. E. (1993). Inhibition of human aromatase by mammalian lignans and isoflavonoid phytoestrogens. *Journal of Steroid Biochemistry and Molecular Biology*, 44, 147-53.
- Adlercreutz, H. (1998). Human health and phytoestrogens. *Reproductive and developmental toxicology*, 299-371.
- Adlercreutz, H. (2007). Lignans and human health. Critical Reviews in Clinical Laboratory Sciences, 44, 483-525.
- Adlercreutz, H. (2010). Can rye intake decrease risk of human breast cancer? Food & Nutrition Research, 54, 5231.
- Agostoni, C., Bresson, J., Fairweather-Tait, S., Flynn, A., Golly, I., Korhonen, H., Lagiou, P., Løvik, M., Marchelli, R. & Martin, A. (2011). Scientific opinion on the substantiation of health claims related to beta-glucans from oats and barley and maintenance of normal blood LDLcholesterol concentrations (ID 1236, 1299), increase in satiety leading to a reduction in energy intake (ID 851, 852), reduction of post-prandial glycaemic responses (ID 821, 824), and "digestive function"(ID 850) pursuant to Article 13 (1) of Regulation (EC) No 1924/20061. EFSA Journal, 9, 2207.
- Andersson, A., Marklund, M., Diana, M. & Landberg, R. (2011). Plasma alkylresorcinol concentrations correlate with whole grain wheat and rye intake and show moderate reproducibility over a 2-to 3-month period in free-living Swedish adults. *The Journal of Nutrition*, 141, 1712-1718.
- Andersson, A. A. M., Kamal-Eldin, A., Fraś, A., Boros, D. & Åman, P. (2008a). Alkylresorcinols in Wheat Varieties in the HEALTHGRAIN Diversity Screen. *Journal of Agricultural and Food Chemistry*, 56, 9722-9725.
- Andersson, A. A. M., Lampi, A.-M., Nyström, L., Piironen, V., Li, L., Ward, J. L., Gebruers, K., Courtin, C. M., Delcour, J. A., Boros, D., Fraś, A., Dynkowska, W., Rakszegi, M., Bedő, Z., Shewry, P. R. & Åman, P. (2008b). Phytochemical and Dietary Fiber Components in Barley Varieties in the HEALTHGRAIN Diversity Screen. *Journal of Agricultural and Food Chemistry*, 56, 9767-9776.
- Andersson, A. A. M., Andersson, R., Piironen, V., Lampi, A.-M., Nyström, L., Boros, D., Fraś, A., Gebruers, K., Courtin, C. M., Delcour, J. A., Rakszegi, M., Bedo, Z., Ward, J. L., Shewry, P. R. & Åman, P. (2013). Contents of dietary fibre components and their relation to associated bioactive components in whole grain wheat samples from the HEALTHGRAIN diversity screen. *Food Chemistry*, 136, 1243-1248.
- Arts, C. J., de Bie, A. T., van den Berg, H., van 't Veer, P., Bunnik, G. S. & Thijssen, J. H. (1991a). Influence of wheat bran on NMU-induced mammary tumor development, plasma estrogen levels and estrogen excretion in female rats. *Journal of Steroid Biochemistry and Molecular Biology*, 39, 193-202.
- 68

- Arts, C. J., Govers, C. A., Van den Berg, H., Blankenstein, M. A. & Thijssen, J. H. (1992). Effects of wheat bran on excretion of radioactively labeled estradiol-17β and estrone-glucurinide injected intravenously inmale rats. *Journal of Steroid Biochemistry and Molecular Biology*, 42, 103-11.
- Arts, C. J. M., Govers, C. A. R. L., van den Berg, H., Wolters, M. G. E., van Leeuwen, P. & Thijssen, J. H. H. (1991b). In vitro binding of estrogens by dietary fiber and the in vivo apparent digestibility tested in pigs. *Journal of Steroid Biochemistry and Molecular Biology*, 38, 621-628.
- Asghar, A., Gray, J. I., Booren, A. M., Gomaa, E. A., Abouzied, M. M., Miller, E. R. & Buckley, D. J. (1991). Effects of supranutritional dietary vitamin E levels on subcellular deposition of αtocopherol in the muscle and on pork quality. *Journal of the Science of Food and Agriculture*, 57, 31-41.
- Aubertin-Leheudre, M., Koskela, A., Marjamaa, A. & Adlercreutz, H. (2008). Plasma alkylresorcinols and urinary alkylresorcinol metabolites as biomarkers of cereal fiber intake in Finnish women. *Cancer Epidemiology and Prevention Biomarkers*, 17, 2244-2248.
- Aubertin-Leheudre, M., Koskela, A., Samaletdin, A. & Adlercreutz, H. (2009). Plasma alkylresorcinol metabolites as potential biomarkers of whole-grain wheat and rye cereal fibre intakes in women. *British Journal of Nutrition*, 103, 339-343.
- Aubertin-Leheudre, M., Koskela, A., Samaletdin, A. & Adlercreutz, H. (2010). Plasma and Urinary Alkylresorcinol Metabolites as Potential Biomarkers of Breast Cancer Risk in Finnish Women: A Pilot Study. *Nutrition and Cancer*, 62, 759-764.
- Aune, D., Keum, N., Giovannucci, E., Fadnes, L. T., Boffetta, P., Greenwood, D. C., Tonstad, S., Vatten, L. J., Riboli, E. & Norat, T. (2016). Whole grain consumption and risk of cardiovascular disease, cancer, and all cause and cause specific mortality: systematic review and dose-response meta-analysis of prospective studies. *BMJ*, 353.
- Bartko, J. J. (1966). The intraclass correlation coefficient as a measure of reliability. *Psychological Reports*, 19, 3-11.
- Bearer, C. F., Stoler, J. M., Cook, J. D. & Carpenter, S. J. (2004). Biomarkers of alcohol use in pregnancy. Alcohol Research and Health, 28, 38.
- Becker, W., Anderssen, S., Fogelholm, M., Gunnarsdottir, I., Hursti, U. K., Meltzer, H., Pedersen, A. N., Schwab, U., Tetens, I. & Wirfält, E. 2013. NNR 2012: nordic nutrition recommendations-integrating nutrition and physical activity.
- Behall, K. M., Scholfield, D. J. & Hallfrisch, J. (2006). Whole-Grain Diets Reduce Blood Pressure in Mildly Hypercholesterolemic Men and Women. *Journal of the American Dietetic* Association, 106, 1445-1449.
- Bellisle, F., Hébel, P., Colin, J., Reyé, B. & Hopkins, S. (2014). Consumption of whole grains in French children, adolescents and adults. *British Journal of Nutrition*, 112, 1674-1684.
- Bengtsson, S., Andersson, R., Westerlund, E. & Åman, P. (1992). Content, structure and viscosity of soluble arabinoxylans in rye grain from several countries. *Journal of the Science of Food and Agriculture*, 58, 331-337.
- Bergström, L., Kylberg, E., Hagman, U., Erikson, H. & Bruce, Å. (1991). The food composition database KOST: the National Administration's information system for nutritive values of food. *Vår föda*, 43, 439-447.
- Beynen, A. C., Hermus, R. J. & Hautvast, J. G. (1980). A mathematical relationship between the fatty acid composition of the diet and that of the adipose tissue in man. *The American Journal of Clinical Nutrition*, 33, 81-5.
- Bingham, S. A. (2002). Biomarkers in nutritional epidemiology. Public Health Nutrition, 5, 821-7.
- Birringer, M., Drogan, D. & Brigelius-Flohe, R. (2001). Tocopherols are metabolized in HepG2 cells by side chain ω-oxidation and consecutive β-oxidation. *Free Radical Biology and Medicine*, 31, 226-232.
- Biskup, I., Kyrø, C., Marklund, M., Olsen, A., van Dam, R. M., Tjønneland, A., Overvad, K., Lindahl, B., Johansson, I. & Landberg, R. (2016). Plasma alkylresorcinols, biomarkers of whole-grain wheat and rye intake, and risk of type 2 diabetes in Scandinavian men and women. *The American Journal of Clinical Nutrition*, 104, 88-96.
- Bjerregaard, B. & Larsen, O. B. (2011). The Danish pathology register. Scandinavian Journal of Public Health, 39, 72-74.
- Bondia-Pons, I., Barri, T., Hanhineva, K., Juntunen, K., Dragsted, L. O., Mykkanen, H. & Poutanen, K. (2013). UPLC-QTOF/MS metabolic profiling unveils urinary changes in humans after a

whole grain rye versus refined wheat bread intervention. *Molecular Nutrition & Food Research*, 57, 412-22.

- Bowman, G. L., Shannon, J., Ho, E., Traber, M. G., Frei, B., Oken, B. S., Kaye, J. A. & Quinn, J. F. (2011). Reliability and validity of food frequency questionnaire and nutrient biomarkers in elders with and without mild cognitive impairment. *Alzheimer Disease and Associated Disorders*, 25, 49.
- Braaten, J. T., Wood, P. J., Scott, F. W., Wolynetz, M. S., Lowe, M. K., Bradley-White, P. & Collins, M. W. (1994). Oat beta-glucan reduces blood cholesterol concentration in hypercholesterolemic subjects. *European Journal of Clinical Nutrition*, 48, 465-474.
- Brasaemle, D. L. (2007). Thematic review series: Adipocyte Biology. The perilipin family of structural lipid droplet proteins: stabilization of lipid droplets and control of lipolysis. *Journal of Lipid Research*, 48, 2547-2559.
- Brownlee, I. A., Moore, C., Chatfield, M., Richardson, D. P., Ashby, P., Kuznesof, S. A., Jebb, S. A. & Seal, C. J. (2010). Markers of cardiovascular risk are not changed by increased whole-grain intake: the WHOLEheart study, a randomised, controlled dietary intervention. *British Journal of Nutrition*, 104, 125-134.
- Buil-Cosiales, P., Zazpe, I., Toledo, E., Corella, D., Salas-Salvadó, J., Diez-Espino, J., Ros, E.,
 Fernandez-Creuet Navajas, J., Santos-Lozano, J. M., Arós, F., Fiol, M., Castañer, O., Serra-Majem, L., Pintó, X., Lamuela-Raventós, R. M., Marti, A., Basterra-Gortari, F. J., Sorlí, J. V., Verdú-Rotellar, J. M., Basora, J., Ruiz-Gutierrez, V., Estruch, R. & Martínez-González, M. Á. (2014). Fiber intake and all-cause mortality in the Prevención con Dieta Mediterránea (PREDIMED) study. *The American Journal of Clinical Nutrition*.
- Buksa, K., Praznik, W., Loeppert, R. & Nowotna, A. (2016). Characterization of water and alkali extractable arabinoxylan from wheat and rye under standardized conditions. *Journal of Food Science and Technology*, 53, 1389-98.
- Cade, J. E., Burley, V. J. & Greenwood, D. C. (2007). Dietary fibre and risk of breast cancer in the UK Women's Cohort Study. *International Journal of Epidemiology*, 36, 431-438.
- Cara, L., Dubois, C., Borel, P., Armand, M., Senft, M., Portugal, H., Pauli, A. M., Bernard, P. M. & Lairon, D. (1992). Effects of oat bran, rice bran, wheat fiber, and wheat germ on postprandial lipemia in healthy adults. *The American Journal of Clinical Nutrition*, 55, 81-8.
- Chatenoud, L., Tavani, A., La Vecchia, C., Jacobs, D. R., Negri, E., Levi, F. & Franceschi, S. (1998). Whole grain food intake and cancer risk. *International Journal of Cancer*, 77, 24-28.
- Chen, Y., Ross, A. B., Åman, P. & Kamal-Eldin, A. (2004). Alkylresorcinols as markers of whole grain wheat and rye in cereal products. *Journal of Agricultural and Food Chemistry*, 52, 8242-6.
- Cho, E., Spiegelman, D., Hunter, D. J., Chen, W. Y., Colditz, G. A. & Willett, W. C. (2003). Premenopausal Dietary Carbohydrate, Glycemic Index, Glycemic Load, and Fiber in Relation to Risk of Breast Cancer. *Cancer Epidemiology, Biomarkers & Prevention*, 12, 1153-1158.
- Cho, S. S., Qi, L., Fahey, G. C. & Klurfeld, D. M. (2013). Consumption of cereal fiber, mixtures of whole grains and bran, and whole grains and risk reduction in type 2 diabetes, obesity, and cardiovascular disease. *The American Journal of Clinical Nutrition*.
- Clark, M. J. & Slavin, J. L. (2013). The effect of fiber on satiety and food intake: a systematic review. *Journal of the American College of Nutrition*, 32, 200-11.
- Cooper, D. N., Martin, R. J. & Keim, N. L. (2015). Does Whole Grain Consumption Alter Gut Microbiota and Satiety? *Healthcare*, 3, 364-392.
- Corella, D. & Ordovas, J. M. (2015). Biomarkers: background, classification and guidelines for applications in nutritional epidemiology. *Nutricion Hospitalaria*, 31 Suppl 3, 177-88.
- Council, C. o. B. M. o. t. N. R. (1987). Biological markers in environmental health research. Environmental Health Perspectives, 74, 3-9.
- Cox, D. R. 1992. Regression models and life-tables. Breakthroughs in Statistics. Springer.
- Cuff, J., Sanders, T., Reidlinger, D., Hall, W., Gray, R. & Darzi, J. (2015). Urinary alkylresorcinol metabolites as a biomarker of dietary wholegrain intake and of compliance in a randomised dietary intervention trial: results from the CRESSIDA Study. *Proceedings of the Nutrition Society*, 74, E42.
- Cuzick, J., Powles, T., Veronesi, U., Forbes, J., Edwards, R., Ashley, S. & Boyle, P. (2003). Overview of the main outcomes in breast-cancer prevention trials. *The Lancet*, 361, 296-300.
- Damdimopoulou, P. 2008. Modulation of estrogen signalling by enterolactone and its dietary sources, University of Turku.

- de Mello, V. D., Schwab, U., Kolehmainen, M., Koenig, W., Siloaho, M., Poutanen, K., Mykkanen, H. & Uusitupa, M. (2011). A diet high in fatty fish, bilberries and wholegrain products improves markers of endothelial function and inflammation in individuals with impaired glucose metabolism in a randomised controlled trial: the Sysdimet study. *Diabetologia*, 54, 2755-67.
- Deschasaux, M., Zelek, L., Pouchieu, C., His, M., Hercberg, S., Galan, P., Latino-Martel, P. & Touvier, M. (2013). Prospective Association between Dietary Fiber Intake and Breast Cancer Risk. *PLoS One*, 8, e79718.
- Drake, I., Sonestedt, E., Gullberg, B., Bjartell, A., Olsson, H., Adlercreutz, H., Tikkanen, M. J., Wirfält, E. & Wallström, P. (2013). Plasma alkylresorcinol metabolites as biomarkers for wholegrain intake and their association with prostate cancer: a Swedish nested case–control study. *Cancer Epidemiology, Biomarkers & Prevention.*
- Drewnowski, A., Rock, C. L., Henderson, S. A., Shore, A. B., Fischler, C., Galan, P., Preziosi, P. & Hercberg, S. (1997). Serum beta-carotene and vitamin C as biomarkers of vegetable and fruit intakes in a community-based sample of French adults. *The American Journal of Clinical Nutrition*, 65, 1796-802.
- Dudina, A., Cooney, M. T., Bacquer, D. D., Backer, G. D., Ducimetiere, P., Jousilahti, P., Keil, U., Menotti, A., Njolstad, I., Oganov, R., Sans, S., Thomsen, T., Tverdal, A., Wedel, H., Whincup, P., Wilhelmsen, L., Conroy, R., Fitzgerald, A. & Graham, I. (2011). Relationships between body mass index, cardiovascular mortality, and risk factors: a report from the SCORE investigators. *European Journal of Cardiovascular Prevention & Rehabilitation*, 18, 731-42.
- Egeberg, R., Olsen, A., Loft, S., Christensen, J., Johnsen, N. F., Overvad, K. & Tjønneland, A. (2009). Intake of whole grain products and risk of breast cancer by hormone receptor status and histology among postmenopausal women. *International Journal of Cancer*, 124, 745-750.
- Eisert, R., Oftedal, O., Lever, M., Ramdohr, S., Breier, B. & Barrell, G. K. (2005). Detection of food intake in a marine mammal using marine osmolytes and their analogues as dietary biomarkers. *Marine Ecology Progress Series*, 300, 213-228.
- Engeset, D., Hofoss, D., Nilsson, L. M., Olsen, A., Tjønneland, A. & Skeie, G. (2015). Dietary patterns and whole grain cereals in the Scandinavian countries--differences and similarities. The HELGA project. *Public Health Nutrition*, 18, 905-15.
- Esmaillzadeh, A., Mirmiran, P. & Azizi, F. (2004). Whole-grain consumption and the metabolic syndrome: a favorable association in Tehranian adults. *European Journal of Clinical Nutrition*, 59, 353-362.
- Eysteinsdottir, T., Thorsdottir, I., Gunnarsdottir, I. & Steingrimsdottir, L. (2012). Assessing validity of a short food frequency questionnaire on present dietary intake of elderly Icelanders. *Nutrition Journal*, 11, 12.
- Farvid, M. S., Cho, E., Eliassen, A. H., Chen, W. Y. & Willett, W. C. (2016). Lifetime grain consumption and breast cancer risk. *Breast Cancer Research and Treatment*, 159, 335-345.
- Ferrari, P., Rinaldi, S., Jenab, M., Lukanova, A., Olsen, A., Tjønneland, A., Overvad, K., Clavel-Chapelon, F., Fagherazzi, G., Touillaud, M., Kaaks, R., von Rüsten, A., Boeing, H., Trichopoulou, A., Lagiou, P., Benetou, V., Grioni, S., Panico, S., Masala, G., Tumino, R., Polidoro, S., Bakker, M. F., van Gils, C. H., Ros, M. M., Bueno-de-Mesquita, H. B., Krum-Hansen, S., Engeset, D., Skeie, G., Pilar, A., Sánchez, M.-J., Buckland, G., Ardanaz, E., Chirlaque, D., Rodriguez, L., Travis, R., Key, T., Khaw, K.-T., Wareham, N. J., Sund, M., Lenner, P., Slimani, N., Norat, T., Aune, D., Riboli, E. & Romieu, I. (2013). Dietary fiber intake and risk of hormonal receptor–defined breast cancer in the European Prospective Investigation into Cancer and Nutrition study. *The American Journal of Clinical Nutrition*, 97, 344-353.
- Fitzgerald, K. C., Chiuve, S. E., Buring, J. E., Ridker, P. M. & Glynn, R. J. (2012). Comparison of associations of adherence to a Dietary Approaches to Stop Hypertension (DASH)-style diet with risks of cardiovascular disease and venous thromboembolism. *Journal of Thrombosis* and Haemostasis, 10, 189-98.
- Frank, J., Lee, S., Leonard, S. W., Atkinson, J. K., Kamal-Eldin, A. & Traber, M. G. (2008). Sex differences in the inhibition of γ-tocopherol metabolism by a single dose of dietary sesame oil in healthy subjects. *The American Journal of Clinical Nutrition*, 87, 1723-1729.
- Freedman, L. S., Commins, J. M., Moler, J. E., Arab, L., Baer, D. J., Kipnis, V., Midthune, D., Moshfegh, A. J., Neuhouser, M. L. & Prentice, R. L. (2014). Pooled results from 5 validation

studies of dietary self-report instruments using recovery biomarkers for energy and protein intake. *American Journal of Epidemiology*, kwul16.

- Fung, T. T., Chiuve, S. E., McCullough, M. L., Rexrode, K. M., Logroscino, G. & Hu, F. B. (2008). Adherence to a dash-style diet and risk of coronary heart disease and stroke in women. *Archives of Internal Medicine*, 168, 713-720.
- Garland, C. F. & Garland, F. C. (1980). Do sunlight and vitamin D reduce the likelihood of colon cancer? *International journal of Epidemiology*, 9, 227-231.

Gjerstorff, M. L. (2011). The Danish cancer registry. Scandinavian Journal of Public Health, 39, 42-45.

- Grace, P. B., Taylor, J. I., Low, Y.-L., Luben, R. N., Mulligan, A. A., Botting, N. P., Dowsett, M., Welch, A. A., Khaw, K.-T., Wareham, N. J., Day, N. E. & Bingham, S. A. (2004). Phytoestrogen Concentrations in Serum and Spot Urine as Biomarkers for Dietary Phytoestrogen Intake and Their Relation to Breast Cancer Risk in European Prospective Investigation of Cancer and Nutrition-Norfolk. *Cancer Epidemiology, Biomarkers & Prevention*, 13, 698-708.
- Granata, O. M., Traina, A., Ramirez, S., Campisi, I., Zarcone, M., Amodio, R., Polito, L. M. & Carruba, G. (2009). Dietary enterolactone affects androgen and estrogen levels in healthy postmenopausal women. *Annals of the New York Academy of Sciences*, 1155, 232-6.
- Guyman, L. A., Adlercreutz, H., Koskela, A., Li, L., Beresford, S. A. A. & Lampe, J. W. (2008). Urinary 3-(3,5-Dihydroxyphenyl)-1-Propanoic Acid, an Alkylresorcinol Metabolite, Is a Potential Biomarker of Whole-Grain Intake in a U.S. Population. *The Journal of Nutrition*, 138, 1957-1962.
- Hallfrisch, J., Scholfield, D. J. & Behall, K. M. (1995). Diets containing soluble oat extracts improve glucose and insulin responses of moderately hypercholesterolemic men and women. *The American Journal of Clinical Nutrition*, 61, 379-84.
- Halliwell, K. J., Fielding, B. A., Samra, J. S., Humphreys, S. M. & Frayn, K. N. (1996). Release of individual fatty acids from human adipose tissue in vivo after an overnight fast. *Journal of Lipid Research*, 37, 1842-8.
- Handelman, G. J., Epstein, W. L., Peerson, J., Spiegelman, D., Machlin, L. J. & Dratz, E. A. (1994). Human adipose alpha-tocopherol and gamma-tocopherol kinetics during and after 1 y of alpha-tocopherol supplementation. *The American Journal of Clinical Nutrition*, 59, 1025-32.
- Hankinson, S. E., Manson, J. E., Spiegelman, D., Willett, W. C., Longcope, C. & Speizer, F. E. (1995). Reproducibility of plasma hormone levels in postmenopausal women over a 2-3-year period. *Cancer Epidemiology, Biomarkers & Prevention*, 4, 649-54.
- Hansen, H. B., Rasmussen, C. V., Bach Knudsen, K. E. & Hansen, Å. (2003). Effects of genotype and harvest year on content and composition of dietary fibre in rye (Secale cereale L) grain. *Journal of the Science of Food and Agriculture*, 83, 76-85.
- Haraldsdottir, J., Tjønneland, A. & Overvad, K. (1994). Validity of individual portion size estimates in a food frequency questionnaire. *International Journal of Epidemiology*, 23, 786-96.
- Helldán, A., Raulio, S., Kosola, M., Tapanainen, H., Ovaskainen, M.-L. & Virtanen, S. 2013. Finravinto 2012-tutkimus-The National FINDIET 2012 Survey. *Raportti: 2013_016*. National Institute for Health and Welfare.
- Helnæs, A., Kyrø, C., Andersen, I., Lacoppidan, S., Overvad, K., Christensen, J., Tjønneland, A. & Olsen, A. (2016). Intake of whole grains is associated with lower risk of myocardial infarction: the Danish Diet, Cancer and Health Cohort. *The American Journal of Clinical Nutrition.*
- Hertzmark, E. & Spiegelman, D. (2010). The SAS ICC9 Macro. *Channing Laboratory, Harvard University, Cambridge, MA*.
- Hollaender, P. L., Ross, A. B. & Kristensen, M. (2015). Whole-grain and blood lipid changes in apparently healthy adults: a systematic review and meta-analysis of randomized controlled studies. *The American Journal of Clinical Nutrition*, 102, 556-72.
- Holland, J. F. & Pogo, B. G. T. (2004). Mouse Mammary Tumor Virus-Like Viral Infection and Human Breast Cancer. *Clinical Cancer Research*, 10, 5647-5649.
- Holmes, M. D., Liu, S., Hankinson, S. E., Colditz, G. A., Hunter, D. J. & Willett, W. C. (2004). Dietary Carbohydrates, Fiber, and Breast Cancer Risk. *American Journal of Epidemiology*, 159, 732-739.
- Hu, F. B. (2002). Dietary pattern analysis: a new direction in nutritional epidemiology. *Current opinion in lipidology*, 13, 3-9.



- Huang, T., Xu, M., Lee, A., Cho, S. & Qi, L. (2015). Consumption of whole grains and cereal fiber and total and cause-specific mortality: prospective analysis of 367,442 individuals. *BMC Medicine*, 13, 59.
- Hunninghake, D. B., Miller, V. T., LaRosa, J. C., Kinosian, B., Brown, V., Howard, W. J., DiSerio, F. J. & O'Connor, R. R. (1994). Hypocholesterolemic effects of a dietary fiber supplement. *The American Journal of Clinical Nutrition*, 59, 1050-4.
- Hunter, D. J., Losina, E., Guermazi, A., Burstein, D., Lassere, M. N. & Kraus, V. (2010). A Pathway and Approach to Biomarker Validation and Qualification for Osteoarthritis Clinical Trials. *Current Drug Targets*, 11, 536-545.
- Illman, R. J., Storer, G. B. & Topping, D. L. (1993). White wheat flour lowers plasma cholesterol and increases cecal steroids relative to whole wheat flour, wheat bran and wheat pollard in rats. *The Journal of Nutrition*, 123, 1094-100.
- Ito, Y., Hudgins, L. C., Hirsch, J. & Shike, M. (1991). Adipose-tissue fatty acid composition in recipients of long-term total parenteral nutrition (TPN). *The American Journal of Clinical Nutrition*, 53, 1487-92.
- Jacobs, D. R., Marquart, L., Slavin, J. & Kushi, L. H. (1998). Whole-grain intake and cancer: An expanded review and meta-analysis. *Nutrition and Cancer*, 30, 85-96.
- Jacobs, D. R. & Gallaher, D. D. (2004). Whole grain intake and cardiovascular disease: A review. *Current Atherosclerosis Reports*, 6, 415-423.
- Jacobs, D. R., Pereira, M. A., Stumpf, K., Pins, J. J. & Adlercreutz, H. (2007). Whole grain food intake elevates serum enterolactone. *British Journal of Nutrition*, 88, 111-116.
- Jacobs, D. R., Jr., Slavin, J. & Marquart, L. (1995). Whole grain intake and cancer: a review of the literature. *Nutrition and Cancer*, 24, 221-9.
- Jansson, E., Landberg, R., Kamal-Eldin, A., Wolk, A., Vessby, B. & Åman, P. (2010). Presence of alkylresorcinols, potential whole grain biomarkers, in human adipose tissue. *British Journal* of Nutrition, 104, 633-6.
- Jensen, M. K., Koh-Banerjee, P., Franz, M., Sampson, L., Grønbæk, M. & Rimm, E. B. (2006). Whole grains, bran, and germ in relation to homocysteine and markers of glycemic control, lipids, and inflammation. *The American Journal of Clinical Nutrition*, 83, 275-283.
- Johansson, D. P., Gutiérrez, J. L. V., Landberg, R., Alminger, M. & Langton, M. (2017). Impact of food processing on rye product properties and their in vitro digestion. *European Journal of Nutrition*.
- Johansson, G. 2014. Nutritional epidemiology: Dietary assessments: use, design concepts, biologica markers, pitfalls and validation, Halmstad University Press.
- Johnsen, N. F., Frederiksen, K., Christensen, J., Skeie, G., Lund, E., Landberg, R., Johansson, I., Nilsson, L. M., Halkjær, J., Olsen, A., Overvad, K. & Tjønneland, A. (2015). Whole-grain products and whole-grain types are associated with lower all-cause and cause-specific mortality in the Scandinavian HELGA cohort. *British Journal of Nutrition*, 114, 608-623.
- Jonnalagadda, S. S., Harnack, L., Hai Liu, R., McKeown, N., Seal, C., Liu, S. & Fahey, G. C. (2011). Putting the Whole Grain Puzzle Together: Health Benefits Associated with Whole Grains— Summary of American Society for Nutrition 2010 Satellite Symposium. *The Journal of Nutrition*, 141, 1011S-1022S.
- Kaaks, R. J. (1997). Biochemical markers as additional measurements in studies of the accuracy of dietary questionnaire measurements: conceptual issues. *The American Journal of Clinical Nutrition*, 65, 12328-12398.
- Katan, M. B., Deslypere, J. P., van Birgelen, A. P., Penders, M. & Zegwaard, M. (1997). Kinetics of the incorporation of dietary fatty acids into serum cholesteryl esters, erythrocyte membranes, and adipose tissue: an 18-month controlled study. *Journal of Lipid Research*, 38, 2012-22.
- Kawasaki, T., Itoh, K., Uezono, K. & Sasaki, H. (1993). A simple method for estimating 24 h urinary sodium and potassium excretion from second morning voiding urine specimen in adults. *Clinical and experimental pharmacology and physiology*, 20, 7-14.
- Key, T., Appleby, P., Barnes, I., Reeves, G., Endogenous, H. & Breast Cancer Collaborative, G. (2002). Endogenous sex hormones and breast cancer in postmenopausal women: reanalysis of nine prospective studies. *Journal of the National Cancer Institute*, 94, 606-616.
- Kipnis, V., Midthune, D., Freedman, L., Bingham, S., Day, N. E., Riboli, E., Ferrari, P. & Carroll, R. J. (2002). Bias in dietary-report instruments and its implications for nutritional epidemiology. *Public Health Nutrition*, 5, 915-23.

- Knödler, M., Most, M., Schieber, A. & Carle, R. (2010). A novel approach to authenticity control of whole grain durum wheat (Triticum durum Desf.) flour and pasta, based on analysis of alkylresorcinol composition. *Food Chemistry*, 118, 177-181.
- Koskela, A., Linko-Parvinen, A. M., Hiisivuori, P., Samaletdin, A., Kamal-Eldin, A., Tikkanen, M. J. & Adlercreutz, H. (2007). Quantification of alkylresorcinol metabolites in urine by HPLC with coulometric electrode array detection. *Clinical Chemistry*, 53, 1380-3.
- Kozubek, A. & Tyman, J. H. P. (1995). Cereal grain resorcinolic lipids: mono and dienoic homologues are present in rye grains. *Chemistry and Physics of Lipids*, 78, 29-35.
- Kozubek, A. & Tyman, J. H. P. (1999). Resorcinolic Lipids, the Natural Non-isoprenoid Phenolic Amphiphiles and Their Biological Activity. *Chemical Reviews*, 99, 1-26.
- Kristal, A. R., Peters, U. & Potter, J. D. (2005). Is it time to abandon the food frequency questionnaire? *Cancer epidemiology, biomarkers & prevention*, 14, 2826-8.
- Kristensen, M., Toubro, S., Jensen, M. G., Ross, A. B., Riboldi, G., Petronio, M., Bügel, S., Tetens, I. & Astrup, A. (2012). Whole Grain Compared with Refined Wheat Decreases the Percentage of Body Fat Following a 12-Week, Energy-Restricted Dietary Intervention in Postmenopausal Women. *The Journal of Nutrition*, 142, 710-716.
- Kristensen, M., Pelletier, X., Ross, A. B. & Thielecke, F. (2017). A High Rate of Non-Compliance Confounds the Study of Whole Grains and Weight Maintenance in a Randomised Intervention Trial—The Case for Greater Use of Dietary Biomarkers in Nutrition Intervention Studies. *Nutrients*, 9, 55.
- Kulawinek, M., Jaromin, A., Kozubek, A. & Zarnowski, R. (2008). Alkylresorcinols in Selected Polish Rye and Wheat Cereals and Whole-Grain Cereal Products. *Journal of Agricultural and Food Chemistry*, 56, 7236-7242.
- Kyrø, C., Skeie, G., Dragsted, L. O., Christensen, J., Overvad, K., Hallmans, G., Johansson, I., Lund, E., Slimani, N., Johnsen, N. F., Halkjaer, J., Tjønneland, A. & Olsen, A. (2011). Intake of whole grains in Scandinavia is associated with healthy lifestyle, socio-economic and dietary factors. *Public Health Nutrition*, 14, 1787-95.
- Kyrø, C., Skeie, G., Dragsted, L. O., Christensen, J., Overvad, K., Hallmans, G., Johansson, I., Lund, E., Slimani, N. & Johnsen, N. F. (2012). Intake of whole grain in Scandinavia: intake, sources and compliance with new national recommendations. *Scandinavian Journal of Public Health*, 40, 76-84.
- Kyrø, C., Skeie, G., Loft, S., Landberg, R., Christensen, J., Lund, E., Nilsson, L. M., Palmqvist, R., Tjønneland, A. & Olsen, A. (2013). Intake of whole grains from different cereal and food sources and incidence of colorectal cancer in the Scandinavian HELGA cohort. *Cancer Causes & Control*, 24, 1363-1374.
- Kyrø, C., Olsen, A., Bueno-de-Mesquita, H. B., Skeie, G., Loft, S., Åman, P., Leenders, M., Dik, V. K., Siersema, P. D., Pischon, T., Christensen, J., Overvad, K., Boutron-Ruault, M.-C., Fagherazzi, G., Cottet, V., Kühn, T., Chang-Claude, J., Boeing, H., Trichopoulou, A., Naska, A., Oikonomidou, D., Masala, G., Pala, V., Tumino, R., Vineis, P., Mattiello, A., Peeters, P. H., Bakken, T., Weiderpass, E., Åsli, L. A., Sánchez, S., Jakszyn, P., Sánchez, M.-J., Amiano, P., Huerta, J. M., Barricarte, A., Ljuslinder, I., Palmqvist, R., Khaw, K.-T., Wareham, N., Key, T. J., Travis, R. C., Slimani, N., Freisling, H., Ferrari, P., Gunter, M. J., Murphy, N., Riboli, E., Tjønneland, A. & Landberg, R. (2014a). Plasma alkylresorcinol concentrations, biomarkers of whole-grain wheat and rye intake, in the European Prospective Investigation into Cancer and Nutrition (EPIC) cohort. *British Journal of Nutrition*, 111, 1881-1890.
- Kyrø, C., Olsen, A., Landberg, R., Skeie, G., Loft, S., Åman, P., Leenders, M., Dik, V. K., Siersema, P. D., Pischon, T., Christensen, J., Overvad, K., Boutron-Ruault, M.-C., Fagherazzi, G., Cottet, V., Kühn, T., Chang-Claude, J., Boeing, H., Trichopoulou, A., Bamia, C., Trichopoulos, D., Palli, D., Krogh, V., Tumino, R., Vineis, P., Panico, S., Peeters, P. H., Weiderpass, E., Bakken, T., Åsli, L. A., Argüelles, M., Jakszyn, P., Sánchez, M.-J., Amiano, P., Huerta, J. M., Barricarte, A., Ljuslinder, I., Palmqvist, R., Khaw, K.-T., Wareham, N., Key, T. J., Travis, R. C., Ferrari, P., Freisling, H., Jenab, M., Gunter, M. J., Murphy, N., Riboli, E., Tjonneland, A. & Bueno-de-Mesquita, H. B. (2014b). Plasma Alkylresorcinols, Biomarkers of Whole-Grain Wheat and Rye Intake, and Incidence of Colorectal Cancer. *Journal of the National Cancer Institute*, 106, djt352.
- Laerke, H. N., Arent, S., Dalsgaard, S. & Bach Knudsen, K. E. (2015). Effect of xylanases on ileal viscosity, intestinal fiber modification, and apparent ileal fiber and nutrient digestibility of rye and wheat in growing pigs. *Journal of Animal Science*, 93, 4323-35.
- 74

- Lampe, J. W. (2003). Isoflavonoid and lignan phytoestrogens as dietary biomarkers. *The Journal of Nutrition*, 133, 956S-964S.
- Landberg, R., Kamal-Eldin, A., Andersson, R. & Åman, P. (2006a). Alkylresorcinol Content and Homologue Composition in Durum Wheat (Triticum durum) Kernels and Pasta Products. *Journal of Agricultural and Food Chemistry*, 54, 3012-3014.
- Landberg, R., Linko, A.-M., Kamal-Eldin, A., Vessby, B., Adlercreutz, H. & Åman, P. (2006b). Human Plasma Kinetics and Relative Bioavailability of Alkylresorcinols after Intake of Rye Bran. *The Journal of Nutrition*, 136, 2760-2765.
- Landberg, R., Kamal-Eldin, A., Andersson, A., Vessby, B. & Åman, P. (2008a). Alkylresorcinols as biomarkers of whole-grain wheat and rye intake: plasma concentration and intake estimated from dietary records. *The American Journal of Clinical Nutrition*, 87, 832-838.
- Landberg, R., Kamal-Eldin, A., Salmenkallio-Marttila, M., Rouau, X. & Åman, P. (2008b). Localization of alkylresorcinols in wheat, rye and barley kernels. *Journal of Cereal Science*, 48, 401-406.
- Landberg, R., Åman, P., Friberg, L. E., Vessby, B., Adlercreutz, H. & Kamal-Eldin, A. (2009a). Dose response of whole-grain biomarkers: alkylresorcinols in human plasma and their metabolites in urine in relation to intake. *The American Journal of Clinical Nutrition*, 89, 290-296.
- Landberg, R., Åman, P. & Kamal-Eldin, A. (2009b). A rapid gas chromatography-mass spectrometry method for quantification of alkylresorcinols in human plasma. *Analytical Biochemistry*, 385, 7-12.
- Landberg, R., Kamal-Eldin, A., Andersson, S. O., Johansson, J. E., Zhang, J. X., Hallmans, G. & Åman, P. (2009c). Reproducibility of plasma alkylresorcinols during a 6-week rye intervention study in men with prostate cancer. *The Journal of Nutrition*, 139, 975-80.
- Landberg, R., Kamal-Eldin, A., Åman, P., Christensen, J., Overvad, K., Tjønneland, A. & Olsen, A. (2011). Determinants of plasma alkylresorcinol concentration in Danish post-menopausal women. *European Journal of Clinical Nutrition*, 65, 94-101.
- Landberg, R., Åman, P., Hallmans, G. & Johansson, I. (2013). Long-term reproducibility of plasma alkylresorcinols as biomarkers of whole-grain wheat and rye intake within Northern Sweden Health and Disease Study Cohort. *European Journal of Clinical Nutrition*, 67, 259.
- Landberg, R., Marklund, M., Kamal-Eldin, A. & Åman, P. (2014). An update on alkylresorcinols Occurrence, bioavailability, bioactivity and utility as biomarkers. *Journal of Functional Foods*, 7, 77-89.
- Larsson, S. C., Giovannucci, E. & Wolk, A. (2005). Diabetes and Colorectal Cancer Incidence in the Cohort of Swedish Men. *Diabetes Care*, 28, 1805-1807.
- Ley, C. J., Lees, B. & Stevenson, J. C. (1992). Sex- and menopause-associated changes in body-fat distribution. *The American Journal of Clinical Nutrition*, 55, 950-4.
- Lichtenstein, A. H., Appel, L. J., Brands, M., Carnethon, M., Daniels, S., Franch, H. A., Franklin, B., Kris-Etherton, P., Harris, W. S. & Howard, B. (2006). Diet and lifestyle recommendations revision 2006. *Circulation*, 114, 82-96.
- Linko-Parvinen, A.-M., Landberg, R., Tikkanen, M. J., Adlercreutz, H. & Peñalvo, J. L. (2007). Alkylresorcinols from Whole-Grain Wheat and Rye Are Transported in Human Plasma Lipoproteins. *The Journal of Nutrition*, 137, 1137-1142.
- Linko, A.-M., Juntunen, K. S., Mykkänen, H. M. & Adlercreutz, H. (2005). Whole-Grain Rye Bread Consumption by Women Correlates with Plasma Alkylresorcinols and Increases Their Concentration Compared with Low-Fiber Wheat Bread. *The Journal of Nutrition*, 135, 580-583.
- Linko, A. M. & Adlercreutz, H. (2005). Whole-grain rye and wheat alkylresorcinols are incorporated into human erythrocyte membranes. *British Journal of Nutrition*, 93, 11-3.
- Liu, B., Wang, Y., Melana, S. M., Pelisson, I., Najfeld, V., Holland, J. F. & Pogo, B. G. (2001). Identification of a proviral structure in human breast cancer. *Cancer Research*, 61, 1754-9.
- Liu, R. H. (2007). Whole grain phytochemicals and health. *Journal of Cereal Science*, 46, 207-219.
- Liu, S., Stampfer, M. J., Hu, F. B., Giovannucci, E., Rimm, E., Manson, J. E., Hennekens, C. H. & Willett, W. C. (1999). Whole-grain consumption and risk of coronary heart disease: results from the Nurses' Health Study. *The American Journal of Clinical Nutrition*, 70, 412-9.
- Liu, S., Manson, J. E., Stampfer, M. J., Rexrode, K. M., Hu, F. B., Rimm, E. B. & Willett, W. C. (2000). Whole grain consumption and risk of ischemic stroke in women: A prospective study. JAMA, 284, 1534-40.
- Ma, J., Ross, A. B., Shea, M. K., Bruce, S. J., Jacques, P. F., Saltzman, E., Lichtenstein, A. H., Booth, S. L. & McKeown, N. M. (2012). Plasma Alkylresorcinols, Biomarkers of Whole-Grain Intake, Are Related to Lower BMI in Older Adults. *The Journal of Nutrition*, 142, 1859-1864.

- Magnusdottir, O. K., Landberg, R., Gunnarsdottir, I., Cloetens, L., Akesson, B., Onning, G., Jonsdottir, S. E., Rosqvist, F., Schwab, U., Herzig, K. H., Savolainen, M. J., Brader, L., Hermansen, K., Kolehmainen, M., Poutanen, K., Uusitupa, M., Thorsdottir, I. & Riserus, U. (2013). Plasma alkylresorcinols reflect important whole-grain components of a healthy Nordic diet. *The Journal of Nutrition*, 143, 1383-90.
- Magnusdottir, O. K., Landberg, R., Gunnarsdottir, I., Cloetens, L., Åkesson, B., Önning, G., Jonsdottir, S. E., Rosqvist, F., Schwab, U. & Herzig, K.-H. (2014a). Plasma alkylresorcinols C17: 0/C21: 0 ratio, a biomarker of relative whole-grain rye intake, is associated to insulin sensitivity: a randomized study. *European Journal of Clinical Nutrition*, 68, 453.
- Magnusdottir, O. K., Landberg, R., Gunnarsdottir, I., Cloetens, L., Åkesson, B., Rosqvist, F., Schwab, U., Herzig, K.-H., Hukkanen, J. & Savolainen, M. J. (2014b). Whole grain rye intake, reflected by a biomarker, is associated with favorable blood lipid outcomes in subjects with the metabolic syndrome-a randomized study. *PLoS One*, 9, e110827.
- Magnusdottir, O. K., Landberg, R., Gunnarsdottir, I., Cloetens, L., Akesson, B., Rosqvist, F., Schwab, U., Herzig, K. H., Hukkanen, J., Savolainen, M. J., Brader, L., Hermansen, K., Kolehmainen, M., Poutanen, K., Uusitupa, M., Riserus, U. & Thorsdottir, I. (2014c). Whole grain rye intake, reflected by a biomarker, is associated with favorable blood lipid outcomes in subjects with the metabolic syndrome--a randomized study. *PLoS One*, 9, e110827.
- Mann, K. D., Pearce, M. S., McKevith, B., Thielecke, F. & Seal, C. J. (2015). Low whole grain intake in the UK: results from the National Diet and Nutrition Survey rolling programme 2008–11. *The British Journal of Nutrition*, 113, 1643-1651.
- Marklund, M., Landberg, R., Andersson, A., Åman, P. & Kamal-Eldin, A. (2013). Alkylresorcinol metabolites in urine correlate with the intake of whole grains and cereal fibre in free-living Swedish adults. *British Journal of Nutrition*, 109, 129-136.
- Marklund, M., Magnusdottir, O. K., Rosqvist, F., Cloetens, L., Landberg, R., Kolehmainen, M., Brader, L., Hermansen, K., Poutanen, K. S., Herzig, K.-H., Hukkanen, J., Savolainen, M. J., Dragsted, L. O., Schwab, U., Paananen, J., Uusitupa, M., Åkesson, B., Thorsdottir, I. & Risérus, U. (2014a). A Dietary Biomarker Approach Captures Compliance and Cardiometabolic Effects of a Healthy Nordic Diet in Individuals with Metabolic Syndrome. *The Journal of Nutrition*, 144, 1642-1649.
- Marklund, M., Strömberg, E. A., Laerke, H. N., Knudsen, K. E., Kamal-Eldin, A., Hooker, A. C. & Landberg, R. (2014b). Simultaneous pharmacokinetic modeling of alkylresorcinols and their main metabolites indicates dual absorption mechanisms and enterohepatic elimination in humans. *The Journal of Nutrition*, 144, 1674-80.
- Masson, L. F., McNeill, G., Tomany, J. O., Simpson, J. A., Peace, H. S., Wei, L., Grubb, D. A. & Bolton-Smith, C. (2007). Statistical approaches for assessing the relative validity of a foodfrequency questionnaire: use of correlation coefficients and the kappa statistic. *Public Health Nutrition*, 6, 313-321.
- McKeown, N. M., Meigs, J. B., Liu, S., Wilson, P. W. & Jacques, P. F. (2002). Whole-grain intake is favorably associated with metabolic risk factors for type 2 diabetes and cardiovascular disease in the Framingham Offspring Study. *The American Journal of Clinical Nutrition*, 76, 390-398.
- McKeown, N. M., Hruby, A., Landberg, R., Herrington, D. M. & Lichtenstein, A. H. (2016a). Plasma alkylresorcinols, biomarkers of whole-grain intake, are not associated with progression of coronary artery atherosclerosis in postmenopausal women with coronary artery disease. *Public Health Nutrition*, 19, 326-331.
- McKeown, N. M., Marklund, M., Ma, J., Ross, A. B., Lichtenstein, A. H., Livingston, K. A., Jacques, P. F., Rasmussen, H. M., Blumberg, J. B. & Chen, C.-Y. O. (2016b). Comparison of plasma alkylresorcinols (AR) and urinary AR metabolites as biomarkers of compliance in a short-term, whole-grain intervention study. *European Journal of Nutrition*, 55, 1235-1244.
- McPherson, K., Steel, C. M. & Dixon, J. M. (2000). Breast cancer—epidemiology, risk factors, and genetics. *BMJ* : *British Medical Journal*, 321, 624-628.
- Melanson, K. J., Angelopoulos, T. J., Nguyen, V. T., Martini, M., Zukley, L., Lowndes, J., Dube, T. J., Fiutem, J. J., Yount, B. W. & Rippe, J. M. (2006). Consumption of Whole-Grain Cereals during Weight Loss: Effects on Dietary Quality, Dietary Fiber, Magnesium, Vitamin B-6, and Obesity. *Journal of the American Dietetic Association*, 106, 1380-1388.
- Mellen, P. B., Walsh, T. F. & Herrington, D. M. (2008). Whole grain intake and cardiovascular disease: a meta-analysis. *Nutrition, Metabolism and Cardiovascular Diseases*, 18, 283-290.

- Mendis, S., Puska, P. & Norrving, B. 2011. Global atlas on cardiovascular disease prevention and control, WHO.
- Menzel, C., Kamal-Eldin, A., Marklund, M., Andersson, A., Åman, P. & Landberg, R. (2012). Alkylresorcinols in Swedish cereal food products. *Journal of Food Composition and Analysis*, 28, 119-125.
- Meyer, K. A., Kushi, L. H., Jacobs, D. R., Slavin, J., Sellers, T. A. & Folsom, A. R. (2000). Carbohydrates, dietary fiber, and incident type 2 diabetes in older women. *The American Journal of Clinical Nutrition*, 71, 921-930.
- Mizrahi, A., Knekt, P., Montonen, J., Laaksonen, M. A., Heliövaara, M. & Järvinen, R. (2009). Plant foods and the risk of cerebrovascular diseases: a potential protection of fruit consumption. *British Journal of Nutrition*, 102, 1075-1083.
- Montonen, J., Knekt, P., Järvinen, R., Aromaa, A. & Reunanen, A. (2003). Whole-grain and fiber intake and the incidence of type 2 diabetes. *The American Journal of Clinical Nutrition*, 77, 622-629.
- Montonen, J., Landberg, R., Kamal-Eldin, A., Åman, P., Knueppel, S., Boeing, H. & Pischon, T. (2010). Reliability of fasting plasma alkylresorcinol concentrations measured 4 months apart. *European Journal of Clinical Nutrition*, 64, 698-703.
- Montonen, J., Boeing, H., Fritsche, A., Schleicher, E., Joost, H.-G., Schulze, M. B., Steffen, A. & Pischon, T. (2013). Consumption of red meat and whole-grain bread in relation to biomarkers of obesity, inflammation, glucose metabolism and oxidative stress. *European Journal of Nutrition*, 52, 337-345.
- Moruisi, K. G., Oosthuizen, W. & Opperman, A. M. (2006). Phytosterols/Stanols Lower Cholesterol Concentrations in Familial Hypercholesterolemic Subjects: A Systematic Review with Meta-Analysis. *Journal of the American College of Nutrition*, 25, 41-48.
- Mourouti, N., Kontogianni, M. D., Papavagelis, C., Psaltopoulou, T., Kapetanstrataki, M. G., Plytzanopoulou, P., Vassilakou, T., Malamos, N., Linos, A. & Panagiotakos, D. B. (2016). Whole Grain Consumption and Breast Cancer: A Case-Control Study in Women. *Journal of the American College of Nutrition*, 35, 143-149.
- Nicodemus, K. K., Jacobs, D. R. & Folsom, A. R. (2001). Whole and refined grain intake and risk of incident postmenopausal breast cancer (United States). *Cancer Causes & Control*, 12, 917-925.
- Nilsson, A. C., Ostman, E. M., Granfeldt, Y. & Bjorck, I. M. (2008). Effect of cereal test breakfasts differing in glycemic index and content of indigestible carbohydrates on daylong glucose tolerance in healthy subjects. *The American Journal of Clinical Nutrition*, 87, 645-54.
- Nilsson, M., Åman, P., Härkönen, H., Hallmans, G., Knudsen, K. E. B., Mazur, W. & Adlercreutz, H. (1997). Content of nutrients and lignans in roller milled fractions of rye. *Journal of the Science of Food and Agriculture*, 73, 143-148.
- Nurmi, T., Nyström, L., Edelmann, M., Lampi, A.-M. & Piironen, V. (2008). Phytosterols in Wheat Genotypes in the HEALTHGRAIN Diversity Screen. *Journal of Agricultural and Food Chemistry*, 56, 9710-9715.
- Nurmi, T., Mursu, J., Peñalvo, J. L., Poulsen, H. E. & Voutilainen, S. (2009). Dietary intake and urinary excretion of lignans in Finnish men. *British Journal of Nutrition*, 103, 677-685.
- Nybacka, S., Lindroos, A. K., Wirfält, E., Leanderson, P., Landberg, R., Ericson, U., Larsson, I., Lemming, E. W., Bergström, G. & Hedblad, B. (2016). Carotenoids and alkylresorcinols as objective biomarkers of diet quality when assessing the validity of a web-based food record tool and a food frequency questionnaire in a middle-aged population. *BMC Nutrition*, 2, 53.
- Nyström, L., Lampi, A.-M., Andersson, A. A. M., Kamal-Eldin, A., Gebruers, K., Courtin, C. M., Delcour, J. A., Li, L., Ward, J. L., Fraś, A., Boros, D., Rakszegi, M., Bedő, Z., Shewry, P. R. & Piironen, V. (2008). Phytochemicals and Dietary Fiber Components in Rye Varieties in the HEALTHGRAIN Diversity Screen. *Journal of Agricultural and Food Chemistry*, 56, 9758-9766.
- O'Neil, C. E., Keast, D. R., Fulgoni, V. L. & Nicklas, T. A. (2012). Food Sources of Energy and Nutrients among Adults in the US: NHANES 2003–2006. *Nutrients*, 4, 2097-2120.
- Ocke, M. C., Bueno-de-Mesquita, H. B., Pols, M. A., Smit, H. A., van Staveren, W. A. & Kromhout, D. (1997). The Dutch EPIC food frequency questionnaire. II. Relative validity and reproducibility for nutrients. *International Journal of Epidemiology*, 26, S49.
- Ocke, M. C., Larranaga, N., Grioni, S., van den Berg, S. W., Ferrari, P., Salvini, S., Benetou, V., Linseisen, J., Wirfalt, E., Rinaldi, S., Jenab, M., Halkjaer, J., Jakobsen, M. U., Niravong, M., Clavel-Chapelon, F., Kaaks, R., Bergmann, M., Moutsiou, E., Trichopoulou, A., Lauria, C.,

Sacerdote, C., Bueno-de-Mesquita, H. B., Peeters, P. H., Hjartaker, A., Parr, C. L., Tormo, M. J., Sanchez, M. J., Manjer, J., Hellstrom, V., Mulligan, A., Spencer, E. A., Riboli, E., Bingham, S. & Slimani, N. (2009). Energy intake and sources of energy intake in the European Prospective Investigation into Cancer and Nutrition. *European Journal of Clinical Nutrition*, 63 Suppl 4, S3-15.

- Olsen, A., Knudsen, K. E., Thomsen, B. L., Loft, S., Stripp, C., Overvad, K., Moller, S. & Tjønneland, A. (2004). Plasma enterolactone and breast cancer incidence by estrogen receptor status. *Cancer Epidemiology, Biomarkers & Prevention*, 13, 2084-9.
- Olsen, A., Landberg, R., Åman, P., Kamal-Eldin, A., Christensen, J., Johnsen, N. F., Overvad, K. & Tjønneland, A. (2010). Plasma levels of alkylresorcinols and incidence of endometrial cancer. *European Journal of Cancer Prevention*, 19, 73-77.
- Oskarsson, A. & Ohlsson Andersson, Å. (2016). Suppressed Sex Hormone Biosynthesis by Alkylresorcinols: A Possible Link to Chemoprevention. *Nutrition and Cancer*, 68, 978-987.
- Ostlund, R. E. & Lin, X. (2006). Regulation of cholesterol absorption by phytosterols. *Current Atherosclerosis Reports*, 8, 487-491.
- Overvad, K., Tjønneland, A., Haraldsdottir, J., Ewertz, M. & Jensen, O. M. (1991). Development of a semiquantitative food frequency questionnaire to assess food, energy and nutrient intake in Denmark. *International Journal of Epidemiology*, 20, 900-5.
- Park, Y., Brinton, L. A., Subar, A. F., Hollenbeck, A. & Schatzkin, A. (2009). Dietary fiber intake and risk of breast cancer in postmenopausal women: the National Institutes of Health–AARP Diet and Health Study. *The American Journal of Clinical Nutrition*, 90, 664-671.
- Petrek, J. A., Hudgins, L. C., Ho, M., Bajorunas, D. R. & Hirsch, J. (1997). Fatty acid composition of adipose tissue, an indication of dietary fatty acids, and breast cancer prognosis. *Journal of Clinical Oncology*, 15, 1377-1384.
- Pettersson, D. & Åman, P. (1988). Effects of enzyme supplementation of diets based on wheat, rye or triticale on their productive value for broiler chickens. *Animal Feed Science and Technology*, 20, 313-324.
- Pogo, B. G., Holland, J. F. & Levine, P. H. (2010). Human mammary tumor virus in inflammatory breast cancer. *Cancer*, 116, 2741-4.
- Prentice, R. L. (1986). A Case-Cohort Design for Epidemiologic Cohort Studies and Disease Prevention Trials. *Biometrika*, 73, 1-11.
- Prentice, R. L., Sugar, E., Wang, C., Neuhouser, M. & Patterson, R. (2002). Research strategies and the use of nutrient biomarkers in studies of diet and chronic disease. *Public Health Nutrition*, 5, 977-984.
- Qi, L., van Dam, R. M., Liu, S., Franz, M., Mantzoros, C. & Hu, F. B. (2006). Whole-Grain, Bran, and Cereal Fiber Intakes and Markers of Systemic Inflammation in Diabetic Women. *Diabetes Care*, 29, 207-211.
- Raaschou-Nielsen, O., Pavuk, M., Leblanc, A., Dumas, P., Philippe Weber, J., Olsen, A., Tjønneland, A., Overvad, K. & Olsen, J. H. (2005). Adipose organochlorine concentrations and risk of breast cancer among postmenopausal Danish women. *Cancer Epidemiology, Biomarkers & Prevention*, 14, 67-74.
- Rappaport, S. M., Barupal, D. K., Wishart, D., Vineis, P. & Scalbert, A. (2014). The blood exposome and its role in discovering causes of disease. *Environmental Health Perspectives*, 122, 769.
- Rautiainen, S., Levitan, E. B., Orsini, N., Åkesson, A., Morgenstern, R., Mittleman, M. A. & Wolk, A. (2012). Total Antioxidant Capacity from Diet and Risk of Myocardial Infarction: A Prospective Cohort of Women. *The American Journal of Medicine*, 125, 974-980.
- Ripsin, C. M., Keenan, J. M., Jacobs, D. R., Jr., Elmer, P. J., Welch, R. R., Van Horn, L., Liu, K., Turnbull, W. H., Thye, F. W., Kestin, M. & et al. (1992). Oat products and lipid lowering. A meta-analysis. *Jama*, 267, 3317-25.
- Rosén, L. A., Östman, E. M. & Björck, I. M. (2011). Effects of cereal breakfasts on postprandial glucose, appetite regulation and voluntary energy intake at a subsequent standardized lunch; focusing on rye products. *Nutrition Journal*, 10, 7.
- Ross, A. B., Kamal-Eldin, A., Lundin, E. A., Zhang, J. X., Hallmans, G. & Åman, P. (2003a). Cereal alkylresorcinols are absorbed by humans. *The Journal of Nutrition*, 133, 2222-4.
- Ross, A. B., Shepherd, M. J., Bach Knudsen, K. E., Glitso, L. V., Bowey, E., Phillips, J., Rowland, I., Guo, Z. X., Massy, D. J., Åman, P. & Kamal-Eldin, A. (2003b). Absorption of dietary alkylresorcinols in ileal-cannulated pigs and rats. *British Journal of Nutrition*, 90, 787-94.

- Ross, A. B., Shepherd, M. J., Schupphaus, M., Sinclair, V., Alfaro, B., Kamal-Eldin, A. & Åman, P. (2003c). Alkylresorcinols in cereals and cereal products. *Journal of Agricultural and Food Chemistry*, 51, 4111-8.
- Ross, A. B., Åman, P., Andersson, R. & Kamal-Eldin, A. (2004a). Chromatographic analysis of alkylresorcinols and their metabolites. *Journal of Chromatography A*, 1054, 157-164.
- Ross, A. B., Åman, P. & Kamal-Eldin, A. (2004b). Identification of cereal alkylresorcinol metabolites in human urine—potential biomarkers of wholegrain wheat and rye intake. *Journal of Chromatography B*, 809, 125-130.
- Ross, A. B., Chen, Y., Frank, J., Swanson, J. E., Parker, R. S., Kozubek, A., Lundh, T., Vessby, B., Åman, P. & Kamal-Eldin, A. (2004c). Cereal Alkylresorcinols Elevate γ-Tocopherol Levels in Rats and Inhibit γ-Tocopherol Metabolism In Vitro. *The Journal of Nutrition*, 134, 506-510.
- Ross, A. B., Kamal-Eldin, A. & Åman, P. (2004d). Dietary Alkylresorcinols: absorption, bioactivities, and possible use as biomarkers of whole-grain wheat-and rye-rich foods. *Nutrition Reviews*, 62, 81-95.
- Ross, A. B., Becker, W., Chen, Y., Kamal-Eldin, A. & Åman, P. (2007). Intake of alkylresorcinols from wheat and rye in the United Kingdom and Sweden. *British Journal of Nutrition*, 94, 496-499.
- Ross, A. B., Pineau, N., Kochhar, S., Bourgeois, A., Beaumont, M. & Decarli, B. (2009). Validation of a FFQ for estimating whole-grain cereal food intake. *British Journal of Nutrition*, 102, 1547-1551.
- Ross, A. B., Bruce, S. J., Blondel-Lubrano, A., Oguey-Araymon, S., Beaumont, M., Bourgeois, A., Nielsen-Moennoz, C., Vigo, M., Fay, L. B., Kochhar, S., Bibiloni, R., Pittet, A. C., Emady-Azar, S., Grathwohl, D. & Rezzi, S. (2011). A whole-grain cereal-rich diet increases plasma betaine, and tends to decrease total and LDL-cholesterol compared with a refined-grain diet in healthy subjects. *British Journal of Nutrition*, 105, 1492-502.
- Ross, A. B. (2012). Present Status and Perspectives on the Use of Alkylresorcinols as Biomarkers of Wholegrain Wheat and Rye Intake. *Journal of Nutrition and Metabolism*, 2012, 462967.
- Ross, A. B., Bourgeois, A., Macharia, H. N. u., Kochhar, S., Jebb, S. A., Brownlee, I. A. & Seal, C. J. (2012). Plasma alkylresorcinols as a biomarker of whole-grain food consumption in a large population: results from the WHOLEheart Intervention Study. *The American Journal of Clinical Nutrition*, 95, 204-211.
- Ross, A. B., Svelander, C., Karlsson, G. & Savolainen, O. I. (2017a). Identification and quantification of even and odd chained 5-n alkylresorcinols, branched chain-alkylresorcinols and methylalkylresorcinols in Quinoa (Chenopodium quinoa). *Food Chemistry*, 220, 344-351.
- Ross, A. B., van der Kamp, J.-W., King, R., Lê, K.-A., Mejborn, H., Seal, C. J. & Thielecke, F. (2017b). Perspective: A Definition for Whole-Grain Food Products—Recommendations from the Healthgrain Forum. Advances in Nutrition: An International Review Journal, 8, 525-531.
- Rugo, H. S., Rumble, R. B., Macrae, E., Barton, D. L., Connolly, H. K., Dickler, M. N., Fallowfield, L., Fowble, B., Ingle, J. N., Jahanzeb, M., Johnston, S. R. D., Korde, L. A., Khatcheressian, J. L., Mehta, R. S., Muss, H. B. & Burstein, H. J. (2016). Endocrine Therapy for Hormone Receptor–Positive Metastatic Breast Cancer: American Society of Clinical Oncology Guideline. *Journal of Clinical Oncology*, 34, 3069-3103.
- Saastamoinen, M., Plaami, S. & Kumpulainen, J. (1989). Pentosan and β-glucan content of finnish winter rye varieties as compared with rye of six other countries. *Journal of Cereal Science*, 10, 199-207.
- Sahyoun, N. R., Jacques, P. F., Zhang, X. L., Juan, W. & McKeown, N. M. (2006). Whole-grain intake is inversely associated with the metabolic syndrome and mortality in older adults. *The American Journal of Clinical Nutrition*, 83, 124-131.
- Salmerón, J., Ascherio, A., Rimm, E. B., Colditz, G. A., Spiegelman, D., Jenkins, D. J., Stampfer, M. J., Wing, A. L. & Willett, W. C. (1997). Dietary Fiber, Glycemic Load, and Risk of NIDDM in Men. *Diabetes Care*, 20, 545-550.
- Schectman, G., Byrd, J. C. & Gruchow, H. W. (1989). The influence of smoking on vitamin C status in adults. American Journal of Public Health, 79, 158-162.
- Schmidt, J. A., Gorst-Rasmussen, A., Nystrom, P. W., Christensen, J. H., Schmidt, E. B., Dethlefsen, C., Tjønneland, A., Overvad, K. & Dahm, C. C. (2014). Baseline patterns of adipose tissue fatty acids and long-term risk of breast cancer: a case-cohort study in the Danish cohort Diet, Cancer and Health. *European Journal of Clinical Nutrition*, 68, 1088-1094.
- Schoeller, D. A. & van Santen, E. (1982). Measurement of energy expenditure in humans by doubly labeled water method. *Journal of Applied Physiology*, 53, 955-959.

- Schoeller, D. A., Ravussin, E., Schutz, Y., Acheson, K. J., Baertschi, P. & Jequier, E. (1986). Energy expenditure by doubly labeled water: validation in humans and proposed calculation. *American Journal of Physiology - Regulatory, Integrative and Comparative Physiology*, 250, R823-R830.
- Seitz, L. M. (1992). Identification of 5-(2-oxoalkyl) resorcinols ang 5-(2-oxoalkenyl) resorcinols in wheat and rye grains. *Journal of Agricultural and Food Chemistry*, 40, 1541-1546.
- Shewry, P. R., Piironen, V., Lampi, A. M., Edelmann, M., Kariluoto, S., Nurmi, T., Fernandez-Orozco, R., Andersson, A. A., Åman, P., Fras, A., Boros, D., Gebruers, K., Dornez, E., Courtin, C. M., Delcour, J. A., Ravel, C., Charmet, G., Rakszegi, M., Bedo, Z. & Ward, J. L. (2010). Effects of genotype and environment on the content and composition of phytochemicals and dietary fiber components in rye in the HEALTHGRAIN diversity screen. *Journal of Agricultural and Food Chemistry*, 58, 9372-83.
- Simon, E., Gariepy, J., Cogny, A., Moatti, N., Simon, A. & Paul, J.-L. (2001). Erythrocyte, but not plasma, vitamin E concentration is associated with carotid intima-media thickening in asymptomatic men at risk for cardiovascular disease. *Atherosclerosis*, 159, 193-200.
- Slavin, J. (2003). Why whole grains are protective: biological mechanisms. *Proceedings of the Nutrition Society*, 62, 129-134.
- Slavin, J., Tucker, M., Harriman, C. & Jonnalagadda, S. S. (2016). Whole grains: definition, dietary recommendations, and health benefits. *Cereal Chemistry*, 93, 209-216.
- Slavin, J. L., Martini, M. C., Jacobs, D. R. & Marquart, L. (1999). Plausible mechanisms for the protectiveness of whole grains. *The American Journal of Clinical Nutrition*, 70, 459s-463s.
- Slavin, J. L. (2000). Mechanisms for the Impact of Whole Grain Foods on Cancer Risk. *Journal of the American College of Nutrition*, 19, 300S-307S.
- Söderholm, P. P., Koskela, A. H., Lundin, J. E., Tikkanen, M. J. & Adlercreutz, H. C. (2009). Plasma pharmacokinetics of alkylresorcinol metabolites: new candidate biomarkers for whole-grain rye and wheat intake. *The American Journal of Clinical Nutrition*, 90, 1167-71.
- Söderholm, P. P., Lundin, J. E., Koskela, A. H., Tikkanen, M. J. & Adlercreutz, H. C. (2011). Pharmacokinetics of alkylresorcinol metabolites in human urine. *British Journal of Nutrition*, 106, 1040-4.
- Steffen, L. M., Jacobs, D. R., Jr., Stevens, J., Shahar, E., Carithers, T. & Folsom, A. R. (2003). Associations of whole-grain, refined-grain, and fruit and vegetable consumption with risks of all-cause mortality and incident coronary artery disease and ischemic stroke: the Atherosclerosis Risk in Communities (ARIC) Study. *The American Journal of Clinical Nutrition*, 78, 383-90.
- Stewart, B. & Wild, C. P. (2014). World cancer report 2014.
- Strawford, A., Antelo, F., Christiansen, M. & Hellerstein, M. K. (2004). Adipose tissue triglyceride turnover, de novo lipogenesis, and cell proliferation in humans measured with ²H₂O. *American Journal of Physiology-Endocrinology and Metabolism*, 286, E577-88.
- Strimbu, K. & Tavel, J. A. (2010). What are biomarkers? Current Opinion in HIV and AIDS, 5, 463.
- Suzuki, R., Rylander-Rudqvist, T., Ye, W., Saji, S., Adlercreutz, H. & Wolk, A. (2008). Dietary fiber intake and risk of postmenopausal breast cancer defined by estrogen and progesterone receptor status—A prospective cohort study among Swedish women. *International Journal* of Cancer, 122, 403-412.
- Tasevska, N., Runswick, S. A., McTaggart, A. & Bingham, S. A. (2005). Urinary sucrose and fructose as biomarkers for sugar consumption. *Cancer Epidemiology, Biomarkers & Prevention*, 14, 1287-94.
- Terry, P., Jain, M., Miller, A. B., Howe, G. R. & Rohan, T. E. (2002). No association among total dietary fiber, fiber fractions, and risk of breast cancer. *Cancer Epidemiology, Biomarkers & Prevention*, 11, 1507-8.
- Thomas, L. D., Michaelsson, K., Julin, B., Wolk, A. & Akesson, A. (2011). Dietary cadmium exposure and fracture incidence among men: a population-based prospective cohort study. *Journal of Bone and Mineral Research*, 26, 1601-8.
- Thompson, F. E. & Subar, A. F. (2008). Dietary assessment methodology. Nutrition in the Prevention and Treatment of Disease, 2, 3-39.
- Tighe, P., Duthie, G., Vaughan, N., Brittenden, J., Simpson, W. G., Duthie, S., Mutch, W., Wahle, K., Horgan, G. & Thies, F. (2010). Effect of increased consumption of whole-grain foods on blood pressure and other cardiovascular risk markers in healthy middle-aged persons: a randomized controlled trial. *The American Journal of Clinical Nutrition*, 92, 733-740.

- Tjønneland, A., Overvad, K., Haraldsdottir, J., Bang, S., Ewertz, M. & Jensen, O. M. (1991). Validation of a semiquantitative food frequency questionnaire developed in Denmark. *International Journal of Epidemiology*, 20, 906-12.
- Tjønneland, A., Haraldsdottir, J., Övervad, K., Stripp, C., Ewertz, M. & Jensen, O. M. (1992). Influence of individually estimated portion size data on the validity of a semiquantitative food frequency questionnaire. *International Journal of Epidemiology*, 21, 770-7.
- Tjønneland, A., Olsen, A., Boll, K., Stripp, C., Christensen, J., Engholm, G. & Overvad, K. (2007). Study design, exposure variables, and socioeconomic determinants of participation in Diet, Cancer and Health: A population-based prospective cohort study of 57,053 men and women in Denmark. *Scandinavian Journal of Public Health*, 35, 432-441.
- Tłuscik, F., Kupiec, R. & Rakowska, M. (1990). Studies on antinutritive components of the rye grain. II. Balance and metabolism of 5-n-alkylresorcinols in rats. Acta Scientiarum Polonorum Technologia Alimentaria, 16, 119-128.
- Trowell, H. (1972). Ischemic heart disease and dietary fiber. *The American Journal of Clinical Nutrition*, 25, 926-932.
- Turner, N. D. & Lupton, J. R. (2011). Dietary Fiber. Advances in Nutrition: An International Review Journal, 2, 151-152.
- USDA. 2017. National Nutrient Database for Standard Reference, Release 28 [Online]. US Department of Agriculture, Agricultural Research Service, Nutrient Data Laboratory. Available: <u>http://www.ars.usda.gov/ba/bhnrc/ndl</u>. [Accessed 04-07 2017].
- Van Dam, R. & Hunter, D. 2013. Biochemical indicators of dietary intake. In: WILLETT, W. (ed.) Nutritional Epidemiology. Oxford University Press.
- van der Kamp, J. W., Poutanen, K., Seal, C. J. & Richardson, D. P. (2014). The HEALTHGRAIN definition of 'whole grain'. *Food & Nutrition Research*, 58, 10.3402/fnr.v58.22100.
- Wallin, A., Di Giuseppe, D., Burgaz, A., Håkansson, N., Cederholm, T., Michaëlsson, K. & Wolk, A. (2014). Validity of food frequency questionnaire-based estimates of long-term long-chain n-3 polyunsaturated fatty acid intake. *European Journal of Nutrition*, 53, 549-555.
- Wang, J.-B., Fan, J.-H., Dawsey, S. M., Sinha, R., Freedman, N. D., Taylor, P. R., Qiao, Y.-L. & Abnet, C. C. (2016). Dietary components and risk of total, cancer and cardiovascular disease mortality in the Linxian Nutrition Intervention Trials cohort in China. *Scientific Reports*, 6, 22619.
- Warensjö, E., Byberg, L., Melhus, H., Gedeborg, R., Mallmin, H., Wolk, A. & Michaëlsson, K. (2011). Dietary calcium intake and risk of fracture and osteoporosis: prospective longitudinal cohort study. *BMJ*, 342.
- Warner , M. & Gustafsson , J.-A. (2014). On Estrogen, Cholesterol Metabolism, and Breast Cancer. New England Journal of Medicine, 370, 572-573.
- WHO. 2005. Integrated chronic disease prevention and control [Online]. Geneva: WHO. Available: http://www.who.int/chp/about/integrated_cd/en/ [Accessed 04-07 2017].
- WHO 2013. Follow-up to the political declaration of the high-level meeting of the General Assembly on the Prevention and Control of Non-Communicable Diseases. WHA6610: WHO.
- WHO 2014. *Global status report on noncommunicable diseases 2014*, World Health Organization. WHO (2017). WHO methods and data sources for global burden of disease estimates 2000-2015.
 - Global Health Estimates Technical Paper WHO/HIS/HSI/GHE/2017.1. Geneva: Department of Information, Evidence and Research, World Health Organization.
- Wieringa, G. W. 1967. On the occurrence of growth inhibiting substances in rye. Veenman.
- Wierzbicka, R., Zamaratskaia, G., Kamal-Eldin, A. & Landberg, R. (2017). Novel urinary alkylresorcinol metabolites as biomarkers of whole grain intake in free-living Swedish adults. *Molecular Nutrition & Food Research*, 61, 1700015-n/a.
- Willett, W. 2012. Nutritional epidemiology, Oxford University Press.
- Willett, W. C. (2002). Balancing Life-Style and Genomics Research for Disease Prevention. Science, 296, 695-698.
- Willett, W. C., Koplan, J. P., Nugent, R., Dusenbury, C., Puska, P. & Gaziano, T. A. 2006. Prevention of chronic disease by means of diet and lifestyle changes. *In:* DEAN, T. J. J. G. B. A. R. M. G. A. M. C. D. B. E. P. J. A. M. P. M. (ed.) *Disease Control Priorities in Developing Countries (Second Edition)*. The World Bank.
- Witt, P. M., Christensen, J. H., Schmidt, E. B., Dethlefsen, C., Tjønneland, A., Overvad, K. & Ewertz, M. (2009). Marine n-3 polyunsaturated fatty acids in adipose tissue and breast cancer risk: a case–cohort study from Denmark. *Cancer Causes & control*, 20, 1715.

- Wolever, T. M., Tosh, S. M., Gibbs, A. L., Brand-Miller, J., Duncan, A. M., Hart, V., Lamarche, B., Thomson, B. A., Duss, R. & Wood, P. J. (2010). Physicochemical properties of oat betaglucan influence its ability to reduce serum LDL cholesterol in humans: a randomized clinical trial. *The American Journal of Clinical Nutrition*, 92, 723-32.
- Wolk, A., Larsson, S. C., Johansson, J. & Ekman, P. (2006). Long-term fatty fish consumption and renal cell carcinoma incidence in women. JAMA, 296, 1371-1376.
- Wu, H., Flint, A. J., Qi, Q., van Dam, R. M., Sampson, L. A., Rimm, E. B., Holmes, M. D., Willett, W. C., Hu, F. B. & Sun, Q. (2015). Whole Grain Intake and Mortality: Two Large Prospective Studies in U.S. Men and Women. *JAMA internal medicine*, 175, 373-384.
- Ye, E. Q., Chacko, S. A., Chou, E. L., Kugizaki, M. & Liu, S. (2012). Greater whole-grain intake is associated with lower risk of type 2 diabetes, cardiovascular disease, and weight gain. *The Journal of Nutrition*, 142, 1304-1313.
- Yin, Y., Fan, Y., Lin, F., Xu, Y. & Zhang, J. (2015). Nutrient biomarkers and vascular risk factors in subtypes of mild cognitive impairment: A cross-sectional study. *The Journal of Nutrition*, *Health & Aging*, 19, 39-47.
- Zhang, C. X., Ho, S. C., Cheng, S. Z., Chen, Y. M., Fu, J. H. & Lin, F. Y. (2011). Effect of dietary fiber intake on breast cancer risk according to estrogen and progesterone receptor status. *European Journal of Clinical Nutrition*, 65, 929-36.
- Zhu, Y., Shurlknight, K. L., Chen, X. & Sang, S. (2013). Identification and Pharmacokinetics of Novel Alkylresorcinol Metabolites in Human Urine, New Candidate Biomarkers for Whole-Grain Wheat and Rye Intake. *The Journal of Nutrition*.

Acknowledgements

This work was mainly carried out at the former Department of Food Science, SLU, Uppsala, Sweden, with samples and support proved by different Nordic groups from Karolinska Institute, Chalmers University of Technology, University of Eastern Finland, and Danish Cancer Society. I would like to thank all the men and women who participated in these studies and also to express my thanks for financial support from FORMAS, the Swedish Research Council-Medicine, and the Swedish Nutrition Foundation.

Rikard Landberg (main supervisor) – thank you for your support during these five years of my PhD studies. This work would not have started without your insistence on recruiting me to your group, and would not have finished so well without your dedicated help. I really enjoyed the freedom and understanding you provided during this journey of research. Alicja Wolk (co-supervisor) - thank you for conducting the excellent SMC&COSM studies and selflessly sharing your ideas, precious samples and valuable data, which have been collected since the year I was born. Ali Moazzami (co-supervisor) - although the work I am doing is a little far away from your area, I am grateful for your suggestions from time to time. It was so much fun to discuss with you that we almost missed the plane at Aarhus airport. Janicka Nilsson - without your support during these five years, the projects would not have run so smoothly, especially after the move to Chalmers. You showed me how a good lab is organized. It is more fun to work in a lab with everything ready to go. Roger Andersson - thank you for discussions on all kinds of topics, from dietary fiber in cereals, GC-FID, computers in the old days, to SAAB cars. You are always helpful and kind to everyone. Galia Zamaratskaia - I really enjoyed the food you shared, and the nice time we had with all the other LiFT members in Beijing. Carl Brunius – thank you for all the discussions about LC-MS. Anne Kirstine, Kia, Lin, Adila, **Roksana**, Lillie, and Izabela, it has been so nice to work with you in the *Food* and Health group. Many thanks also to Otto Savolainen for all the help during

method development at Chalmers. I would like to thank **Anja Olsen** and **Cecilie Kyrø** for hosting and advising me during the data processing at the Danish Cancer Society Research Center. **Jana Pickova** – thank you for sharing your knowledge about GC-FID and fatty acid synthesis. **Åse Lundh** – thank you for introducing me to the interesting world of milk. Many thanks to **Kristine Koch**, **Lena Dimberg**, **Monika Johansson**, **Annica Andersson**, **Gunnel Fransson**, **Camilla Löfgren**, **Jaana Evander**, **Maggan**, and **Carina** for all the help during the years. **Kerstin Lundström** & **Anders H Karlsson** – thank you for introducing me to the wonderful world of meat science, which inspired me greatly during the development of sample preparation for Paper I.

To my PhD mates: Daniel Johansson, Susanne Djurle, Zhao Xue, Maria Karlsson, Isabella Lee, and Anna Sandberg, thank you for the nice and warm office environment. Sun Li & Huang Siming, Wang Guodong, & Li Yajun, Liu Tong & Zeng Xin, Lu Jing & Wang Pengcheng, Cheng Ken & Sun Xu, Liu Shujing & Huang Zhiqiang, Jin Yunkai & Liu Qinsong, Jiang Hua & Yi Jun, Zhao Ming, Liang Qin, Feng Xinmei, Hu Guozhen and all other friends, thank you for all the parties and hot pots.

致 **吴和平** 与 **李翠瑛**:从牙牙学语到如今独当一面,感谢近三十年来的养 育与支持。感谢 **董天怀** 与 **刘莉** 多年来对女婿的照顾与包容。最后感谢我 的妻子 **董文博**,从签证相遇到结婚,一路走来相知相爱,愿得一人心, 白首不相离。