Predicting Nitrogen Mineralization from Soil Organic Matter - a Chimera?

Anke Herrmann Department of Soil Sciences Uppsala

Doctoral thesis Swedish University of Agricultural Sciences Uppsala 2003

Acta Universitatis Agriculturae Sueciae Agraria 429

ISSN 1401-6249 ISBN 91-576-6468-4 © 2003 Anke Herrmann, Uppsala Tryck: SLU Service/Repro, Uppsala 2003

Abstract

Herrmann, A. 2003. Predicting Nitrogen Mineralization from Soil Organic Matter – a Chimera? Doctoral thesis.

ISSN 1401-6249, ISBN 91-576-6468-4

Predicting nitrogen (N) mineralization from soil organic matter is difficult because N mineralization is affected by several environmental factors, while being the net outcome of concurrent N processes that produce and consume mineral N. One aim of the present thesis was to study the effects of freezing and thawing on carbon (C) and N mineralization. A second aim was to elucidate if, and how, the quantity and quality of organic matter inputs affect N mineralization from the pool of soil organic matter.

C and net N mineralization were determined in soils from the Ultuna Long-Term Soil Organic Matter Experiment exposed to repeated freezing and thawing (temperatures ranging from -5 °C to +5 °C). C, gross and net N mineralization in relation to quantity and quality of organic matter inputs were determined during long-term laboratory incubations at 20 °C. Gross N mineralization rates were estimated using the ¹⁵N isotope dilution technique, which is based on several assumptions. The assumption of 'equilibrium between added and native N' was tested by using a published data set in a dynamic compartmental model.

Freezing and thawing of soils resulted in a flush in C and N mineralization, but the effect was only short-lived. It was concluded that freezing and thawing of soils during late winter and early spring is unlikely to be of importance to crop N availability in spring. Both quantity and quality of organic matter were major determinants of C and gross N mineralization, and these were proportional suggesting that C mineralization may be used as a predictor for gross N mineralization. Preferential use of added N may be a more common occurrence in ¹⁵N isotope dilution studies than hitherto thought and the assumption of 'equilibrium between added and native N' needs therefore critical evaluation. The data analysis presented in this thesis offers a way to estimate the potential effects of preferential use on gross N mineralization rate estimates.

This thesis indicates that studies based on the mechanisms underlying N processes may improve our understanding of the relation between soil organic matter and N mineralization. Further mechanistic studies should therefore be considered in future N research.

Keywords: Decomposition, agricultural soil, microbial biomass, mechanistic approach, freeze-thaw cycle, quantity and quality of soil organic matter, gross N mineralization, ¹⁵N isotope dilution technique, preferential use of added N

Author's address: Anke Herrmann, Department of Soil Sciences, SLU, Box 7014, SE-750 07 Uppsala, Sweden. *E-mail:* Anke.Herrmann@mv.slu.se

Man muss sich einfache Ziele setzen, dann kann man sich komplizierte Umwege erlauben.

Charles deGaulle

Contents

Introduction7Objectives7Background8

Predicting N mineralization from soil organic matter8Mineralization and immobilization turnover in soils9Stabilization of organic matter in soils14

Materials and Methods 19

Soils 19

Importance of freezing and thawing on C and net N mineralization (Paper I)19Long-term addition of different amendments and its impact on...20Testing the assumption of 'equilibrium between and identical behaviour of addedand native N' by using a dynamic compartmental model (Paper III)20Analytical methods21

Results and discussion 22

Importance of freezing and thawing for crop N availability in spring22Long-term addition of different amendments and its impact on C and Nmineralization from soil organic matter24Testing the assumptions in the ¹⁵N isotope dilution technique28Predicting N mineralization from soil organic matter – a chimera?31

Conclusions – Something new under the sun? 34

References 35

Acknowledgments 41

Preface

Papers I-III

The thesis is based on the following papers, which are referred to by their Roman numerals:

- I. Herrmann, A. & Witter, E. 2002. Sources of C and N contributing to the flush in mineralization upon freeze-thaw cycles in soils. *Soil Biology and Biochemistry* 34, 1495-1505.
- II. Herrmann, A. & Witter, E. Gross and net N mineralization from soil organic matter after 45 years of addition of different organic amendments. *Manuscript*.
- III. Herrmann, A., Witter. E. & Kätterer T. An attempt to quantify 'preferential use' in the ¹⁵N isotope dilution technique and its impact on gross N mineralization rates. *Submitted to Soil Biology and Biochemistry*.

Reprints are published with the permission of Elsevier Science Ltd., UK.

Introduction

In agricultural systems, careful management of nitrogen (N) is crucial for plant production and environmental reasons. On the one hand, there is a risk of N deficiency during the growing season that reduces crop yields. On the other hand, N surpluses may cause environmental problems in temperate climates due to nitrate leaching after crop harvest. In ecological farming systems N deficiency is often seen in early spring, which is partially due to low soil temperatures limiting microbial activity and thus N mineralization, i.e. the transformation of organic N into mineral N. One strategy to meet crop N demand in these farming systems is to maximize the stabilization of organic N inputs in the soil organic matter and thereby over time build up the pool of soil organic matter. In such systems, N mineralization from this pool determines the amount of available crop N. But, continuing N mineralization from the large pool of soil organic matter after harvest increases the risk of nitrate leaching during the autumn and winter. In conventional farming systems, mineral N fertilizers are applied in spring to meet crop N demand, but the amount that can be added is limited by the risk of negative environmental effects. Even when mineral fertilizer N is applied. N mineralization from soil organic matter remains an important source for crop N uptake in conventional farming systems. For example, soil organic matter contributed up to 50% of N uptake by spring barley grown on soils receiving 120 kg N fertilizer per ha for maximum yield (McTaggart & Smith, 1993). However, the leaching risk is mainly due to nitrate derived from soil organic matter after harvest (Macdonald et al., 1989), rather than from unused N fertilizer applied in spring. Consequently, predicting N mineralization from soil organic matter is important, in both ecological and conventional farming systems, to meet crop N demand and to reduce nitrate leaching during autumn and winter.

Objectives

The overall aim of the present thesis was to study the mechanisms of carbon (C) and N mineralization, so that prediction of N supply can be improved through use of mechanistic models. My work was therefore underpinned by two main aims. One aim was to study the importance of freezing and thawing on C and N mineralization and how that affects N availability to crops. The working hypothesis was that freezing and thawing during late winter and early spring are important mechanisms in releasing soil organic matter for microbial decomposition. Freeze-thaw cycles combined with low temperatures may make relatively large amounts of soil organic matter available for microbial decomposition in the following spring when soil temperatures increase again. A second aim of the thesis was to elucidate if, and how, the quantity and quality of long-term organic matter input affects N mineralization from the pool of soil organic matter. The working hypothesis was that gross N mineralization is determined by the amount of organically bound N, and that the quality of past organic matter inputs affects the amount of N immobilized in association with soil organic matter undergoing decomposition. Varying amounts of N immobilization

may therefore obscure the relation between net N mineralization and the amount of soil organic matter.

The specific objectives were:

- To study the mechanism by which organic C and N is released due to freezing and thawing.
- To assess the importance of freezing and thawing on N availability for crops in early spring.
- To determine C, gross and net N mineralization in soils differing in quantity and quality of long-term organic matter input and to relate them to quantity and quality of soil organic matter.
- To evaluate the ¹⁵N isotope dilution technique for the estimation of gross N processes.

Background

Virtually all N in soils is present in organic forms. In arable soils in Sweden, for example, on average approximately 8 t N ha⁻¹ is organically bound (Eriksson et al., 1997), while generally less than 100 kg N ha⁻¹ (about 1% of soil organic N) is present in a directly plant-available, i.e. mineral N, form. Soil organic matter encompasses a continuum from very labile to very recalcitrant material, i.e. soil organic matter consists of various heterogeneous pools with different rates of decomposition (Schnitzer, 2000). The term 'quality of soil organic matter' defined in this thesis refers to the C-to-N ratio of the organic material. Mineral N is continuously released from the soil organic matter pool (N mineralization). But predicting N mineralization from soil organic matter is difficult because N mineralization is affected by several environmental factors, while being the net outcome of concurrent N processes that produce and consume mineral N. Water and temperature are thought to be the main environmental factors controlling N mineralization from soil organic matter (e.g. Waksman & Gerretsen, 1931; Jarvis et al., 1996). Their effects on decomposition are well understood and can be quantified, but their inherent uncertainty, *i.e.* the weather over the growing season, makes it difficult to predict N mineralization. Moreover, the processes that substantially contribute to net N mineralization, *i.e.* stabilization of soil organic matter, N supply and removal from the mineral N pool, are understood qualitatively. Quantification of these processes, however, is still one of the greatest challenges in N research.

Predicting N mineralization from soil organic matter

In the past decades, extensive work has been done to seek a reliable method to predict N mineralization from soil organic matter. The variety of methods is vast (biological, chemical or physical methods), but no particular one has dominated. To discuss these methods in detail would go beyond the scope of this thesis and readers seeking an overview of these methods are directed to reviews from *e.g.*

Stanford (1982), Keeney (1982) or Bundy & Meisinger (1994). It has been suggested that mechanistic approaches of N processes may improve our understanding of the relation between soil organic matter and N mineralization (Jarvis *et al.*, 1996; Powlson, 1997).

Mechanistic approaches take the internal N cycle as a starting point where gross N mineralization (N supply) and concurrent N immobilization (N removal from mineral N pool) are two fundamental processes that largely determine net N mineralization. As mentioned above, soil organic matter consists of various heterogeneous pools with different rates of decomposition. Unless the relative distribution of organic matter between these pools is the same in all soils, the total amount of soil organic matter will be a poor predictor for N mineralization. Jansson (1958) divided the soil organic matter pool into an 'active' and 'passive' pool. Mechanistic models (e.g. Jenkinson & Rayner, 1977; Smith et al. 1997; Jansson & Karlberg, 2001; Kätterer & Andrén, 2001) divide soil organic matter into several organic C pools (e.g. organic C from crop residues or manure, microbial biomass C and stabilized soil organic C pool) with different turnover rates and assuming a certain C-to-N ratio for each pool (e.g. Parton et al., 1987; Hansen et al., 1991; Rijtema & Kroes, 1991). Each organic C pool is treated as a homogenous substrate with an explicit turnover rate based on first-order kinetics. The turnover rates are modified by the effects of abiotic factors such as temperature, soil moisture and soil texture using empirical relations. Gross N mineralization is usually estimated from C mineralization, while the C-to-N ratio of the organic matter in the source and sink pools determines whether net N mineralization or net N immobilization occurs. It is difficult to validate these models as the different pools of soil organic matter can usually not be measured directly and are therefore conceptual, rather than real. In contrast, the model of Bosatta & Ågren (1985) and Ågren & Bosatta (1996) considers the decomposition of soil organic matter as a continuum whereby organic matter is assumed to move down a quality scale. However, the mathematics of such an approach is complex. Estimations of gross N mineralization and N immobilization may improve our understanding of the relation between soil organic matter and N mineralization in soils and these rate estimates may be put to use in mechanistic models. The challenge of a mechanistic approach is therefore to be able to quantify and predict gross N mineralization and N immobilization.

Mineralization and immobilization turnover in soils

Soil organic matter is continuously decomposed by a range of soil microorganisms including bacteria, fungi and their predators resulting in release of ammonium (NH_4^+) (mineralization). This may be oxidized to nitrate (NO_3^-) by bacterial species belonging to the genera *Nitrosospira*¹, which convert NH_4^+ to nitrite, and *Nitrobacter*, which complete the oxidation to NO_3^- (nitrification) (Figure 1). Microbial N immobilization, *i.e.* the assimilation of mineral N into microbial

¹ *Nitrosospira* have recently been shown to be more common in arable soils than those belonging to *Nitrosomonas* (Mendum *et al.*, 1999)

biomass, is usually concurrent to the release of mineral N. NH_4^+ is preferentially immobilized compared to NO_3^- (Jansson, 1958; Recous *et al.*, 1990), but $NO_3^$ immobilization may dominate when NH_4^+ is limited (Azam *et al.*, 1986; Rice & Tiedje, 1989; Recous *et al.*, 1990), as it is often the case in arable soils.

The net outcome of mineralization and immobilization determines the amount of available crop N hence neither should be considered separately. Together, these processes have been referred to as the 'Mineralization-Immobilization Turnover' (MIT) (Jansson & Persson, 1982) (Figure 1). The soil microbial biomass mediates between mineralization and immobilization and it is therefore a key factor in MIT. Even though soil microbial biomass N is only a small part, approx. 4-6% of total soil organic N (Paul, 1984), it is clear from the above why it has been referred to as 'the eye of the needle' (Jenkinson, 1990).

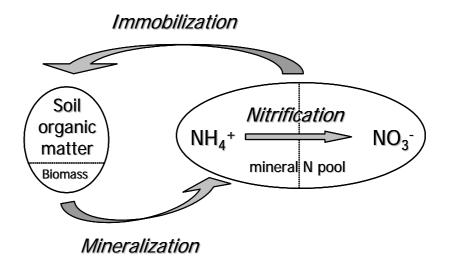


Figure 1. Processes constituting the Mineralization-Immobilization Turnover (MIT).

In addition to MIT, there may be direct microbial assimilation of soluble, lowmolecular-weight, nitrogenous organic compounds such as amino acids (Hadas *et al.*, 1987; Barak *et al.*, 1990; Drury *et al.*, 1991; Barraclough, 1997). These two pathways are concurrent and direct assimilation of simple amino acids may be of similar magnitude compared to MIT (Barraclough, 1997; Gibbs & Barraclough, 1998; O'Dowd *et al.*, 1999).

Mineralization of soil organic matter provides C (energy) for microbial maintenance and growth. Net immobilization of N occurs when organic matter undergoing microbial decomposition has an N content that is insufficient to meet the N demand of the microorganisms. Thus, the net outcome in terms of available crop N, *i.e.* net N mineralization or net N immobilization is largely determined by the C-to-N ratio of the organic matter undergoing decomposition (Paul & Juma,

1981; van Veen *et al.*, 1984; Chaussod *et al.*, 1988). A well-known example is the net N immobilization of mineral N in arable soils that occurs after the addition of fresh N-poor crop residues such as straw (Ocio *et al.*, 1991). It is less well known how much N immobilization occurs during the decomposition of older, more stabilized soil organic matter because the quality, *i.e.* the C-to-N ratio of the decomposing material is rarely known. The C-to-N ratio of the entire soil organic matter pool is often too low for any net N immobilization to occur, but density fractionation of soil organic matter (*e.g.* Golchin *et al.*, 1998) reveals that soil organic matter is not a homogenous pool but contains fractions of distinctly different C-to-N ratios. Studies in a range of ecosystems highlighted that N mineralization may be accompanied by substantial N immobilization (Davidson *et al.*, 1992; Ledgard *et al.*, 1998; Murphy *et al.*, 2003).

Quantification of gross N processes

Mineralization, nitrification and immobilization continuously affect the amounts of mineral N over time. The amount of mineral N at a certain time is therefore only a snapshot of the net balance between these N processes (ignoring other N losses, *e.g.* denitrification, nitrate leaching or crop N uptake from the mineral N pool). A low rate of net N mineralization may not always be the result of a low rate of gross N mineralization, but may equally well be the result of a high rate of immobilization from the mineral N pool. Because gross N processes describe the total production of NH_4^+ and NO_3^- (gross mineralization and nitrification) and assimilation (gross immobilization) and not just the net balance between these processes, quantification of these processes is essential to our understanding of the turnover of mineral N in soils.

Gross N processes are studied using the ¹⁵N isotope dilution technique. ¹⁵N is a stable isotope² of nitrogen with mass number 15. Gross N mineralization, for example, is estimated by enriching the NH₄⁺ pool with ¹⁵N and measuring the changes of the NH₄⁺ pool size and dilution of ¹⁵N in the NH₄⁺ pool over time. The ¹⁵N enriched NH₄⁺ pool is diluted due to introduction of NH₄⁺ at natural abundance, *i.e.* NH₄⁺ with natural background concentration of ¹⁵N (0.3663 atom% ¹⁵N), via mineralization from soil organic matter. Gross nitrification is similarly estimated; the difference being that the NO₃⁻ pool is enriched with ¹⁵N and the changes of the NO₃⁻ pool size and dilution of ¹⁵N in the NO₃⁻ pool are measured over time. In this case, the ¹⁵N enriched NO₃⁻ pool is diluted due to introduction of NO₃⁻ at natural abundance via mineralization from soil organic matter followed by nitrification from the NH₄⁺ pool.

Kirkham & Bartholomew (1954, 1955) first proposed differential equations to calculate gross N processes that form the basic concepts of the ¹⁵N isotope dilution technique. Blackburn (1979) adjusted these equations for ¹⁵N at natural abundance, *i.e.* taking into account the natural background concentration of ¹⁵N, and equivalent equations for the calculation of gross N rates were proposed by

² Isotope is defined as the variety of an element with different mass number, but otherwise same atomic number and chemical properties

Nishio *et al.* (1985) and Barraclough (1991). In principle, all equations give similar results and can be described by the following equation (equation 1) as shown by Smith *et al.* (1994).

$$m = \frac{\left(\frac{AT_1 - AT_2}{\Delta t}\right) \times \log\left(\frac{AL_1 AT_2}{AL_2 AT_1}\right)}{\log\left(\frac{AT_1}{AT_2}\right)}$$
(1)

where *m* is the gross N mineralization rate, *AT* is the amount of total NH_4^+ , *AL* is the amount of labelled NH_4^+ , Δt denotes the time interval and the subscripts *I* and *2* denote the amounts at the beginning and end of the incubation period. Gross nitrification *n* is calculated by using the same equation, but *AT*, *AL* and *m* are replaced by *NT* the amount of total NO_3^- , *NL* the amount of labelled NO_3^- and *n* gross nitrification, respectively.

Gross N immobilization can then be estimated from (i) differences between gross and net N mineralization, (ii) by subtracting gross nitrification from NH_4^+ consumption (Kirkham & Bartholomew, 1954; Davidson *et al.*, 1991), which gives an estimate for NH_4^+ immobilization, (iii) by measuring ¹⁵N in the microbial biomass using the fumigation-extraction method (Ledgard *et al.*, 1998, Hatch *et al.*, 2000), (iv) by determination of residual ¹⁵N in soils after KCl extraction (Mary *et al.*, 1998; Recous *et al.*, 1999; Andersen & Jensen, 2001) or (v) by the use of numerical approaches.

Several numerical approaches have been established besides analytical approaches in the last decades (Myrold & Tiedje, 1986; Bjarnason, 1988; Nason & Myrold, 1991; Wessel & Tietema, 1992; Smith *et al.*, 1994; Mary *et al.*, 1998). The principle is similar in all these numerical approaches in that they combine numerical integration of differential equations and a non-linear fitting procedure resulting in the best fit between simulated and measured values. The advantages of numerical approaches are that, in contrast to the analytical approach, several N processes can be estimated simultaneously.

Assumptions of the ¹⁵N isotope dilution technique

The ¹⁵N isotope dilution technique is based on several assumptions, which, when false, can lead to large errors in the calculation of gross rates. The following assumptions have to be met to avoid errors in the calculation of gross N rates (Powlson & Barraclough, 1992):

- 1.) No isotopic discrimination
- 2.) No re-mineralization of recently added ¹⁵N
- 3.) All rate processes are constant during the incubation period, *i.e.* can be described by zero-order kinetics
- 4.) Equilibrium and identical behaviour between added and native N pools

Isotopic discrimination in the soil processes involved (assumption 1) is only of importance at natural abundance because discrimination is at most 20-30‰ δ^{15} N (Högberg, 1997) and therefore insignificant when the mineral N pools are ¹⁵N enriched to a level several times above natural abundance (Davidson *et al.*, 1991; Wessel & Tietema, 1992).

There are few studies that have tried to directly measure re-mineralization of added mineral N (assumption 2). Very low re-mineralization of mineral N immobilized through the addition of a C source (Bjarnason, 1987), as well as the absence of the appearance of labelled N in the NH_4^+ pool after addition of labelled NO_3^- (Watson *et al.*, 2000; Burger & Jackson, 2003) suggest that there is no significant re-mineralization of immobilized N within one week.

The assumption of zero-order rate constants for all processes (assumption 3) holds if measurements are carried out over sufficiently short time intervals so that processes following first-order kinetics can be approximated by zero-order kinetics. Although in most studies zero-order rate constants are assumed for all processes, applied NH_4^+ is rapidly nitrified within weeks (Mendum *et al.*, 1999; Burger & Jackson, 2003) and NH_4^+ addition may stimulate nitrification (Myrold & Tiedje, 1986; Nira *et al.*, 1996; Willison *et al.*, 1998), indicating that nitrification is a substrate-limited process. This suggests that NH_4^+ consumption may follow first-, rather than zero-order kinetics and incorrect description of process kinetics may therefore lead to serious errors in rate estimation (Nason & Myrold, 1991). Bjarnason (1988) suggested that by using a numerical model the assumption of zero-order rates is of little importance in agricultural soils over short-time intervals of less than a week. This conclusion was, however, derived from an experiment in which nitrification was inhibited, which emphasizes that the importance of the assumption of zero-order rate constants is dependent on experimental design.

Equilibrium between and identical behaviour of added and native N (assumption 4) is fundamental to the ¹⁵N isotope dilution technique because gross N rates cannot be calculated from the behaviour of native N alone. Instead, the behaviour of native N is inferred from that of the added ¹⁵N. Equilibrium is facilitated by even distribution of the added N, and uneven distribution can lead to large errors in the estimation of gross rates (Davidson et al., 1991). Uniform distribution of added ¹⁵N is more difficult to obtain in intact soil cores in the field than in sieved soil samples that are mixed after addition of ¹⁵N. ¹⁵N additions to intact soil cores are carried out by single (e.g. Schimel et al., 1989; Stockdale et al., 1994) or multiple point injectors (e.g. Ledgard et al., 1998; Andersen & Jensen, 2001), which give a more even (Monaghan, 1995), but still noticeably imperfect (Andersen & Jensen, 2001) distribution of the added solution. However, even distribution of the added ¹⁵N solution may not be sufficient to guarantee equilibrium between added and native N. The exchange of ¹⁵N with adsorbed ¹⁴N or ¹⁴N in soil solution located in micropores where it is held at high tension and consequently physically protected from microorganisms may affect the assumption of equilibrium. Further, irreversible clay fixation of added NH4⁺ leads to overestimation of gross N rates. This process is thought to occur within 15 minutes of ¹⁵N-labelled NH_4^+ addition and overestimation can be avoided with an

initial extraction (Davidson *et al.*, 1991; Stockdale *et al.*, 1994). The time needed to establish equilibrium between native and added N may, however, vary between soils and the recommended practice (Murphy *et al.*, 2003) is to use the amounts of ¹⁵N recovered in the mineral N pools after 24 h of N addition as the starting point. There is, however, no evidence when, or indeed if, equilibrium between added and native N is established and whether consequently the behaviour of added N can be assumed to be identical to that of native N.

These four assumptions are crucial for the estimation of gross N rates and must be met to minimize potential sources of error in studies using the ¹⁵N isotope dilution technique. The assumptions of 'no isotopic discrimination' and 'no remineralization of recently added ¹⁵N' (assumptions 1 and 2) are relatively easy to fulfil by ¹⁵N addition several times above natural abundance and incubation periods of less than one week. The assumption of 'zero-order rate constants' (assumption 3) can be tested by several successive samplings, but 'equilibrium and identical behaviour between added and native N pools' (assumption 4) is difficult to test, as it is an integral in the ¹⁵N isotope dilution technique.

Stabilization of organic matter in soils

Soils contain varying amount of organic matter depending on the balance between the rate of organic matter input and the rate of its decomposition. Some of the soil organic matter is extremely recalcitrant to decomposition. Jenkinson (1977) was still able to find some labelled C in the soil several years after addition of ¹⁴C labelled ryegrass to the soil, and some soil organic matter has been shown by ¹⁴C dating to be hundreds and even thousands of years old (Hsieh, 1992). There are three principally different mechanisms by which organic matter is stabilized against decomposition in soils: biochemical recalcitrance, chemical stabilization and physical protection (Jastrow & Miller, 1998) (Figure 2). Stabilization of organic matter is of importance for gross N mineralization because it affects the amount of organic matter susceptible to decomposition. The three mechanisms by which organic matter is stabilized in soils are therefore discussed in detail in this section.

Organic matter entering the soil becomes subject to decomposition due to microbial and faunal activity. At the same time the composition of the remaining organic matter changes: First simple compounds such as sugar and protein then cellulose *etc.* are decomposed. Microbial biomass and intermediary breakdown products are formed during this process. Some of the biochemical recalcitrance of soil organic matter is due to the chemical nature of the material entering the soil and some is due to the formation of biochemically recalcitrant molecules during the decomposition process. Organic matter that contains lignin derivates (Stott *et al.*, 1983), for example, or melanin produced by fungi and other soil organisms. Biochemical recalcitrance of substrate C explained the relatively higher amount of C remaining in peat- and sewage-sludge-amended soils, but there were no differences in the smaller amounts of C stabilized from straw and green manure (Witter, 1996).

Biochemical recalcitrance is only one possible explanation for the stabilization of organic matter in soils. Besides this stabilization process, organic matter may become adsorbed on minerals or included into soil aggregates. As a result of these processes both fresh and partially decomposed organic substrate is thought to be stabilized against further decomposition by two mechanisms: chemical stabilization and physical protection. Chemical stabilization is the adsorption of decomposable organic matter onto clay mineral and sesquioxide surfaces through chemical and physicochemical associations (Swift *et al.*, 1979). Physical protection, the third mechanism of soil organic matter stabilization, occurs when organic matter is situated in soils in such a way that it is physically inaccessible to microorganisms and their enzymes, and thus protected from decomposition (Swift *et al.*, 1979). Organic matter may become physically protected from decomposition by incorporation into soil aggregates (Golchin *et al.*, 1994a, b) or by deposition in microorganisms (Foster, 1985).

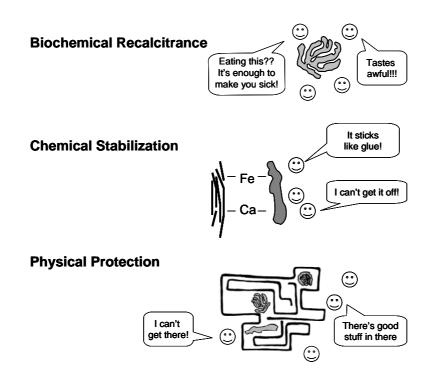


Figure 2. Mechanisms of soil organic matter stabilization (adapted from Jastrow & Miller, 1998).

Chemical stabilization varies between soils with different texture and soils with the same clay content but of different clay type (Saggar *et al.*, 1996). The main evidence for the importance of physical protection for organic matter decomposition comes from studies comparing the rate of decomposition of added substrates in soils of different texture. Such studies generally show that decomposition rates are lower and that more of the added organic matter remains in finer textured compared to coarser textured soils (e.g. Hassink et al., 1993; Hassink, 1995; Strong et al., 1999). Fractionation of soils into their primary particles also shows that the clay- and silt-size fractions have a higher C content than the sand-size fraction (van Gestel et al., 1996; Stemmer et al., 1998; Kandeler et al., 1999). These studies indicate that physical protection in soils is due to the presence of clay- and silt-sized particles. Clay soils have generally more micropores than sandy soils. Hassink et al. (1993) found that the relative increase in N mineralization after fine sieving was correlated to the percentage of soil pore space occupied by pores with diameters $<0.2 \ \mu m$ in clay soils (R² = 0.81), but the correlation with any other pore size class was poor. Fine sieving enlarges pores and organic matter situated in small pores may become accessible to microorganisms after sieving. The study by Hassink et al. (1993) suggests that physical protection plays a more important role in clay soils with relatively more micropores than in sandy soils with fewer micropores. There are, to my knowledge, no studies that compare the relative importance of physical protection versus biochemical recalcitrance or chemical stabilization. Studies dealing with stabilization of soil organic matter often refer to one of the three mechanisms mentioned above without being able to quantify the contribution of the respective mechanism.

Soil texture and the pore size distribution of soils may be important factors in physical protection of organic matter in soils. However, I want to point out that a relation between decomposition and soil texture does not provide information as to the mechanisms by which physical protection takes place, because chemical stabilization (*i.e.* adsorption onto mineral surfaces) is also related to soil texture. The term 'physical protection' used in the following section implies therefore both chemical stabilization and physical protection, since it is nearly impossible to separate these two stabilization mechanisms.

Soil aggregation and physical protection

In the former section, the mechanism of physical protection of organic matter is described in relation to the pore size distribution of soils and therefore emphasizes the importance of soil texture. However, other physical properties, such as the arrangement of soil aggregates (soil structure) will also lead to different pore size distributions and thus contribute to physical protection of soil organic matter. Furthermore, organic matter addition and organic matter decomposition may by themselves affect the degree of soil aggregation and thus the degree of physical protection.

Aggregate hierarchy

Soil structure is thought to be hierarchical (Tisdall & Oades, 1982; Golchin *et al.*, 1998). According to this theory the soil matrix consists of macro- and microaggregates. Macroaggregates are larger, while microaggregates are smaller than 250 μ m (Tisdall & Oades, 1982). Primary mineral particles bind together into microaggregates (<250 μ m), which in turn form macroaggregates (>250 μ m). Macroaggregates are easily disrupted by *e.g.* drying and wetting or freezing and

thawing, whereas microaggregates are highly stable against physical disruption. Young labile organic matter may become physically protected within macroaggregates and acts as a binding agent for tying together micro- into macroaggregates (Jastrow & Miller, 1998). The binding substrate is readily decomposable organic materials, such as microbial- and plant-derived polysaccharides as well as fine roots, fungal hyphae, bacterial cells and algae (Jastrow & Miller, 1998). The organic matter in microaggregates is thought to be relatively persistent and consists of humic materials or polysaccharide polymers that are strongly adsorbed to clays by bridges of polyvalent cations (Tisdall & Oades, 1982; Golchin *et al.*, 1994a, b) or by hydrophobic interactions (Piccolo, 1996). Oades & Ladd (1977) provided chemical evidence that aggregates 1-5 μ m diameter consist of old, protected organic matter within the aggregates.

Evidence for the protection of relatively labile, inter-macroaggregate organic matter comes from laboratory studies comparing mineralization in intact and crushed macroaggregates from topsoil (Elliott, 1986; Beare et al., 1994a). The latter were obtained through fine sieving, which resulted in a 30-40% increase of C and N mineralization compared to intact macroaggregates. This relatively large impact of fine sieving of macroaggregates on mineralization suggests that fine sieving of soil samples followed by incubation may be an appropriate method to evaluate the degree of physical protection of soil organic matter. Density fractionation is a further method that may be applied to study the degree of physical protection in soils. This method is often used to separate the heterogeneous pool of soil organic matter into soil organic matter classes differing in age, quality or origin. Golchin et al. (1994a, b) used polytungstate solution with different densities to separate soil organic matter into a free-light fraction, an occluded-light fraction, an occluded-particulate fraction and a colloidal- or clayassociated fraction. These different fractions form the basis for a conceptual model (Golchin et al., 1998) that links different levels of aggregation with soil organic matter dynamics. The free-light fraction, which is thought not to be physically protected against decomposition (Gregorich et al., 1994), is separated with a solution of density 1.6 Mg m⁻³. Subsequently, ultrasonification is used to disrupt macro- and microaggregates and different density media are used to obtain the remaining fractions. The different fractions were linked to different sizes of aggregates. Fractions with a density <1.6 and 1.6-1.8 Mg m⁻³ contained soil organic matter originating from microaggregates, *i.e.* organic matter with a higher degree of decomposition. Soil organic matter found in 1.8-2.0 Mg m⁻³ refers to macro- as well as microaggregates. The remaining organic matter in the soil (density >2 Mg m^{-3}) after fractionation is thought to be from colloidal or clayassociated origin. The age of organic matter in the different fractions and thus most likely the importance of physically protected organic matter increases from the free-light to the occluded and clay-associated fractions. Golchin et al. (1998) concluded this from electron microscopy, chemical characterisation by CP MAS ¹³C NMR analysis and the C-to-N ratio of the different fractions. Hence, the density fractionation proposed by Golchin et al. (1994 a, b) may be a valuable method to assess the degree of physical protection of organic matter and to relate it to soil organic matter dynamics.

It is known that aggregate cycling (*i.e.* their formation, stabilization and degradation) is a very dynamic process. As discussed above, soil aggregation is intimately associated with the protection of organic matter, and changes in aggregation may therefore have consequences for mineralization and stabilization of soil organic matter. Soil and crop management (Beare *et al.*, 1994 a, b; Besnard *et al.*, 1996; Balesdent *et al.*, 1998; Silgram & Shepherd, 1999), wetting and drying (Kieft *et al.*, 1987; Degens & Sparling, 1995; Appel, 1998; Strong *et al.*, 1999; Magid *et al.*, 1999) as well as freezing and thawing are thought to be important factors affecting soil aggregation and thus protection of organic matter. In the following, only freezing and thawing is discussed in detail.

Effects of freeze-thaw cycles on mineralization

Freeze-thaw cycles (FTC) generally, but not always (Wang & Bettany, 1993; Lomander *et al.*, 1998), result in a flush in either C or N mineralization (DeLuca *et al.*, 1992; Schimel & Clein, 1996; Groffman *et al.*, 1999). The effect is dependent on the rate of freezing and thawing, temperature, soil moisture content and number of FTC (Edwards, 1991; Lehrsch *et al.*, 1991; Lehrsch, 1998). Studies on tundra and taiga soils (Schimel & Clein, 1996) and other forest soils (Skogland *et al.*, 1988) showed that the effect of the mineralization flush upon FTC is short-lived and largest in the first FTC. However, little is known about the mechanism behind the release of organic material upon freeze-thawing, but the microbial biomass and the release of the mineralization flush upon FTC.

It has been suggested that lysis of microbial cells could be an important source of organic matter made available by FTC (Soulides & Allison, 1961; Skogland et al., 1988). Schimel & Clein (1996), for example, found that the quality of organic matter in taiga and tundra soils was of significance for its susceptibility to FTC, but suggested that this was an indirect effect caused by the effect of organic matter quality on the amount of microbial biomass in the soils. They also concluded that the C flush after each freezing period was due to physical damage of microbial cells by FTC and that the long-term effects might therefore be largely controlled by the ability of the microbial community to recover from such stress. DeLuca et al. (1992) found a significant increase in the N mineralization rate and mineral N flush between moist soils frozen to -20 °C and then thawed, compared to nonfrozen soils. The freeze-thaw treatments resulted in a significant release of ninhydrin-reactive, i.e. amine or amide N. This release was more closely correlated with biomass than total N and their results therefore suggested that FTC in soil may disrupt microbial cells in a similar way to drying and re-wetting or chloroform fumigation.

FTC are also known to change physical properties of soils and may thus influence the degree of physical protection of soil organic matter, *i.e.* FTC may result in changes in the pore system in soils, so that microorganisms gain access to organic matter formerly situated in the micropores. Studies on the effects of FTC on soil physical properties suggest changes in soil aggregate distribution and aggregate stability, but with contradictory results. FTC has been found to both

decrease (Edwards, 1991) and increase soil aggregate stability (Lehrsch *et al.*, 1991; Lehrsch, 1998). There is no evidence in the literature that organic matter from non-microbial origin contributes to the mineralization flush upon FTC. This, however, does not imply that decomposition of non-microbial organic matter does not contribute to the flush.

Materials and Methods

Soils

Soil samples (Papers I and II) were taken from the Ultuna Long-Term Soil Organic Matter Experiment (Uppsala, Sweden; 60 °N, 17 °E). The experiment was started in 1956 on a post-glacial clay loam classified as a Typic Eutrochrept (Soil Survey Staff, 1987) or an Eutric Cambisol (FAO, 1988). In this experiment, soils have been treated with different inorganic N fertilizers or organic amendments and all treatments are replicated in four blocks. Inorganic N fertilizer has been applied annually in spring at the time of sowing at a rate of 80 kg N ha⁻¹ y⁻¹, whereas organic amendments (8 t ha⁻¹ ash-free organic matter) were added, together with crop residues, every other year in the autumn. The following treatments were selected: (a) bare fallow (Fallow), (b) cropped without N-fertilizer (Unfertilized), (c) N-fertilized, (d) green manure (GM), (e) straw + N, (f) farmyard manure (FYM), (g) sawdust (SD) and (h) sawdust + N (SD + N). Soil treatments (a)-(d) represent a series of increasing levels of C input of similar quality, whereas (d)-(h) have similar levels of C input, but of different quality. The entire treatment selection was not used in every experiment (for particular soil selection, see Papers I and II). Soil samples were taken from each block in May 1999 and 2001 (approx. 18 months after the last application of organic material). For further details about this long-term field experiment, see Kirchmann et al. (1991).

Importance of freezing and thawing on C and net N mineralization (Paper I)

Soil samples were exposed to repeated freeze-thaw cycles with each cycle consisting of different temperature intervals ranging from -5 °C to +5 °C and constant temperatures acted as a control. The flush in C and N mineralization (*i.e.* differences in mineralization between FTC treatment and constant temperatures) was adjusted to the mean response temperature of the FTC (+1.5 °C) by using an Arrhenius-type function (Kätterer *et al.*, 1998). This temperature adjustment was carried out in order to obtain a less biased quantification of the flush. The contribution of microbial biomass C to the C flush upon freeze-thawing was determined by labelling the native biomass with a small amount of highly ¹⁴C labelled glucose (Dahlin & Witter, 1998) and comparing the specific activity of the C flush upon freeze-thawing with that upon chloroform fumigation-incubation (Jenkinson & Powlson, 1976). The release of non-microbial soil organic matter was studied based on the theory of stabilized soil organic matter, *i.e.* that loss of aggregate structure upon freeze-thawing may be related to the release of

physically protected organic matter. Aggregate size distribution (2000 μ m, 250 μ m, and 63 μ m) was therefore determined by wet sieving (Kemper & Rosenau, 1986) on soil samples previously subjected to FTC and those incubated at constant temperature of +7 °C.

Long-term addition of different amendments and its impact on...

... the free-light fraction as well as C and net N mineralization from soil organic matter (long-term incubation)

Carbon and net N mineralization were consecutively determined over a 27-week incubation period at 20 °C (particular soil selection see Paper I). A density fractionation procedure (Golchin *et al.*, 1994a, b) was used to separate the free-light fraction from the heterogeneous pool of soil organic matter on soil samples prior and after the long-term incubation. Size of free-light fraction and its total C and N were determined. Total C and N were also determined on bulk soils. Solid-state cross polarization magic angle spinning ¹³C nuclear magnetic resonance spectroscopy (CP MAS ¹³C NMR) (Wilson, 1987) was used to characterize organic amendments added to the soils in the autumn 1997.

... gross N mineralization from soil organic matter (Paper II)

Carbon, gross and net N mineralization rates were determined over a 120-h or 72-h incubation period after 2, 7 and 17 weeks of pre-incubation at 20 °C (Period 1, 2 and 3, respectively). Gross N mineralization was determined by using the ¹⁵N isotope dilution technique, assuming first-order kinetics for NH_4^+ consumption rates. Soil samples were amended with labelled ($^{15}NH_4$)₂SO₄ solution (2.0 atom%) at a rate equivalent of approximately 5 µg N g⁻¹ soil after each pre-incubation period. The amounts of mineral N in soil samples were extracted by 2 M KCl, after an incubation period of 2 h and 72 h or 120 h at 20 °C. The atom % ¹⁵N of mineral N in KCl soil extracts was determined using a microdiffusion technique proposed by Goerges & Dittert (1998) with slightly modifications.

Testing the assumption of 'equilibrium between and identical behaviour of added and native N' by using a dynamic compartmental model (Paper III)

The assumption of 'equilibrium between and identical behaviour of added and native N' (assumption 4) in the ¹⁵N isotope dilution technique was tested by using the raw data of Watson *et al.* (2000) in a dynamic compartmental model. The model considered added and native NH_4^+ and NO_3^- pools as separate state variables (Figure 3). Gross N mineralization rates *m*, first-order rate constants for NH_4^+ consumption *c*, nitrification *n* and NO_3^- immobilization *i*_N were obtained by combining analytical integration of differential equations with a non-linear fitting procedure to obtain the best fit between predicted and observed N values. Initially, first-order rate constants for NH_4^+ consumption (*c*_{add}), nitrification (*n*_{add}) and NO_3^-

immobilization $(i_{N, add})$ were estimated for the added N pools. The first-order rate constants c_{add} and $i_{N, add}$ were then used to estimate gross mineralization (m_{nat}) and first-order rate constants for nitrification (n_{nat}) of native NH₄⁺ on the assumption that consumption rates of native NH₄⁺ (c_{nat}) and NO₃⁻ $(i_{N, add})$ were the same as those for the added N pools, *i.e.* that $c_{add} = c_{nat}$ and $i_{N, add} = i_{N, nat}$. NH₄⁺ immobilization of added and native NH₄⁺ $(i_{A, add} and i_{A, nat})$ was calculated by differences between respective *c* and *n*. Finally, first-order rate constants for added and native nitrification $(n_{add} and n_{nat})$ were the two could be explained by native and added mineral N being subjected to different rates of either nitrification, NH₄⁺ or NO₃⁻ immobilization. This was done by either varying the first-order rate constant i_{A} . The following hypotheses were tested:

- (a) Only native or added NH_4^+ is preferentially nitrified
- (b) Only native or added NO_3^- is preferentially immobilized or
- (c) Only native or added NH₄⁺ is preferentially immobilized

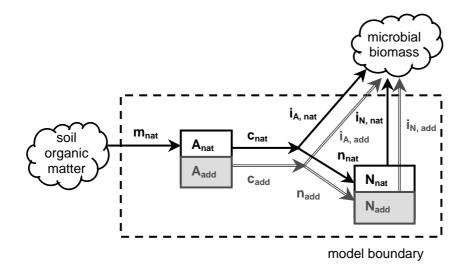


Figure 3. Internal N cycle described as a dynamic compartmental model.

Analytical methods

Evolved CO_2 was trapped in NaOH solution (Zibilske, 1994) and mineralized N was determined in 2 M KCl soil extracts by colorimetric analysis for NH_4^+ -N and NO_3^- -N on a TRAACS 800 auto-analyzer (Bran and Luebbe, Germany). The atom% ¹⁵N of dried paper disks from ¹⁵N microdiffusion, total C and N of free-light fraction and total soil were determined after converting inorganic N to molecular N₂ using an Automatic Elemental Analyser (EA 1110) coupled to an isotope ratio mass spectrometer (Finnigan MAT Delta^{plus}, Thermo Finnigan,

USA). Solid-state CP MAS ¹³C NMR spectroscopy (Chemagnetics CMX LITE 300 MHz spectrometer) was carried out at the University of Dundee, Scotland.

Results and discussion

Importance of freezing and thawing for crop N availability in spring

The amount of C mineralized upon freeze-thawing was more than three times that at the mean response temperature of the FTC and on average, all soils showed a positive N flush upon FTC, but the variation between replicates in the latter was high (Figures 2 b & d in Paper I). Because of differences in experimental conditions and in calculation of the flush, it is difficult to quantitatively compare the effect of FTC on C and N mineralization among studies. The flush in C and N mineralization upon FTC is often calculated as the difference in mineralization between the FTC treatment and a rather arbitrary constant temperature, *i.e.* constant temperatures are used as a control for FTC (e.g. DeLuca et al, 1992; Schimel & Clein, 1996). It is, however, very unlikely that microbial activity at these constant temperatures is comparable to the activity in the FTC. Adjustment of C and N mineralization to the mean response temperature of the FTC, and taking these mineralization rates as a control for FTC is more appropriate than considering constant temperatures as a control for FTC. There are few data from incubations at temperatures below 10 °C and it is therefore difficult to evaluate the true mean response temperature of the FTC. Summarizing the literature, Kätterer et al. (1998) suggested using functions at these low temperatures that take into account exponentially decreasing Q_{10} values with temperature, such as the Arrhenius-type function used in Paper I. The C flush was linearly related to soil and water-soluble organic C, while it was proportional to microbial biomass C and basal C respiration at constant temperature (Figure 3 in Paper I). However, correlation between the C flush and these soil characteristics does not provide any evidence for the source of organic material, because they are correlated to each other.

Calculation of the contribution of native microbial biomass C to the flush upon FTC, by comparing the specific activities between the C flush upon FTC with the flush upon fumigation, suggested that microbial biomass contributed *ca.* 65% to the C flush upon FTC. Even though the contribution of the microbial biomass was significant, the flush upon FTC was too small to cause any measurable decrease in the amount of microbial biomass. This calculated C flush derived from the biomass represented only about 5% of microbial biomass C, confirming similar observations on the effects of wet-dry cycles (Magid *et al.*, 1999). There was no evidence for the source of the remaining, non-microbial, 35% of the C flush or for the mechanism of its release. The initial hypothesis was that physically protected soil organic matter might be a source for the flush upon FTC. It appears to be difficult, however, to quantify and assess treatment effects on the degree of physical protection of soil organic matter without suitable methods. One

possibility is to relate changes of soil aggregation stability and mineralization, which in turn will provide indirect evidence. Aggregate size distribution in soils exposed to FTC differed from that in the soils that had been incubated at a constant temperature of +7 °C. The amount of soil in macroaggregates (size class $250 \ \mu\text{m} < 2000 \ \mu\text{m}$) had increased by between 65 and 139%, while the amount in clay- and silt-sized particles (size class $< 63 \mu m$) had decreased by between 24 and 38% (Table 1). Even though organic matter may have become available in association with these changes in aggregation, increased aggregation is normally associated with increased protection of soil organic matter (Elliott, 1986; Beare et al., 1994a). Alternatively, the degree of physical protection can be evaluated by density fractionation combined with ultrasonification (Gregorich et al., 1989; Strickland et al., 1992; Golchin et al., 1994a, b) or by fine sieving of soil samples followed by incubation (Elliott, 1986; Beare et al., 1994a). Because the absolute size of the flush upon FTC was very small, I presume that possible differences in the degree of physically protected soil organic matter between soils previously exposed to FTC and those at constant temperatures were too small to cause any measurable discrepancies using these two methods. Due to the lack of appropriate methods to quantify physical protection of organic matter, both the source and the mechanism by which the non-microbial fraction of soil organic matter becomes available for decomposition upon FTC remain unclear.

	> 2000µm		250-2000 μm		63-250 μm		< 63 µm	
				— % total	– % total soil —			
	+7 °C	FTC	+7 °C	FTC	+7 °C	FTC	+7 °C	FTC
Fallow	7.2 ^A	10.9 ^A	8.4 ^A	20.1 ^{A*}	5.8 ^A	9.6 ^{A**}	78.6 ^A	59.4 ^{A*}
Unfertilized	18.5 ^B	24.4 ^B	14.3 ^{AB}	30.2^{B*}	4.5 ^A	4.4 ^A	62.7 ^B	$41.1^{B^{*}}$
N-fertilized	16.7 ^B	14.8 ^{AC}	17.9 ^{BC}	34.6 ^{BC*}	6.2 ^A	9.4 ^A	59.2 ^{BC}	$41.2^{B^{*}}$
GM	22.8 ^B	20.5^{BC}	19.5 ^{BC}	33.1 ^{BE*}	6.7 ^A	9.0 ^{A*}	51.1^{BD}	37.4 ^{BC*}
Straw	18.6 ^B	18.7^{BC}	27.4^{BC}	40.5 ^{CD*}	7.4 ^A	10.8^{A}	46.7 ^D	30.0 ^{C*}
FYM	21.3 ^B	20.2^{BC}	23.4^{CD}	38.6 ^{CE*}	6.4 ^A	9.8 ^A	48.9 ^{CD}	31.4 ^{C*}
SD + N	17.8 ^B	10.6 ^A	24.9 ^{CD}	42.0 ^{D**}	7.1 ^A	16.2 ^{A*}	50.2^{CD}	31.1 ^{BC*}

Table 1. Aggregate size distribution in soils after 40 d incubation at +7 °C and 20 FTC (corresponding to 40 d), respectively. Means suffixed by a different letter are significantly different at P < 0.05 (Duncan's multiple range test). FTC treatment suffixed with *, ** and *** are significantly different to constant +7 °C treatment at P > 0.05, P < 0.005 and P < 0.001, respectively.

The effect of FTC on C and N mineralization was short-lived and organic matter made available by FTC was largely decomposed during the period of thawing, confirming similar results from studies on tundra and taiga soils (Schimel & Clein, 1996) and other forest soils (Skogland *et al.*, 1988). The short duration of the flush is indicated by the fact that (i) the size of the C flush decreased with each successive FTC (Table 2 in Paper I) and (ii) subsequent incubation of the soils at +20 °C revealed no differences in C mineralization between the soils previously subjected to FTC and those at constant temperatures. It has to be borne in mind

that soil samples were taken 18 months after the last application of organic manure and were deliberately pre-incubated for a further 6 months at +20 °C to reduce the amounts of relatively undecomposed residues in the soils. Consequently, organic matter made available due to FTC came from stabilized soil organic matter rather than from fresh crop residues or organic manure, which may have induced a larger effect of FTC on C and N mineralization. Although FTC increased C and N mineralization from stabilized soil organic matter, it is very unlikely that these effects are of importance for crop N availability in spring since they are only short-lived.

Long-term addition of different amendments and its impact on C and N mineralization from soil organic matter

Differences between the treatments in the quantity and quality of organic matter inputs since 1956 had affected both the quantity and quality of the organic matter in the soils, which were sampled more than 40 y after the start of the experiment. In both the Fallow and Unfertilized treatments the amount of soil organic matter had decreased, it had remained approximately unchanged in the N-fertilized treatment, whereas it had increased in the treatments receiving organic amendments (soil organic matter expressed as soil C in Table 1 in Papers I and II). Treatments receiving sawdust amendments had a significantly wider C-to-N ratio compared to treatments receiving straw, green or farmyard manure in which the Cto-N ratios were similar to those in Unfertilized, N-fertilized treatments and the older organic matter in the Fallow treatment (Table 1 in Papers I and II). The organic matter in the Fallow soil is in its entirety derived from inputs before 1956. Consequently, differences between the amounts of soil organic C and N in the cropped and that in the Fallow represented 'new' soil organic matter formed from inputs since 1956, on the assumption that mineralization of the older soil organic matter in the Fallow occurred at the same rate in other treatments. The quality of organic amendment had relatively little effect on the amounts of 'new' soil organic C in soils (Table 1 in Paper II). In contrast, the amount of organic N 'newly' formed was dependent on the quality of the organic amendment, i.e. more soil organic N was formed per unit N input from FYM than N derived from crop residues only and N immobilizing materials such as straw and sawdust (Table 1 in Paper II). That more soil organic N was formed per unit N input from FYM compared to other amendments is probably a result of the higher degree of stabilization of farmyard manure-N prior addition to soils. In comparison to the straw and sawdust amendments, the organic matter of farmyard manure had a higher alkyl C-to-O-alkyl C ratio (Table 2), which is indicative of a greater degree of decomposition and recalcitrance, as the FYM is derived from plant materials (Golchin et al., 1998). Calculation of long-term C balances (Witter, 1996) and application of soil organic matter models to C and N turnover in the soils of the Ultuna Long-Term Soil Organic Matter Experiment (Paustian et al., 1992; Hyvönen, et al., 1996; Andrén & Kätterer, 1997) also suggest that farmyard manure is more resistant to decomposition than crop residues, such as straw. Even though I cannot provide any direct evidence of which mechanism caused organic N stabilization in the FYM treatment, it has been observed before that application

of farmyard manure result in a larger build up of soil organic matter than applications of straw together with mineral N (Jenkinson & Rayner, 1977).

The higher degree of stabilization of farmyard manure was also demonstrated in this treatment since less C was mineralized in relation to soil organic C (Table 3 in Paper II and Figure 4). Carbon (Figure 2 in Paper II & Figure 4) and gross N (Figure 3 in Paper II) mineralization rates decreased within each treatment during the incubation, but among all treatments they were related to soil organic C and N, respectively. The relation between C and gross N mineralized to total soil organic C and N, respectively implies that the amount of organic C and N in the soil is a major determinant of 'mineralizable' soil organic matter, whereas the decrease in mineralization during incubation suggests that there is a limited pool of 'mineralizable' C and N (Figure 2 & 3 in Paper II & Figure 4). Despite the amendments of farmyard manure resulting in the highest 'new' soil organic C and N contents among treatments, the amounts of C and gross N mineralized over and above that in the Fallow were smallest in the FYM treatment and largest in the sawdust treatments, when expressed as a percentage of 'new' soil organic C and N, respectively (Table 3 in Paper II). The pool size of 'mineralizable' C and N was therefore determined not only by the amount of organic matter in the soil, but also by its quality as affected by differences in quality of past organic matter inputs.

Table 2. Alkyl C-to-O-alkyl C ratio of organic amendments added in autumn 1997

		Farmyard mar	ure	Alkyl C-to-O-alkyl C ratio 0.28 0.12			
		-	iuic				
		Straw					
		Sawdust					
CO ₂ -C mineralization (µg g ⁻¹ soil d ⁻¹)	20 15 10 5	 ♦ 8 days ■ 21 days △ 49 days ─ 77 days ※ 105 days ● 189 days 			FYM FYM FYM FYM FYM FYM FYM FYM		
Co₂-C	0	, b	8			1	
	5	10		15	20	25	
		Soil organic C (mg g ⁻¹ soil)					

Figure 4. Rates of C mineralization (μ g CO₂-C g⁻¹ soil d⁻¹) from soil samples incubated at 20 °C for 27 weeks in relation to soil organic C (long-term incubation). Mean value and standard error of four replicates.

Cumulative amounts of net N mineralized from soil samples taken in May 1999 were unrelated, irrespectively of duration of incubation, to total soil organic N (Figure 5). Also, the cumulative amounts of N mineralized from soil samples taken in May 2001 were unrelated to total soil organic N after 5 d of incubation (*i.e.* in Period 1), but the correlation coefficient of this relation improved with length of incubation (Figure 5 in Paper II). The presence of organic C that caused N immobilization during its decomposition may have obscured the relation between total soil organic N and net N mineralization. The free-light fraction, with a high C-to-N ratio, undergoing decomposition would be a likely candidate as a pool providing C to drive N immobilization. For example, the SD + N treatment showed net N immobilization at the beginning of the 27-week incubation (*i.e.* in the first three weeks of the long-term incubation, see Figure 5). At the beginning

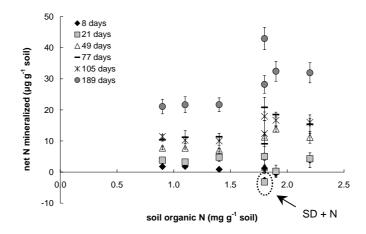


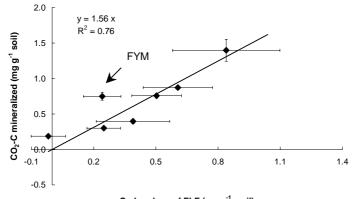
Figure 5. Cumulative net N mineralized (μ g N g⁻¹ soil) from soil samples taken in May 1999 and incubated at 20 °C for 27 weeks in relation to soil organic N (long-term incubation). Mean value and standard error of four replicates.

of this long-term incubation the SD + N treatment had larger amounts of free-light fraction material, both per weight of soil and as a fraction of total soil organic C, with a wider C-to-N ratio (Table 3) than that found in other treatments. In general, the free-light fraction is thought to be very reactive as it is not physically protected in soils (Gregorich *et al.*, 1994), has usually a wider C-to-N ratio than the total soil (Greenland & Ford, 1964) and C mineralization rates are correlated with the size of the free-light fraction (Janzen *et al.*, 1992). Furthermore, the free-light fraction has been shown to decompose quickly compared to organic matter in the soil as a whole, despite its wider C-to-N ratio (Sollins *et al.*, 1984; Bonde *et al.*, 1992, Hassink, 1995). That the free-light fraction is a very labile pool of soil organic matter that may make a substantial contribution to soil C mineralization was seen in the significant losses of free-light fraction C (up to 40% of initial amount) during the long-term incubation, with the highest losses in the SD + N treatment

(Table 3). These losses of free-light fraction C were found to be proportional to the amounts of C mineralized in these soils (Figure 6). The FYM treatment mineralized, however, more C in relation to C losses from the free-light fraction. Large amounts of the free-light fraction with a wide C-to-N ratio may therefore cause substantial N immobilization because the N content of the organic matter undergoing decomposition is likely to be insufficient to meet the N demand of the microorganisms. Consequently, varying amounts of N immobilization, depending on the C-to-N ratio of the organic material undergoing decomposition, may be accompanied with gross N mineralization, thus obscuring the relation between total soil organic N and net N mineralization.

0.0		-				
	— FLF prior to long-term incubation —					
	mg C g ⁻¹ soil	C as	C-to-N ratio	loss		
		% soil C		mg C g ⁻¹ soil		
Fallow	0.46 ^A	4.1 ^{AB}	22.7 ^A	-0.02 ^A		
Unfertilized	0.69 ^{AB}	5.0^{AB}	23.0 ^A	0.25^{AB}		
N-fertilized	0.81 ^{AC}	5.1 ^{AB}	19.0 ^A	0.39 ^{ABC}		
Straw + N	1.18 ^C	5.2 ^{AB}	21.0 ^A	0.51 ^{BC}		
GM	1.12 ^C	5.3 ^A	20.3 ^A	0.50^{BC}		
FYM	0.87^{BC}	3.4 ^B	19.0 ^A	0.24^{AB}		
SD + N	1.84 ^D	7.2 ^C	34.6 ^B	0.84°		

Table 3. Characterization of the free-light fraction (FLF) prior to a long-term incubation at 20 °C for 189 days and losses of free-light fraction C during long-term incubation. Mean values are given for four replicates and standard error. Treatments followed by a different letter are significant at P < 0.05 (Duncan's multiple range test).



Carbon loss of FLF (mg g⁻¹ soil)

Figure 6. Amounts CO₂-C mineralized (mg g^{-1} soil) from soil samples incubated at 20 °C for 27 weeks in relation to C loss of the free-light fraction (mg g^{-1} soil) (long-term incubation). Mean value and standard error of four replicates.

Testing the assumptions in the ¹⁵N isotope dilution technique

As discussed above, measurements of gross N mineralization may improve our understanding of the relation between soil organic matter and net N mineralization in soils. Violation of the assumptions on which the ¹⁵N isotope dilution technique is based (see section 'Quantification of gross N processes' on page 12) may, however, have a large impact on the estimates of gross N rates. Testing these assumptions is therefore an important part of the evaluation of such estimates.

There is very little doubt that the assumptions of 'no isotopic discrimination' and 'no re-mineralization of recently added ¹⁵N' are met in Paper II. In Paper II nearly 4500‰ $\delta^{15}N$ (NH₄)₂SO₄ (2.0 atom%) were added to the soil samples and at the end of each incubation period between 2000-4000‰ $\delta^{15}N$ (1.1-1.8 atom%) was present in the Fallow, but only 100-600‰ $\delta^{15}N$ (0.4-0.6 atom%) were present in the other treatments. This is still 3- to 5-fold more than any discrimination that may have occurred during N transformation in the soil, which is thought to be at the most 20-30‰ $\delta^{15}N$ (Högberg, 1997). Consequently, 'isotopic discrimination' (assumption 1) should not have introduced a bias, even though there was very little extractable NH₄⁺ at the end of the incubation period. 'Re-mineralization of recently added ¹⁵N' (assumption 2) is very unlikely since gross N mineralization rates were estimated over short-incubation periods of three or five days, respectively.

The assumption of 'zero-order rate constants for all processes' (assumption 3) was, however questionable in Paper II. The addition of NH_4^+ provides a substrate for nitrification, which usually is a substrate-limited process (*i.e.* it follows firstorder kinetics) since applied NH₄⁺ is rapidly nitrified within weeks (Mendum et al., 1999; Burger & Jackson, 2003) and net nitrification rates are often enhanced by NH_4^+ addition (Willison *et al.*, 1998). Consequently, first- rather than zeroorder kinetics for NH₄⁺-N consumption may be more appropriate. The assumption of first-order kinetics for NH₄⁺ consumption rates in Paper II was underpinned by the substantial amounts, up to approx. 25% of added NH₄⁺-N, recovered in the NO₃-N pool as soon as 2 h after addition (Table 2 in Paper II), indicating that the added N was rapidly nitrified. Moreover, virtually all added N was consumed after 1-3 d with less than 0.3% of added ¹⁵N recovered in the NH₄⁺ pool (excepting the Fallow treatment) at the end of each incubation period (Figure 1 & Table 2 in Paper II). Clearly, first- rather than zero-order kinetics for NH₄⁺ consumption was more appropriate in this experiment because the incubation period was too long to meet the assumption of 'zero-order rate constants' during the incubation period. In comparison, estimated gross N mineralization rates based on all rate processes following zero-order kinetics over the incubation period (Powlson & Barraclough, 1992) differed significantly from rate estimates in Paper II (cf. Figure 3 in Paper II & Figure 7). Gross N mineralization rates based on 'zero-order rate constants' were similar in all cropped treatments and only the Fallow treatment showed lower gross N mineralization rates (Figure 7). Furthermore, gross N rate estimates did not decrease within each treatment during the incubation. First-, rather than zeroorder rate kinetics was also more appropriate to describe the consumption of added NH_4^+ in the study of Watson *et al.* (2000) at the low rate of NH_4^+ addition (2 mg N kg⁻¹ soil) (Figure 2a in Paper III). Analysis of their raw data using a dynamic compartmental model (Paper III) demonstrated that wrong assumption of the kinetics of NH_4^+ consumption resulted in an underestimation of both, NH_4^+ consumption and gross N mineralization (*cf.* Watson *et al.*, 2000 and Table 2 in Paper III). Clearly, whether zero- or first-order kinetics for NH_4^+ consumption is assumed has a significant impact on the outcome of gross N mineralization rates and, therefore, which is the most appropriate assumption has to be clarified.

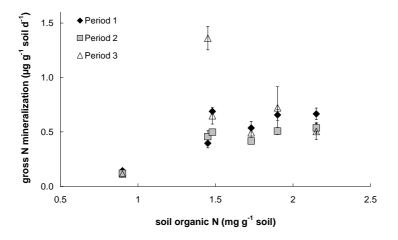


Figure 7. Gross N mineralization rates based on zero-order rate constants for all N processes in relation to soil organic N. The N-fertilized treatment showed, however, exceptionally high gross N mineralization per amount of organic N in Period 3 and was therefore treated as an outlier. Mean value and standard error of four replicates.

There are, however, some obstacles to the calculation of gross N mineralization rates based on first-order kinetics of NH_4^+ consumption in Paper II. It was assumed that added NH_4^+ was completely extractable after addition (0h) in the calculation of gross N mineralization rates based on first-order kinetics of NH_4^+ consumption (Paper II). A criticism is that it may not be valid to assume 100% recovery of added NH_4^+ immediately after ¹⁵N addition, because of irreversible losses due to NH_4^+ fixation (Davidson *et al.*, 1991; Stockdale *et al.*, 1994). The importance of abiotic NH_4^+ fixation was, however, tested prior to the start of the experiment in sterilized gamma radiated soil samples (12 kGy). In this case, added ¹⁵N labelled (NH_4)₂SO₄ was completely recovered in the mineral N pool when soil samples were consecutively extracted over a time-interval of 7 days, indicating that NH_4^+ fixation was not of importance in the soils used in the present study. Ideally, several samplings, including a time zero extraction to test if added NH_4^+ is completely extractable after addition, will be needed to obtain more reliable parameter estimates than those obtained in Paper II.

Gross N mineralization rates are obtained on the assumption that the rate of consumption of native NH_4^+ is the same as that for added NH_4^+ , *i.e.* that there is 'equilibrium and identical behaviour between added and native N pools' (assumption 4). However, analysis of the raw data of Watson *et al.* (2000) by separate estimation of added and native N pools showed that this might not always be the case (Paper III). It is most likely that added NH_4^+ is preferentially nitrified, but from the data available, it cannot be excluded that both NH_4^+ and NO_3^- immobilization are subjected to preferential use. Because the process of nitrification is part of NH_4^+ is required for reliable gross N mineralization rates, preferential use in nitrification of added NH_4^+ affects the estimation of gross N mineralization rates. In the study of Watson *et al.* (2000), preferential use of the added NH_4^+ resulted in a 2- to 3-fold overestimation of the gross N mineralization, emphasizing the importance of testing this assumption in the ¹⁵N isotope dilution technique.

Luxhøi *et al.* (2003), however, suggested that the preferential use of added NH_4^+ in Watson et al. (2000) study was specific to the experimental design and a result of non-uniform distribution of added N. Contrary to the conclusion of Watson et al. (2000) they suggested preferential use of the native, rather than of added N. Their assertion is, however, speculative and not supported by an analysis of Watson et al.'s data. To be able to test the assumption of non-preferential use an experiment should include additions of both ¹⁵N-labelled NH₄⁺ and NO₃⁻, while at least three successive samplings are required to test whether zero- or first-order kinetics should be applied. These requirements are not met in the estimation of gross N mineralization rates in Paper II though and whether non-preferential use of added N is the case in this experiment cannot be tested. The amounts of ¹⁵N recovered in the mineral N pools after 24 h of N addition are often used as a starting point to allow the soil to equilibrate (Ledgard et al., 1998; Murphy et al., 1999; Hatch et al., 2000). However, ¹⁵N addition in these studies was carried out by multiple injectors or by uniform application of ¹⁵N over the soil surface, which then requires equilibration time due to low diffusion of added ¹⁵N. In comparison, soil samples in Paper II were mixed thoroughly after ¹⁵N addition to obtain even distribution between added and native N and instant equilibration was therefore assumed. Despite the uncertainty about whether non-preferential use of N can be assumed, gross N mineralization rates reported in Paper II were in the range of 0.2-2.5 µg N g⁻¹ soil d⁻¹, as often found in other studies (Murphy et al., 1999; Recous et al., 1999; Andersen & Jensen, 2001; Sørensen, 2001). These similar gross N mineralization rates are corroboration that the rate estimates in Paper II represent the true gross N mineralization rates, but only if preferential use of added N was not of importance in the calculated rates published in the literature.

The outcome of Papers II and III illustrates how difficult it can be to meet the assumptions in the ¹⁵N isotope dilution technique. Each experiment needs thorough consideration of its experimental design because there is no scheme of how to run an experiment to avoid errors in the estimation of gross N rates due to one or more assumptions not being met. Discrimination between ¹⁴N and ¹⁵N can be avoided by ¹⁵N addition several times that of natural abundance, re-

mineralization of recently added ¹⁵N can be tested by the appearance of labelled N in the NH_4^+ pool after addition of labelled NO_3^- and whether zero- or first-order kinetics should be applied can be tested by several successive samplings. Up to now, there has been no 'method' available for critical testing of the assumption of equilibrium and identical behaviour between added and native N pools. But, the method of data analysis presented in Paper III offers a step towards the validation of this assumption.

Predicting N mineralization from soil organic matter - a chimera?

Processes that substantially contribute to net N mineralization have to be identified and quantified when a mechanistic approach is used to predict N mineralization from soil organic matter. Gross N mineralization is the process supplying mineral N from soil organic matter and its quantification is the first step in a mechanistic approach. Evidently, there were some uncertainties in the estimation of gross N mineralization rates in Paper II. Nonetheless, I want to stress the following question: Does the estimation of these rates contribute to a better understanding of the relation between soil organic matter and N mineralization? Processes that remove N from the mineral N pool also have to be considered in a mechanistic approach. N immobilization is an important process that removes N from the mineral N pool and its quantification is therefore the next step in a mechanistic approach. This raises the question: Is it possible to determine N immobilization in soils? In conclusion, I want to discuss the question: Can a mechanistic approach be used to predict N mineralization in the field?

Gross N mineralization was approximately proportional to C mineralization (Figure 4 in Paper II), which is in line with mechanistic models that estimate gross N mineralization from C mineralization (*e.g.* Jenkinson & Rayner, 1977; Smith *et al.* 1997; Jansson & Karlberg, 2001; Kätterer & Andrén, 2001). For example, the SUNDIAL model (Smith *et al.*, 1997) estimates gross N mineralization from C mineralization with knowledge of the C-to-N ratio of the decomposing material, the microbial C use efficiency (α), *i.e.* the amounts of C incorporated into microbial tissues, and the fraction of soil organic matter stabilized (β) (equation 2):

gross N mineralization =
$$\frac{\left(\frac{C \text{ mineralization}}{1 - (\alpha + \beta)}\right)}{C - to - N \text{ ratio of the decomposing material}}$$
(2)

This model has been found to give adequate prediction of gross N mineralization from C mineralization in the field (Murphy *et al.*, 2003). Despite the differences in the quality of total soil organic matter, the proportionality between C and gross N mineralization suggests that the quality, *i.e.* the C-to-N ratio, of the organic matter

undergoing decomposition and the sum of α and β are approximately the same among those soils. The unlikely alternative is that the C-to-N ratio of the decomposing material and the sum of α and β may differ among the soils, but in opposing directions, so that applying equation (2) gives proportionality between C and gross N mineralization. The C-to-N ratio of the decomposing material as part of stabilized soil organic matter is rarely known. But, using the gross N and C mineralization data in Paper II and assuming a factor of 0.42 for the sum of α and β (derived from equation 5 in Bradbury et al., 1993) resulted in an average C-to-N ratio of 9 for the decomposing material. Thus, applying equation (2) to calculate the C-to-N ratio of the decomposing material suggested that N-rich organic material was subjected to microbial decomposition. Although the proportionality between C and gross N mineralization suggests that C mineralization may be used as a predictor for gross N mineralization, further examination is needed of whether the same proportionality is valid among other soils. Moreover, the validity of the assumption of 'equilibrium and identical behaviour between added and native N pools' has to be tested since preferential use of added N may be a more common occurrence in ¹⁵N isotope dilution studies than hitherto thought. Testing this assumption is needed to substantiate the validity of gross N rate estimates in Paper II and its relation to C mineralization rates.

Albeit that gross N mineralization may be predicted from C mineralization, this relation is only the very first step in a mechanistic approach to enable prediction of net N mineralization from soil organic matter, which is of interest for crop N availability. The next step is to estimate N immobilization and to find a predictor for this process. Differences between gross and net N mineralization suggested substantial N immobilization in all treatments (Table 3 in Paper II), but it was not possible to obtain reliable N immobilization rates by measuring ¹⁵N in the microbial biomass or determination of residual ¹⁵N in soils after extraction due to methodological problems (data not shown). Varying amounts of N immobilization, depending on methods used, are also reported in the literature (Ledgard et al., 1998; Hatch et al., 2000; Andersen & Jensen, 2001). This raises the question of which method, if any, gives the true rates of N immobilization. As discussed above, the free-light fraction with its wide C-to-N ratio would be a likely candidate as a pool providing C to drive immobilization. It made a substantial contribution to the amount C mineralized in soils incubated for 27 weeks, which suggests that free-light fraction material is an important pool susceptible to microbial decomposition. Determination of amount and C-to-N ratio of the freelight fraction obtained by density fractionation (e.g. Golchin et al., 1994 a, b) may therefore be a good predictor for N immobilization rates in soils. But, due to the lack of reliable N immobilization estimates, it was not possible to quantify the relation between free-light fraction and N immobilization in the soils. It seems that estimation of N immobilization rather than gross N mineralization is the most difficult step in predicting net N mineralization from soil organic matter when using a mechanistic approach. The development of methods for quantification of N immobilization in soils needs therefore further attention.

C mineralization and possibly the free-light fraction may be used as predictors for gross N mineralization and N immobilization, respectively. The differences

between the latter two will then give an estimate of net N mineralization from soil organic matter. Although this simplistic approach may suffice to predict N mineralization in soils under standardized conditions (i.e. soils incubated in the laboratory), it is not sufficient to predict N mineralization under field conditions. In the field, measuring C mineralization is complicated and a predictor for C mineralization is therefore needed. The amounts of C mineralized were linearly related to amount of soil organic C (Figure 2 in Paper II and Figure 4), while they were proportional to C losses from the free-light fraction (Figure 6). Both soil organic matter and the free-light fraction may therefore be appropriate predictors for C mineralization. Total soil organic matter alone is, however, a poor predictor for C mineralization, as decomposition rates are lower and more of the added organic matter remains in fine textured compared to coarse textured soils (Hassink et al., 1993; Hassink, 1995; Strong et al., 1999). Physical protection of soil organic matter may play a more important role in clay than in sandy soils. It is therefore likely that in clay soils less organic matter is susceptible to decomposition per unit soil organic C compared to that in sandy soils. Consequently, the importance of physical protection on organic matter decomposition has in some way to be taken into account when predicting C mineralization. There is little doubt about the existence of physical protection, but little is known about the factors that control this process. Obviously, soil texture affects physical protection of soil organic matter, but it is difficult to quantify the relation between these two. Fundamental studies on the relation between physical protection of soil organic matter and soil texture are needed, so that soil texture may be used as an additional predictor for C mineralization besides total soil organic C and the amount of free-light fraction C.

Apparently, predicting net N mineralization in practice requires additional variables and not only the estimation of gross N mineralization and N immobilization. For example, nitrate leaching and denitrification can contribute significantly to N losses from the mineral N pool and indices of the susceptibility of soils to these losses are needed. Further, variables have to be found that identify outliers, which do not follow the above-mentioned relations (*e.g.* the sawdust treatment was an outlier in the relation between C and gross N mineralization; and farmyard-manure-amended soils mineralized less C in relation to soil organic C, but mineralized more C in relation to C losses from the free-light fraction). Given the complexity of the N cycle, it is a chimera to believe that one single variable will succeed in predicting N mineralization from soil organic matter, free-light fraction, C mineralization, soil texture *etc.*) that are based on a mechanistic relation to N processes may, however, succeed in adequately estimating N mineralization from soil organic matter.

Conclusions – Something new under the sun?

What has been is what will be, and what is done is what will be done; and there is nothing new under the sun. Is there a thing of which it is said, 'See this is new?' It has been already, in the ages before us. There is no remembrance of former things nor will there be any remembrance of later things yet to happen - Ecclesiastes 1:9-11

The N cycle was largely formulated in the late 50s by Jansson (1958) and it has been extensively studied in the last decades. But, it is difficult to grade and summarize the findings of studies concerning prediction of N mineralization from soil organic matter because there are so many of them. However, there is not much point to science, if the presumption 'there is no remembrance of former things' is taken to be the case. Is there 'something new' in the present thesis? What conclusions can be drawn from the experiments that I have carried out in the past four years? I want to emphasize the following achievements, in the hope that 'there will be remembrance' in the future:

- Lysis of microbial biomass contributes up to two-third of the C and N flush upon freezing and thawing, but the mechanism and source of the remaining one-third is not known.
- Freezing and thawing of soils during late winter and early spring is of little importance to crop N availability in spring.
- The amount of soil organic matter is a major determinant of gross N mineralization, but the quality also affects gross N mineralization.
- Gross N mineralization is proportional to C mineralization in soils, so that C mineralization may be used as a predictor for gross N mineralization.
- Gross N mineralization may be accompanied by substantial N immobilization. But, it is difficult to evaluate how the quality of past organic matter affects N immobilization and thus net N mineralization from the pool of soil organic matter, since reliable N immobilization estimates are missing.
- The ¹⁵N isotope dilution technique is a method that is and will be based on several assumptions. The potentially large impact of preferential use of added N on the estimated rate parameters warrants further examination of the validity of ¹⁵N isotope dilution technique to estimate gross N processes.

References

- Ågren, G.I. & Bosatta, E. 1996. *Theoretical Ecosystem Ecology*. Understanding Element Cycles. Cambridge University Press.
- Andersen, M.K. & Jensen, L.S. 2001. Low soil temperature effects on short-term gross N mineralisation-immobilisation turnover after incorporation of a green manure. *Soil Biology and Biochemistry* 33, 511-521.
- Andrén, O. & Kätterer, T. 1997. ICBM the Introductory Carbon Balance Model for exploration of soil carbon balances. *Ecological Applications* 7, 1226-1236.
- Appel, T. 1998. Non-biomass soil organic N the substrate for N mineralization flushes following soil drying-rewetting and for organic N rendered CaCl₂-extractable upon soil drying. *Soil Biology and Biochemistry* 30, 1445-1456.
- Azam, F., Malik, K.A. & Hussain, F. 1986. Microbial biomass and mineralizationimmobilization of nitrogen in some agricultural soils. *Biology and Fertility of Soils* 2, 157-163.
- Balesdent, J., Besnard, E., Arrouays, D. & Chenu, C. 1998. The dynamics of carbon in particle-size fractions of soil in a forest-cultivation sequence. *Plant and Soil 201*, 49-57.
- Barak, P., Molina, J.A.E., Hadas, A. & Clapp, C.E. 1990. Mineralisation of amino acids and evidence for direct assimilation of organic nitrogen. *Soil Science Society American Journal* 54, 769-774.
- Barraclough, D. 1991. The use of mean pool abundance to interpret ¹⁵N tracer experiments I. Theory. *Plant and Soil 131*, 89-96.
- Barraclough, D. 1997. The direct or MIT route for nitrogen immobilization: A ¹⁵N mirror image study with leucine and glycine. *Soil Biology and Biochemistry* 29, 101-108.
- Beare, M.H., Cabrera, M.L., Hendrix, P.F. & Coleman, D.C. 1994a. Aggregate-protected and unprotected organic-matter pools in conventional-tillage and no-tillage soils. *Soil Science Society American Journal* 58, 787-795.
- Beare, M.H., Hendrix, P.F. & Coleman, D.C. 1994b. Water-stable aggregates and organicmatter fractions in conventional-tillage and no-tillage soils. *Soil Science Society American Journal* 58, 777-786.
- Besnard, E., Chenu, C., Balesdent, J., Puget, P. & Arrouays, D. 1996. Fate of particulate organic matter in soil aggregates during cultivation. *European Journal of Soil Science* 47, 495-503.
- Bjarnason, S. 1987. Immobilization and re-mineralization of ammonium and nitrate after addition of different energy sources to soil. *Plant and Soil* 97, 381-389.
- Bjarnason, S. 1988. Calculation of gross nitrogen immobilization and mineralization in soil. *Journal of Soil Science* 39, 393-406.
- Blackburn, T.H. 1979. Method for measuring rates of NH₄⁺ turnover in anoxic marine sediments, using a ¹⁵N-NH₄⁺ dilution technique. *Applied and Environmental Microbiology* 37, 760-765.
- Bonde, T.A., Christensen, B.T. & Cerri, C.C. 1992. Dynamics of soil organic matter as reflected by natural ¹³C abundance in particle size fractions of forested and cultivated oxisols. *Soil Biology and Biochemistry* 24, 275-277.
- Bosatta, E. & Ågren, G.I. 1985. Theoretical analysis of decomposition of heterogeneous substrates. Soil Biology and Biochemistry 17, 601-610.
- Bradbury, N.J., Whitmore, A.P., Hart, P.B.S & Jenkinson D.S. 1993. Modelling the fate of nitrogen in crop and soil in the years following application of ¹⁵N-labelled fertilizer to winter wheat. *Journal of Agricultural Science, Cambridge 121*, 363-379.
- Bundy, L.G. & Meisinger, J.J. 1994. Nitrogen Availability Indices. In: Weaver, R.W. (Ed.). Methods of Soil Analysis, Part 2 - Microbiological and Biochemical Properties. SSSA Book Series, no.5, Madison. pp. 951-984.
- Burger, M. & Jackson, L.E. 2003. Microbial immobilization of ammonium and nitrate in relation to ammonification and nitrification rates in organic and conventional cropping systems. *Soil Biology and Biochemistry* 35, 29-36.
- Chaussod, R., Houot, S., Guiraud, G. & Hétier, J.M. 1988. Size and Turnover of the Microbial Biomass in Agricultural Soils: Laboratory and Field Measurements. In:

Jenkinson, D.S. & Smith, K.A. (Eds.). *Nitrogen in Agricultural Soils*. Elsevier, London. pp. 312-326.

- Dahlin, S. & Witter, E. 1998. Can the low microbial biomass C-to-organic C ratio in an acid and a metal contaminated soil be explained by differences in the substrate utilization efficiency and maintenance requirements? *Soil Biology and Biochemistry* 30, 633-641.
- Davidson, E.A., Hart, S.C., Shanks, C.A. & Firestone, M.K. 1991. Measuring gross nitrogen mineralization, immobilization, and nitrification by ¹⁵N isotopic pool dilution in intact soil cores. *Journal of Soil Science* 42, 335-349.
- Davidson, E.A., Hart, S.C. and Firestone, M.K. 1992. Internal cycling of nitrate in soils of a mature coniferous forest. *Ecology* 73, 1148-1156.
- Degens, B.P. & Sparling, G.P. 1995. Repeated wet-dry cycles do not accelerate the mineralization of organic C involved in the macro-aggregation of a sandy loam soil. *Plant and Soil 175*, 197-203.
- DeLuca, T.H., Keeney, D.R. & McCarty, G.W. 1992. Effect of freeze-thaw events on mineralization of soil nitrogen. *Biology and Fertility of Soils 14*, 116-120.
- Drury, C.F., Voroney, R.P. & Beauchamp, E.G. 1991. Availability of NH₄⁺-N to microorganisms and the soil internal N cycle. *Soil Biology and Biochemistry* 23, 165-169.
- Edwards, L.M. 1991. The effect of alternate freezing and thawing on aggregate stability and aggregate size distribution of some Prince Edward Island soils. *Journal of Soil Science* 42, 193-204.
- Elliott, E.T. 1986. Aggregate structure and carbon, nitrogen, and phosphorus in native and cultivated soils. *Soil Science Society American Journal* 50, 627-633.
- Eriksson, J., Andersson, A. & Andersson, R. 1997. *Current status of Swedish arable soils*. Swedish Environmental Protection Agency, Stockholm.
- FAO 1988. Soil map of the world. Revised legend. World Soil Resources Report 60, FAO Rome. 117 pp.
- Foster, R.C. 1985. In situ localization of organic matter in soils. *Quaestiones Entomologicae* 21, 609-633.
- Gibbs, P. & Barraclough, D. 1998. Gross mineralisation of nitrogen during the decomposition of leaf protein I (ribulose 1,5-diphosphate carboxylase) in the presence or absence of sucrose. *Soil Biology and Biochemistry 30*, 1821-1827.
- Goerges, T. & Dittert, K. 1998. Improved diffusion technique for N-15 : N-14 analysis of ammonium and nitrate from aqueous samples by stable isotope spectrometry. *Communications in Soil Science and Plant Analysis 29*, 361-368.
- Golchin, A., Baldock, J.A. & Oades, J.M. 1998. A Model Linking Organic Matter Decomposition, Chemistry, and Aggregate Dynamics. In: Lal, R., Kimble, J.M., Follett, R.F. & Stewart, B.A. (Eds.). Soil Processes and the Carbon Cycle, CRC Press, Boca Raton, Boston, New York, Washington, London. pp. 245-266.
- Golchin, A., Oades, J.M., Skjemstad, J.O. & Clarke, P. 1994a. Soil-structure and carbon cycling. *Australian Journal of Soil Research* 32, 1043-1068.
- Golchin, A., Oades, J.M., Skjemstad, J.O. & Clarke, P. 1994b. Study of free and occluded particulate organic-matter in soils by solid-state C-13 CP/MAS NMR-spectroscopy and scanning electron-microscopy. *Australian Journal of Soil Research* 32, 285-309.
- Greenland, D.J. & Ford, G.W. 1964. Separation of partially humified organic materials from soils by ultrasonic dispersion. *Transaction of 8th International Congress of Soil Science in Bucharest. II*, 137-147.
- Gregorich, E.G., Kachanoski, R.G. & Voroney, R.P. 1989. Carbon mineralization in soil size fractions after various amounts of aggregate disruption. *Journal of Soil Science 40*, 649-659.
- Gregorich, E.G., Carter, M.R. Angers, D.A., Monreal, C.M & Ellert B.H. 1994. Towards a minimum data set to assess soil organic matter quality in agricultural soils. *Canadian Journal of Soil Science* 72, 367-385.
- Groffman, P.M., Hardy, J.P., Nolan, S., Fitzhugh, R.D., Driscoll, C.T. & Fahey, T.J. 1999. Snow depth, soil frost and nutrient loss in a northern hardwood forest. *Hydrological Processes 13*, 2275-2286.

- Hadas, A., Molina, J.A.E., Feigenbaum, S. & Clapp, C.E. 1987. Simulation of ¹⁵N immobilisation by the model NCSOIL. Soil Science Society American Journal 51,102-106.
- Hansen, S., Jensen, H.E., Nielsen, N.E. & Svendsen, H. 1991. Simulation of nitrogen dynamics and biomass production in winter wheat using the Danish simulation model DAISY. *Fertilizer Research* 27, 245-259.
- Hassink, J. 1995. Density fractions of soil macroorganic matter and microbial biomass as predictors of C and N mineralization. *Soil Biology and Biochemistry* 27, 1099-1108.
- Hassink, J., Bouwman, L.A., Zwart, K.B., Bloem, J. & Brussaard, L. 1993. Relationships between soil texture, physical protection of organic-matter, soil biota, and Cmineralization and N-mineralization in grassland soils. *Geoderma* 57, 105-128.
- Hatch, D.J., Jarvis, S.C., Parkinson, R.J. & Lovell, R.D. 2000. Combining field incubation with ¹⁵N labelling to examine N transformations in low to high intensity grassland management systems. *Biology and Fertility of Soils 30*, 492-499.
- Högberg, P. 1997. Tansley review No 95 N-15 natural abundance in soil-plant systems. *New Phytologist 137*, 179-203.
- Hsieh, Y.P. 1992. Pool size and mean age of stable soil organic-carbon in cropland. *Soil Science Society American Journal* 56, 460-464.
- Hyvönen R., Ågren, G.I. & Andrén, O. 1996. Modelling long-term carbon and nitrogen dynamics in an arable soil receiving organic matter. *Ecological Applications* 6, 1345-1354.
- Jansson, S.L. 1958. Tracer studies on nitrogen transformations in soil with special attention to mineralization-immobilization relationships. *Annuals of the Royal Agricultural College of Sweden 24*, 101-361.
- Jansson, S.L. & Persson, J. 1982. Mineralization and Immobilization of Soil Nitrogen. In: Stevenson, F.J. (Ed.). *Nitrogen in Agricultural Soils*. American Society of Agronomy Monograph no. 22, South Segoe Road, Madison. pp. 220-252.
- Jansson, P.E. & Karlberg, L. 2001. Coupled Heat and Mass Transfer Model for Soil-Plant-Atmosphere Systems. Royal Institute of Technology, Department of Civil and Environmental Engineering, Stockholm. 321 pp.
- Janzen, H.H., Campbell, C.A., Brandt, S.A., Lafond, G.P. & Townley-Smith, L. 1992. Light fraction organic matter in soils from long-term rotations. *Soil Science Society American Journal* 56, 1799-1806.
- Jarvis, S.C., Stockdale, E.A., Shepherd, M.A. & Powlson, D.S. 1996. Nitrogen mineralization in temperate agricultural soils: Processes and measurement. Advances in Agronomy 57, 187-235.
- Jastrow, J.D. & Miller, R.M. 1998. Soil Aggregate Stabilization and Carbon Sequestration: Feedbacks through Organo-mineral Associations. In: Lal, R., Kimble, J.M., Follett, R.F. & Stewart, B.A. (Eds), Soil Processes and the Carbon Cycle. CRC Press, Boca Raton, Boston, New York, Washington, London, pp. 207-223.
- Jenkinson, D.S. 1977. Studies on the decomposition of plant material in soil. V. Journal of Soil Science 28, 424-434.
- Jenkinson, D.S. 1990. The turnover of organic-carbon and nitrogen in soil. *Philosophical Transactions of the Royal Society of London Series B-Biological Sciences* 329, 361-368.
- Jenkinson, D.S. & Powlson, D.S. 1976. The effects of biocidal treatments on metabolism in soil - V: A method for measuring soil biomass. *Soil Biology and Biochemistry* 8, 209-213.
- Jenkinson, D.S. & Rayner, J.H. 1977. The turnover of soil organic matter in some of the Rothamsted classical experiments. *Soil Science 123*, 298-305.
- Kandeler, E., Stemmer, M. & Klimanek, E.M. 1999. Response of soil microbial biomass, urease and xylanase within particle size fractions to long-term soil management. *Soil Biology and Biochemistry* 31, 261-273.
- Kätterer, T. & Andrén, O. 2001. The ICBM family of analytically solved models of soil carbon, nitrogen and microbial biomass dynamics - descriptions and application examples. *Ecological Modelling 136*, 191-207.

- Kätterer, T., Reichstein, M., Andrén, O. & Lomander, A. 1998. Temperature dependence of organic matter decomposition: a critical review using literature data analyzed with different models. *Biology and Fertility of Soils* 27, 258-262.
- Keeney, D.R. 1982. Nitrogen availability indices. In: *Methods of Soil Analysis*, Agronomy 9, part 2, pp. 711-722.
- Kemper, W.D. & Rosenau, R.C. 1986. Aggregate Stability and Size Distribution. In: Klute, A. (Ed), *Methods of Soil Analysis, Part 1. Physical and Mineralogical Methods.* American Society of Agronomy Monograph no. 9 (2nd Edition), Madison. pp. 425-442.
- Kieft, T.L., Soroker, E. & Firestone, M.K. 1987. Microbial biomass response to a rapid increase in water potential when dry soil is wetted. *Soil Biology and Biochemistry 19*, 119-126.
- Kirchmann, H., Persson, J. & Carlgren, K. 1991. The Ultuna Long-Term Soil Organic Matter Experiment, 1956-1991. Department of Soil Sciences. Reports and Dissertations 17, Uppsala.
- Kirkham, D. & Bartholomew, W.V. 1954. Equations for following nutrient transformations in soil utilizing tracer data. *Soil Science Society of America, Proceedings* 18, 33-34.
- Kirkham, D. & Bartholomew, W.V. 1955. Equations for following nutrient transformations in soil utilizing tracer data. II. Soil Science Society of America, Proceedings 19, 189-192.
- Ledgard, S.F., Jarvis, S.C. & Hatch, D.J. 1998. Short-term nitrogen fluxes in grassland soils under different long-term nitrogen management regimes. *Soil Biology and Biochemistry* 30, 1233-1241.
- Lehrsch, G.A. 1998. Freeze-thaw cycles increase near-surface aggregate stability. *Soil Science 163*, 63-70.
- Lehrsch, G.A., Sojka, R.E., Carter, D.L. & Jolley, P.M. 1991. Freezing effects on aggregate stability affected by texture, mineralogy, and organic matter. *Soil Science Society American Journal* 55, 1401-1406.
- Lomander, A., Kätterer, T. & Andrén O. 1998. Carbon dioxide evolution from top- and subsoil as affected by moisture and constant and fluctuating temperature. *Soil Biology and Biochemistry 30*, 2017-2022.
- Luxhøi, J., Nielsen, N.E. & Jensen, L.S. 2003. Influence of ¹⁵NH₄⁺-application on gross N turnover rates in soil. *Soil Biology and Biochemistry* 35, 603-606.
- Magid, J., Kjaergaard, C., Gorissen, A. & Kuikman, P.J. 1999. Drying and rewetting of a loamy sand soil did not increase the turnover of native organic matter, but retarded the decomposition of added ¹⁴C-labelled plant material. *Soil Biology and Biochemistry 31*, 595-602.
- Martin, J.P. & Haider, K. 1986. Influence of Mineral Colloids on Turnover Rates of Soil Organic Carbon. In: Huang, P.M. & Schnitzer, M. (Eds.). *Interactions of Soil Minerals* with Natural Organics and Microbes, Special Publication 17, SSSA, Madison. pp. 283-304.
- Mary, B., Recous, S. & Robin, D. 1998. A model for calculating nitrogen fluxes in soil using ¹⁵N tracing. *Soil Biology and Biochemistry 30*, 1963-1979.
- Mcdonald, A.J., Powlson, D.S., Poulton, P.R. & Jenkinson, D.S. 1989. Unused fertiliser nitrogen in arable soils Its contribution to nitrate leaching. *Journal Science Food Agriculture* 46, 407-419.
- McTaggart, I.P. & Smith, K.A. 1993. Estimation of potentially mineralizable nitrogen in soils by KCl extraction. II. Comparison with plant uptake in the field. *Plant and Soil 157*, 175-184.
- Mendum, T.A., Sockett, R.E. & Hirsch, P.R. 1999. Use of molecular and isotopic techniques to monitor the response of autotrophic ammonia-oxidizing populations of the beta subdivision of the class proteobacteria in arable soils to nitrogen fertilizer. *Applied and Environmental Microbiology* 65, 4155-4162.
- Monaghan, R. 1995. Errors in estimates of gross rates of nitrogen mineralization due to non-uniform distributions of ¹⁵N label. *Soil Biology and Biochemistry* 27, 855-859.
- Murphy, D.V., Bhogal, A., Shepherd, M., Goulding, K.W.T., Jarvis, S.C., Barraclough, D. & Gaunt, J.L. 1999. Comparison of ¹⁵N labelling methods to measure gross nitrogen mineralisation. *Soil Biology and Biochemistry 31*, 2015-2024.

- Murphy, D.V., Recous, S., Stockdale, E.A., Fillery, I.R.P., Jensen, L.S., Hatch, D.J. & Goulding, K.W.T. 2003. Gross nitrogen fluxes in soil: Theory, measurement and application of ¹⁵N pool dilution techniques. *Advances in Agronomy* 79, 69-118.
- Myrold, D.D. & Tiedje, J.M. 1986. Simultaneous estimation of several nitrogen cycle rates using ¹⁵N: Theory and application. *Soil Biology and Biochemistry 18*, 559-568.
- Nason, G.E. & Myrold, D.D. 1991. ¹⁵N in soil research: appropriate application of rate estimation procedures. *Agriculture, Ecosystems and Environment 34*, 427-441.
- Nira, R., Hashimoto, T., Matsuzaki, M. & Nishimune, A. 1996. Nitrogen transformations and availability in soils with application of fumigants. *Soil Science and Plant Nutrition* 42, 261-268.
- Nishio, T., Kanamori, T. & Fujimoto, T. 1985. Nitrogen transformation in an aerobic soil as determined by a ¹⁵NH₄⁺ dilution technique. *Soil Biology and Biochemistry 17*, 149-154.
- Oades, J.M. & Ladd, J.N. 1977. Biochemical properties: carbon and nitrogen metabolism. In: Russell, J.S. & Greacen, E.L. (Eds.). Soil Factors in Crop Production in a Semi-Arid Environment, University of Queensland Press, Queensland. pp. 127-160.
- Ocio, J.A., Martinez, J. & Brooks, P.C. 1991. Contribution of straw-derived N to total microbial biomass N following incorporation of cereal straw to soil. *Soil Biology and Biochemistry* 23, 655-659.
- O'Dowd, R.W., Barraclough, D. & Hopkins, D.W. 1999. Nitrogen and carbon mineralization in soil amended with D- and L-leucine. *Soil Biology and Biochemistry 31*, 1573-1578.
- Parton W.J., Schimel, D.S., Cole, C.V. & Ojima, D.S. 1987. Analysis of factors controlling soil organic matter levels in great plains grasslands. *Soil Science Society American Journal* 51, 1173-1179.

Paul, E.A, 1984. Dynamics of organic matter in soils. Plant and Soil 76, 275-285.

- Paul, E.A. & Juma, N.G. 1981. Mineralization and immobilization of soil nitrogen by microorganisms. In: Clark, F.E. & Rosswall, (Eds.). *Terrestrial Nitrogen Cycles. Processes, Ecosystems, Strategies and Management Impacts*, Ecological Bulletin 33, Stockholm. pp. 179-195.
- Paustian, K., Parton, W.J. & Persson, J. 1992. Modeling soil organic-matter in organicamended and nitrogen-fertilized long-term plots. *Soil Science Society American Journal* 56, 476-488.
- Piccolo, A. 1996. Humus and Soil Conservation. In: A. Piccolo (Ed.). *Humic Substances in Terrestrial Ecosystems*, Elsevier. pp. 225-264.
- Powlson, D.S. 1997. Integrating agricultural nutrient management with environmental objectives current state and future prospects. *Proceedings of the Fertilizer Society 402*, 42 pp.
- Powlson, D.S. & Barraclough, D. 1992. Mineralization and Assimilation in Soil-Plant Systems. In: Knowles, R. & Blackburn, T.H. (Eds.). *Nitrogen Isotope Techniques*. Academic Press, Inc.; Harcourt Brace Jovanovich, San Diego, New York, Boston, London, Sydney, Tokyo, Toronto. pp. 209-242.
- Recous, S., Mary, B. & Faurie, G. 1990. Microbial immobilization of ammonium and nitrate in cultivated soils. *Soil Biology and Biochemistry* 22, 913-922.
- Recous, S., Aita, C. & Mary, B. 1999. In situ changes in gross N transformations in bare soil after addition of straw. Soil Biology and Biochemistry 31, 119-133.
- Rice, C.W. & Tiedje, J.M. 1989. Regulation of nitrate assimilation by ammonium in soils and in isolated soil-microorganisms. *Soil Biology and Biochemistry* 21, 597-602.
- Rijtema, P.E. & Kroes, J.G. 1991. Some results of nitrogen simulations with model ANIMO. *Fertilizer Research* 27, 189-198.
- Saggar, S., Parshotam, A., Sparling, G.P., Feltham, C.W. & Hart, P.B.S. 1996. ¹⁴C-labelled ryegrass turnover and residence times in soils varying in clay content and mineralogy. *Soil Biology and Biochemistry* 28, 1677-1686.
- Schimel, J.P. & Clein, J.S. 1996. Microbial response to freeze-thaw cycles in tundra and taiga soils. *Soil Biology and Biochemistry* 28, 1061-1066.
- Schimel, J.P., Jackson, L.E. & Firestone, M.K. 1989. Spatial and temporal effects on plant microbial competition for inorganic nitrogen in a California annual grassland. *Soil Biology and Biochemistry* 21, 1059-1066.

- Schnitzer, M. 2000. A lifetime perspective on the chemistry of soil organic matter. *Advances in Agronomy* 68, 1-58.
- Silgram, M. & Shepherd, M.A. 1999. The effects of cultivation on soil nitrogen mineralization. *Advances in Agronomy* 65, 267-311.
- Skogland, T., Lomeland, S. & Goksøyr, J. 1988. Respiratory burst after freezing and thawing of soil: Experiments with soil bacteria. *Soil Biology and Biochemistry* 20, 851-856.
- Smith, C.J., Chalk, P.M., Crawford, D.M. & Wood, J.T. 1994. Estimating gross nitrogen mineralization and immobilization rates in anaerobic and aerobic soil suspensions. *Soil Science Society American Journal* 58, 1652-1660.
- Smith, P., Smith, J.U., Powlson, D.S., McGill, W.B., Arah, J.R.M., Chertov, O.G., Coleman, K., Franko, U., Frolking, S., Jenkinson, D.S., Jensen, L.S., Kelly, R.H., Klein-Gunnewiek, H., Komarov, A.S., Li, C., Molina, J.A.E., Mueller, T., Parton, W.J., Thornley, J.H.M. & Whitmore, A.P. 1997. A comparison of the performance of nine soil organic matter models using datasets from seven long-term experiments. *Geoderma 81*, 153-225.
- Soil Survey Staff 1987. *Keys to Soil taxonomy* (3rd printing). SMSS Technical Monograph no. 6, Ithaca, New York.
- Sollins, P., Spycher, G. & Glassman, C.A. 1984. Net nitrogen mineralization from lightand heavy-fraction forest soil organic matter. *Soil Biology and Biochemistry* 16, 31-37.
- Sørensen, P. 2001. Short-term nitrogen transformations in soil amended with animal manure. *Soil Biology and Biochemistry 33*, 1211-1216.
- Soulides, D.A. & Allison, F.E. 1961. Effect of drying and freezing soils on carbon dioxide production, available mineral nutrients, aggregation, and bacterial population. *Soil Science* 91, 291-298.
- Stanford, G. 1982. Assessment of Soil Nitrogen Availability. In: Stevenson, F.J. (Ed.), *Nitrogen in Agricultural Soils*. American Society of Agronomy Monograph no. 22, South Segoe Road, Madison. pp. 651-688.
- Stemmer, M., Gerzabek, M.H. & Kandeler, E. 1998. Organic matter and enzyme activity in particle-size fractions of soils obtained after low-energy sonication. *Soil Biology and Biochemistry* 30, 9-17.
- Stockdale, E.A., Davies, M.G., Koch, M., Rees, R.M. & Vinten, A.J.A. 1994. Assessment of the problems associated with measuring gross mineralization rates in soil cores. In: Neetson, J.J., Hassink, J. (Eds.). *Nitrogen Mineralization in Agricultural Soils*. Proceedings Symposium, Institute for Soil Fertility Research, Haren, NL, 19-20 April 1993. AB-DLO Thema's, AB-DLO, Haren. pp. 95-110.
- Stott, E., Kassin, G., Jarrell, W.M., Martin, J.P. & Haider, K. 1983. Stabilization and incorporation into biomass of specific plant carbons during biodegradation in soil. *Plant* and Soil 70, 15-26.
- Strickland, T.C., Sollins, P., Rudd, N. & Schimel, D.S. 1992. Rapid stabilization and mobilization of ¹⁵N in forest and range soils. *Soil Biology and Biochemistry* 24, 849-855.
- Strong, D.T., Sale, P.G. & Helyar, K.R. 1999. The influence of the soil matrix on nitrogen mineralisation and nitrification. IV. Texture. *Australian Journal of Soil Research* 37, 329-344.
- Swift, M.J., Heal, O.W. & Anderson, J.M., 1979. *Decomposition in Terrestrial Ecosystems*. Studies in Ecology volume 5. Blackwell Scientific Publications, Oxford.
- Tisdall, J.M. & Oades, J.M. 1982. Organic matter and water-stable aggregates in soils. *Journal of Soil Science 33*, 141-163.
- van Gestel, M., Merckx, R. & Vlassak, K. 1996. Spatial distribution of microbial biomass in microaggregates of a silty-loam soil and the relation with the resistance of microorganisms to soil drying. *Soil Biology and Biochemistry* 28, 503-510.
- van Veen, J.A., Ladd, J.N. & Frissel, M.J. 1984. Modelling C and N turnover through the microbial biomass on soil. *Plant and Soil* 76, 257-274.
- Waksman, S.A. & Gerretsen, F.C. 1931. Influence of temperature and moisture upon the nature and extent of decomposition of plant residues by microorganisms. *Ecology* 12, 33-60.

- Wang, F.L. & Bettany, J.R. 1993. Influence of freeze-thaw and flooding on the loss of soluble organic carbon and carbon dioxide from soil. *Journal of Environmental Quality* 22, 709-714.
- Watson, C.J., Travers, G., Kilpatrick, D.J., Laidlaw, A.S. & O'Riordan, E. 2000. Overestimation of gross N transformation rates in grassland soils due to non-uniform exploitation of applied and native pools. *Soil Biology and Biochemistry* 32, 2019-2030.
- Wessel, W.W. & Tietema, A. 1992. Calculating gross N transformation rates of ¹⁵N pool dilution experiments with acid forest litter: Analytical and numerical approaches. *Soil Biology and Biochemistry* 24, 931-942.
- Willison, T.W., Baker, J.C., Murphy, D.V. & Goulding, K.W.T. 1998. Comparison of a wet and dry ¹⁵N isotopic dilution technique as a short-term nitrification assay. *Soil Biology* and Biochemistry 30, 661-663.
- Wilson, M.A. 1987. NMR-Techniques and Application in Geochemistry and Soil Chemistry. Pergamon Press, Oxford.
- Witter, E. 1996. Soil C balance in a long-term field experiment in relation to the size of the microbial biomass. *Biology and Fertility of Soils 23*, 33-37.
- Zibilske, L.M. 1994. Carbon Mineralization. In: Weaver, R.W. (Ed.). Methods of Soil Analysis, Part 2 - Microbiological and Biochemical Properties. SSSA Book Series, no.5, Madison. pp. 835-863.

Acknowledgments

My sincere gratitude goes to the many people who have enabled me to carry out the present work. I have learned a lot from each of you (not just scientific things, but also other things...).

Patience and endurance do more than strength and fury (Jean de La Fontaine). My first big thank you goes to Ernst Witter, my main supervisor, who has been amazingly patient with my manuscripts. You have encouraged me to continue, when I wanted to give up, and without your support, I would have never ever got to the stage of being able to defend this PhD thesis. Thanks a lot for never ending discussions on the usability of the ¹⁵N isotope dilution technique. Your stringent criticism of this method and other scientific problems sometimes drove me to the edge of despair. But looking back, I am glad that you were so meticulous. One of my greatest challenges in the future will be learn an English word or expression that you do not know <u>and</u> to use it in the right context. I wish you all the best when you explore new avenues next year!

Equations are more important to me, because politics is for the present, but an equation is something for eternity (Albert Einstein). I do not know if Thomas Kätterer, my co-supervisor, agrees with this quotation from Einstein, but I have to admit that this thesis would have been impossible without equations. Thomas, you have always had an appropriate equation ready for all my questions, and I would have been lost without your help in finding missing ';' etc. in the SAS program code. I dearly wish I had a mathematical mind like yours.

I am grateful to Håkan Marstorp, my co-supervisor, for help with computer problems and stimulating discussions concerning everything from scientific to much more interesting things.

Many thanks to Shelagh Green for improving the language of my 'Swenglish-German' thesis manuscript. I appreciate Ernst and your invitation to stay in your cottage this summer. This enabled me to fully concentrate on my thesis while also having a Swedish holiday. I wonder if there is anyone in the world who thinks that labeling plastic bags is an inspiring job (at least I was very keen on doing this job, which kept me away on writing my thesis!).

I am very grateful for valuable comments on my manuscripts from the following people: Sigrun Dahlin, Dan Murphy, Olle Andrén, Martin Larsson and Ingvar Nilsson provided comments from different scientific perspectives, which together improved my thesis. Special thanks to Ingvar Nilsson, who passed my initial enquiry about the possibility of doing a PhD at SLU on to the right person about approximately five years ago.

Everyone who uses a mass spectrometer knows that this instrument has a life of its own. My thanks to Inger Juremalm for being patient with the 'mass spec' and measuring my ¹⁵N samples on this instrument. Thanks to Rose-Marie Eriksson for measuring mineral N in my samples on the TRAACS (not only the 'mass spec' has a life of its own, the TRAACS can sometimes also be very tricky). Further thanks go to Pär Hillström, who has thoroughly taken care of the Long-Term field experiment in the past years (or was it even in the past decades?). A big collective thanks to all those here at the department, especially the staff at the Division of Soil Fertility and Plant Nutrition that I have not mentioned yet. You were all willing to help me if I had a question or needed an extra pair of hands in the lab.

Many thanks to Richard Cookson for repeating the addition of hundreds of ${}^{15}N$ KCl extracts into scintillation vials (even though the problems with the ${}^{15}N$ diffusion method were not solved...^(D)). You made me laugh even when things were at their most difficult. Thanks for all advice concerning research, techniques and language *etc*.

My gratitude to all my (ex) PhD colleagues: Katarina, Gudrun, Petra, Helena, Anna, Sophie, Sara, MinHa, Barbro, Ingela, Erika, Gunilla, Pål, Stefan, Magnus, Göran, Erik, Thord. Without your support I would have not been able to cope with all the difficulties of being a PhD student!

Thanks to people outside my 'research world': Line, Joel, Corinna, Friedrich, Lisa, Bettina, Birgit, Lorna, James, Alex, Lotta, Malin T., Tomas, Nina, Linnéa, Karin, Sofia, Malin A., Kajsa. I appreciate you all! Your company makes me realize that there is so much more than just research.

Zu guter Letzt möchte ich meinen Eltern danken, die mich ermutigt und in jeder Weise unterstützt haben. Vor allem meiner Mutter möchte ich danken: Du hattest immer Zeit mir zuzuhören, wenn mir die Decke auf dem Kopf zu fallen drohte. Deine Geduld mit mir war und ist unbeschreiblich. Du bist einfach DIE BESTE!!!

This work was funded by the Swedish Research Council for Environment, Agricultural Sciences and Spatial Planning (FORMAS) and 'Stiftelsen Svensk Växtnäringsforskning' (Foundation for Swedish Research in Plant Nutrition).