# Planted Tree Fallows and Their Influence on Soil Fertility and Maize Production in East Africa

Nitrogen Fixation and Soil Nitrogen Dynamics

Lena Ståhl

Faculty of Forest Sciences Department of Forest Ecology Umeå

Doctoral thesis Swedish University of Agricultural Sciences Umeå 2005

# Acta Universitatis Agriculturae Sueciae

2005: 109

ISSN 1652-6880 ISBN 91-576-6908-2 © 2005 Lena Ståhl, Umeå Tryck: Arkitektkopia, Umeå 2005

#### **Abstract**

Ståhl, L. 2005. Planted tree fallows and their influences on soil fertility and maize production in East Africa. Nitrogen fixation and soil nitrogen dynamics. Doctor's dissertation.

ISSN1652-6880, ISBN 91-576-6908-2

Soil fertility depletion is a main constraint to food production in sub-Saharan Africa. This thesis concerns the potential of  $N_2$ -fixing trees to increase nitrogen inputs to agroforestry systems and accordingly to improve crop production. The suitability of five tropical tree species (including two  $N_2$ -fixing species, *Leucaena leucocephala* and *Prosopis chilensis*) for tree fallows in Tanzania were evaluated by comparing their leaf chemistry, their effects on soil properties and on maize growth. After five years fallow, the per cent total soil N was higher under *Prosopis* compared to under other tree species. Maize biomass production was higher on soils from *Leucaena* or *Prosopis* compared to grass fallow. *Prosopis* contributed 11% to the total soil C over a period of 8 years.

Field experiments in Kenya were performed to test a low-level <sup>15</sup>N-tracer technique to estimate biological nitrogen fixation in *Sesbania sesban* over an 18-months period, and to compare the effects of short-duration tree fallows on two subsequent maize harvests with natural fallow and continuous cropping. We estimated the N derived from atmosphere by *Sesbania* after 18 months to between 500 and 600 kg ha<sup>-1</sup>, depending on which plant parts were used for <sup>15</sup>N data and on the choice of reference species. We consider the <sup>15</sup>N dilution method to be appropriate for quantifying N<sub>2</sub> fixation in improved fallows in studies of young trees with high N<sub>2</sub>-fixing ability.

In an experiment examining the effects of tree fallows on subsequent maize crops approximately 70-90% of the N in *Sesbania*, and 50-70% in *Calliandra calothyrsus*, was derived from N<sub>2</sub>-fixation. The quantity of N added by N<sub>2</sub>-fixation, 280-360 kg N ha<sup>-1</sup> for Sesbania and 120-170 kg N ha<sup>-1</sup> for *Calliandra*, resulted in a positive N balance after two cropping seasons of 170-250 kg N ha<sup>-1</sup> and 90-140 kg N ha<sup>-1</sup> respectively. Both the content of inorganic N in the topsoil and the quantity of N mineralised during rainy seasons were higher after the *Sesbania* fallows than after the other treatments. The substantial accumulation of N in planted *Sesbania* demonstrated its potential to increase the sustainability of crop production on N-limited soils.

Key words: agroforestry, improved fallow, <sup>15</sup>N, N<sub>2</sub>-fixation, Sesbania sesban, woody legumes

Author's address: Lena Ståhl, Department of Forest Ecology, SLU, S-90183 Umeå, Sweden.



#### **Contents**

#### **Introduction, 7**

Agroforestry, 7 N<sub>2</sub> fixation in legumes, 9 *Quantifying BNF using <sup>15</sup>N, 10* Soil organic matter and soil N cycling, 11 Objectives, 12

#### Material and methods, 13

Experimental sites and plant material, 13 Sampling, analyses and design, 13 Site Mafiga, Tanzania (paper I), 13 Site Machakos, Kenya (papers II and III), 14

#### Results, 15

Effects of tree species on soils and maize growth after woody fallows in Mafiga, Tanzania. (Paper I), 15

Nitrogen fixation by Sesbania fallows in the highlands of eastern Kenya. (Paper II), 16

Effects of tree fallows on biomass production, N<sub>2</sub> fixation, nitrogen dynamics and subsequent maize production. (Paper III), 19

#### Discussion, 22

Paper (I), 22 Paper (II), 23 Paper(III), 25

Concluding remarks, 26

References, 28

Acknowledgements, 33

# **Appendix**

#### **Papers I-III**

This thesis is based on the following papers, which will be referred to by their Roman numerals:

- I. Jonsson K, Ståhl L and Högberg P. 1996. Tree fallows: A comparison between five tropical tree species. *Biology and Fertility of Soils 23*: 50-56.
- II. Ståhl L, Högberg P, Sellstedt A and Buresh RJ. 2005. Measuring nitrogen fixation by *Sesbania sesban* planted fallows using <sup>15</sup>N tracer technique in Kenya. *Agroforestry Systems 65*: 67-79.
- III. Ståhl L, Nyberg G, Högberg P and Buresh RJ. 2002. Effects of planted tree fallows on soil nitrogen dynamics, above-ground and root biomass, N<sub>2</sub>-fixation and subsequent maize crop productivity in Kenya. *Plant and Soil 243*: 103-117.

The papers are reproduced with kind permission of the journals concerned.

#### Introduction

In sub-Saharan Africa, small farms of less than five hectares account for over 90% of agricultural production (IFPRI 2002). These farmers are trying to make the best use of their resources, but the vast majority is very poor resulting in food security being one of their main concerns. The low and decreasing per-capita food production (World Bank 2004) is basically caused by soil fertility depletion (Sanchez 2002). It is fundamental for sustainable crop production that nutrients removed in crops are replenished. The lack of access to inorganic fertilisers has made the interest in alternative solutions, e.g., agroforestry, a necessity (Giller & Cadisch 1995). A major contribution of agroforestry to soil fertility is the capacity to maintain or increase soil organic matter (SOM) through the supply of aboveground litter and root residues (Young 1997). Concerning nitrogen, the main input options are animal manure, biomass transfer or biological nitrogen fixation (BNF). Agroforestry, BNF and SOM are further treated below.

#### **Agroforestry**

Agroforestry is defined as "a dynamic, ecologically based natural resources management system that, through the integration of trees in farmland and rangeland, diversifies and sustains production for increased social, economic and environmental benefits for land users at all levels" (Leakey 1996). It is a collective name for land-use systems in which woody perennials (trees, shrubs etc.) are grown in association with herbaceous plants (crops, pastures) and/or livestock in a spatial arrangement, a rotation, or both; there are usually both ecological and economic interactions between the trees and other components of the system (Young 1997).

Farmers have been growing trees on their farms for ages for the many benefits they provide (Nye & Greenland 1960), e.g. for both products and services. Products are for example fuelwood, poles, construction wood, fodder, food, medicine and chemicals (insecticides, dye, tannins). Examples of services provided are erosion control, soil fertility improvement, fencing, windbreaks, shade and weed control. Woody perennials have the potential to improve soil fertility by processes which

- a) increase additions to the soil (build-up of SOM,  $N_2$  fixation, uptake of nutrients from the subsoil)
- b) reduce losses from the soil (erosion, leaching)
- c) improve soil physical, chemical and biological conditions

The effects may also be secondary through fauna: animals resting in the shade of the trees and birds provide droppings under the trees. In dry environments, however, competition for water is a serious problem of trees in crop production systems (Young 1997).

The oldest agroforestry practice, shifting cultivation, is still widely spread. It is generally considered sustainable as long as the fallow periods are sufficient to restore soil fertility. When fallow periods are shortened this practice results in degraded land and low crop production. Examples of agroforestry practices are shown in Table 1.

Table 1. Brief description of some agroforestry practices including main utilities

Agroforestry practice	Description	Main utilities	
Alley cropping	Crops grown between hedges of woody species	Soil fertility, crop and tree products	
Trees on croplands/rangelands	Scattered or systematically arranged multipurpose trees	Fodder, shelter, tree and crop products	
Shade trees for plantation crops	Multipurpose trees scattered in for instance coffee or tea plantations	Shade, tree products	
Home gardens	Intensively managed small areas with high species diversity	A large number of products	
Live hedges and boundary plantings	Trees around farmlands	Fencing, boundary, tree products	
Fodder banks and biomass transfer	Trees are grown as separate blocks and managed for fodder or mulch production	Fodder or mulch	
Trees in soil conservation	Trees on terraces, banks, grass strips etc used for soil and water conservation	Soil conservation, tree products	
Improved fallow	Rotation of planted, mainly N <sub>2</sub> -fixing, trees with crops	Soil fertility, tree products	

There are many ways of classifying agroforestry systems. One of them is based on arrangements of components in time resulting in two main groups, simultaneous and sequential agroforestry systems. In a simultaneous system, trees and crops or animals are present together, at the same time on the same piece of land. Competition for light, water and nutrients has to be considered in the design for instance by choosing appropriate tree species. Good qualities of woody species might be small canopies, not shading out too much light from the crops, and roots reaching deeper than the crop roots. In sequential systems, crops and trees take turns in occupying the same space. The time sequence keeps competition to a minimum. Trees in a sequential system should grow rapidly when crops are not growing, recycle nutrients from deep layers, fix N and have a large canopy to help suppress weeds. For soil fertility management improved fallow (short rotation planted tree/shrub fallow) has become a land use system in focus for a lot of research with promising results (e.g., Chikowo et al. 2004; Gathumbi et al. 2004; paper III this thesis). Improved fallow implies restoring soil fertility by using fast growing, N<sub>2</sub>-fixing woody perennials on agricultural land for a period of 6 months to 3 years, planted or as a result of selective cutting. The trees may be partially

harvested during the fallow period. The main purpose is to maintain or enhance crop production, which is made through improved soil fertility as an effect of:

- addition of N from N<sub>2</sub>-fixing species (e.g., Sanginga et al. 1995; Giller et al. 1997; papers **I-III** this thesis)
- increased P in labile fractions as high-quality organic matter can give rise to a net release of P from the plant material and a decrease in the soil P adsorption capacity (Nziguheba et al 1998)
- access to sub-soil nutrient pools through deeper rooting (Hartemink et al. 1996; Mekkonen et al. 1997)
- improved soil physical properties due to organic-matter maintenance and the effect of tree roots (Young 1997; Chirwa et al. 2004)
- weed suppression (natural seed bank decline, reduced impact of Striga (parasitic weed) infestations) (Gallagher et al. 1999)

Additionally, fuel wood, fodder, stakes etc. are produced. Even if research on improved fallow species is encouraging, there is still a lack of information regarding their growth characteristics and productivity as well as inter- and intraspecies interactions (Gathumbi et al. 2004). Further work is needed to identify more species that are easily established, are less prone to pests and diseases, provide a range of fallow by-products, and coppice on fallow clearance (Buresh and Cooper 1999; Niang et al. 2002).

Practising agroforestry on small farms can, furthermore, result in a positive impact on food and income security (WAC 2005) through increased food supply and fewer periods of shortage, and income from sales of tree products and surplus crops. In the context of global climate change and accumulation of carbon dioxide in the atmosphere, the potential of agroforestry systems for restoration of degraded soils and ecosystems is being increasingly recognized (Vågen et al. 2005). Through agroforestry, both C storage in biomass and soil (C sequestration) and decreased pressure on natural forests (C conservation) can be achieved (Montagnini & Nair 2004). Nitrogen is of importance in C sequestration and soils under N<sub>2</sub>-fixing trees accumulate more C compared to soils under non-N<sub>2</sub>-fixing trees (Resh et al. 2002). The influence of management regime of agroforestry systems on C sequestration potential is of interest for future research (Sierra & Nygren 2005).

#### N<sub>2</sub> fixation in legumes

Already in 1883, when studying the effect of N fertiliser on plants, Helriegel & Wilfart found that peas often seemed to get N from some non-identified source. In a control experiment they got both yellow and green plants and after inoculation with sand from outside the experiment all plants grew well. Good growth could be correlated to the presence of root nodules. More than a century later the mechanisms of N<sub>2</sub> fixation in legume/rhizobia symbiosis are fairly well elucidated. The equation for the energetically costly reaction carried out by the enzyme nitrogenase is as follows:

$$N_2 + 8H^+ + 8e^- + 16ATP \rightarrow 2NH_3 + H_2 + 16ADP + 16P_i$$

The ability of legumes to fix atmospheric dinitrogen, available everywhere free of charge, is a quality of great value to small-scale farmers with limited financial means. The use of legumes in crop production to improve sustainability and restore soil fertility as an alternative to inorganic fertilisers is gaining ground. Good growth conditions for both legume and rhizobia are fundamental to obtain effective BNF. Limiting factors are for instance unfavourable temperature or soil pH, drought, water logging, salinity, high levels of combined N, pathogenic nematodes and nutrient deficiencies. Especially phosphorous deficiency, a frequent characteristic of soils in sub-Saharan Africa, is a serious constraint to BNF (Buresh & Tian 1998). Additional factors influencing fixation are for example survival and persistence of rhizobia in the soil, management regimes i.e., pruning (Nygren & Cruz 1998) and competition from intercropped species.

## Quantifying BNF using 15N

Sustainability of a land use system requires the replacement, via N fertilisation or BNF, of any N that is removed or lost. Consequently, the N input via BNF must be quantified to judge if it balances the N exported. Various methods for estimating BNF have been developed, e.g., the acetylene reduction assay, N-difference procedures, xylem-solute techniques, and <sup>15</sup>N isotope methods (e.g. Peoples et al. 1989; Binkley & Giardina 1997). In the studies presented here, isotope-based methods were selected as they account for temporal variations and are appropriate for quantifying BNF under field conditions (Hardarson & Atkins 2003). Isotopic methods exploit differences in <sup>15</sup>N/<sup>14</sup>N ratio between soil N and atmospheric N<sub>2</sub>, either natural variations (natural abundance method) or ratios extended by addition of the stable isotope <sup>15</sup>N to the soil (<sup>15</sup>N dilution method). The natural abundance of <sup>15</sup>N in atmospheric N<sub>2</sub> is constant at 0.3663 atom%. The <sup>15</sup>N abundance in plant-available soil N is obtained by analysing a non-fixing reference plant, which explores the same soil N pool as the N<sub>2</sub>-fixing plant. With increasing N<sub>2</sub> fixation, the abundance of <sup>15</sup>N in the legume declines, due to N with higher <sup>15</sup>N abundance from plant-available soil N (natural or enriched) being diluted by fixed atmospheric N<sub>2</sub> of lower <sup>15</sup>N abundance. An estimation of BNF is calculated from <sup>15</sup>N abundance values in legumes and reference plants.

The first soil based experiment for measuring N<sub>2</sub> fixation using <sup>15</sup>N labelling was reported by McAuliffe et al. (1958), who used the isotope to show that fixation was reduced in clover and alfalfa when N fertiliser was applied. The technique has been frequently used for quantifying BNF in various annual legumes but applying it on deep-rooted trees is an extra challenge because of their perennial nature of growth, which involves seasonality in N dynamics, and because of the problem of labelling uniformly a deep soil profile (Chalk & Ladha 1999). Several studies have been made aiming at minimising both temporal and spatial isotopic non-uniformity in the soil N (e.g., Viera-Vargas et al. 1995; Sanginga et al. 1996). As long as isotopic uniformity is not obtained, selecting an appropriate reference plant for each experiment is crucial (Chalk & Ladha 1999). For a reference plant to accumulate N from the same soil N pool as the N<sub>2</sub>-fixing plant, it should mimic both its root architecture and N assimilation pattern with time. Moreover, in studies of older trees, the reference species must grow in close

proximity to the legume to account for N recycling (Parrotta et al 1996). The use of several reference species in field trials has been proposed as one way to reduce the problems with mismatched reference plants (Boddey et al. 1990; Viera-Vargas et al. 1995), the use of models (which do not require a reference plant) based on soil extracts, as another (Chalk & Ladha 1999). However, the <sup>15</sup>N dilution method is insensitive to reference plant selection when %Ndfa (nitrogen derived from atmosphere) is high (e.g., Danso et al. 1993). In order not to perturb the studied system and also to avoid high costs, the quantity of added <sup>15</sup>N should be kept low. More data on the effects of low to moderate rates of <sup>15</sup>N labelling is needed to judge the isotope dilution method for quantifying N<sub>2</sub> fixation by field grown trees (Chalk & Ladha 1999).

The <sup>15</sup>N natural abundance method is increasingly being used to estimate %Ndfa in agroforestry systems (e.g., Gathumbi et al. 2002; Dulormne et al. 2003; Chikowo et al. 2004). The main advantage with the method is that no <sup>15</sup>N tracer is added and consequently the system is not disturbed (Shearer & Kohl 1986, Högberg 1997, Boddey et al. 2000). Disadvantages are that it is potentially more susceptible to errors associated with recycling of fixed N and to isotopic discrimination processes during N transformations, particularly in established ecosystems (Shearer & Kohl 1986; Hairiah et al. 2000). As the method is based on minute differences in <sup>15</sup>N/<sup>14</sup>N ratios, sampling, sample preparation and analysis require great care. In paper I, when natural abundance was used to trace N and C from different tree species in the soil, a considerable variability in <sup>15</sup>N natural abundance was found among the non-N<sub>2</sub>-fixing tree species (cf. Högberg 1990). In the remaining work (II and III) isotope dilution technique was, therefore, used for estimating BNF.

#### Soil organic matter and soil N cycling

SOM consists of plant, animal and microbial residues at various stages of decay. The decomposition process is driven by the need for energy "locked-up" in the carbon – hydrogen bond of organic molecules. Mineralisation refers to release of organically bound nutrients and immobilisation to the opposite, use of nutrients by decomposers (Killham 1994).

Nutrient cycles of mature natural forest are quite closed in contrast to high-input agricultural system, where inputs through fertiliser are balanced by large losses through accelerated natural processes (leaching, gaseous losses, erosion) and removals in harvests. Agroforestry systems, including trees, can achieve a condition intermediate between these extremes, by reducing losses and increasing nutrient input and plant uptake (Young 1997).

Crop production is worldwide often limited by the supply of available N. Uptake of organic N forms has been demonstrated in high-latitude systems (Chapin et al. 1993, Näsholm et al. 1998) and in natural woody ecosystems in Australia (Schmidt et al. 1996). There is currently little information on the significance of this process in tropical agriculture. I have thus chosen here to study the N forms conventionally discussed as the forms available in tropical agriculture, ammonium and nitrate. Mineralisation converts organic N to inorganic N, ammonium (NH4<sup>+</sup>)

and, after nitrification, nitrate (NO3<sup>-</sup>), forms readily available to plants. The N cycle is complex with reversible reactions in abundance (Figure 1).

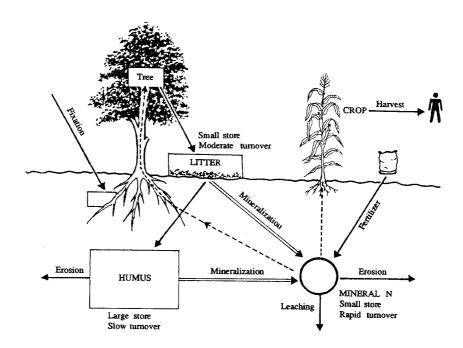


Figure 1. A simplified nitrogen cycle under agroforestry (from Young 1989).

Temperature is the main factor behind the differences in N cycling between the tropics and the temperate zone. Faster decay rates result in N immobilization being much less of a problem in the tropics. Additional factors influencing decay rates are for example water availability, quality of organic residues and soil microbial biomass (Giller et al 1997). Nutrient recycling between plant and soil occurs through two different paths; the short-term path via mineralisation and the long-term path via humification and storage as SOM (Figure 1). The half-life of the stored organic molecules has been suggested to be of the order of 10 years in the tropics and up to 50 years in the temperate zone (Young 1997). The quality of tree leaves is one of the factors influencing N mineralisation. The (lignin+polyphenol):N ratio has been found to be a good predictor of N release (Fox et al 1990), and is often discussed when different tree species are compared in the context of agroforestry (e.g., Mafongoya et al. 1998a, paper I)

#### **Objectives**

The overall objective of this thesis was to evaluate potential tree fallow species, to estimate BNF in symbiotic trees and to evaluate the effects of fallows on subsequent maize crop production. The work was based on field studies conducted in sub-humid areas of Kenya and Tanzania.

The specific objectives were (1) to evaluate the effect of different tree species on soil properties (paper I) and their suitability for planted tree fallows (papers I and III), (2) to test a low-level <sup>15</sup>N-tracer technique, under field conditions, for estimating BNF in trees (papers II and III), and (3) to compare planted tree fallows with traditional land-use systems regarding the effects on biomass production (paper III), soil inorganic N dynamics and subsequent maize harvests (papers I and III).

## Material and methods

#### Experimental sites and plant material

The fieldwork for this thesis was carried out in East Africa. Study **I** was performed at Mafiga near Morogoro in Tanzania (6° 50'S, 37° 38'E, 500 m altitude) on fine loamy sand soil. The site receives a mean annual rainfall of 870 mm that is unimodal in distribution. Sampling was performed in a woodlot experiment (plot size 10 x 10 m, 1800 stems ha<sup>-1</sup>) with five tree species (*Leucaena leucocephala* (Lam.), *Prosopis chilensis* (Mol.) Stuntz (both N<sub>2</sub>-fixing), *Eucalyptus camaldulensis* (Dehnh), *E. tereticornis* (Sm.), *Senna siamea* (Lam.) Irwin & Barneby (syn. *Cassia siamea*)) and a grass fallow dominated by *Panicum maximum* (Stapf). The plots had been weeded regularly and no fertilisers were used.

The remaining two studies (II and III) were performed in a farmer's field outside Machakos in Kenya (1° 31'S, 37° 19'E, 1920 m altitude) on soils with sandy clay loam to sandy loam structure. Rainfall at the site is bimodal with an annual mean of 900 mm. The area was uniformly cropped with unfertilised maize for the two preceding growing seasons and then ploughed with a tractor. The trees were established by planting seedlings at 1 x 1 m spacing. Paper II was based on an experiment including the N<sub>2</sub>-fixing species Sesbania sesban (L.) Merr. and as reference species the non-fixing Eucalyptus saligna (Sm.), Grevillea robusta (A. Cunn) and Senna spectabilis (D.C.) Irwin and Barneby (syn. Cassia spectabilis). In the experiment reported in paper III one further legume, Calliandra calothyrsus (Meissner) and the control treatments weed fallow (natural regrowth of native vegetation), maize-bean (Phaseolus vulgaris L., common bean) rotation (maize during the short rains and beans during the long rains) and continuous maize (Zea mays L.) were included, while S. spectabilis was excluded. The control treatments were chosen because they represent the realistic land-use alternatives in the area. When the fallow period was completed, maize was grown on all plots for two seasons

All the tree species used in these studies are known to be fast-growing and to produce large quantities of biomass.

#### Sampling, analyses and design

#### Site Mafiga, Tanzania (paper I)

In order to evaluate the suitability of different tree species for fallows, their influence on SOM and soil fertility was compared and related to a grass fallow. Tree leaves were analysed for lignins, polyphenols, N, C and the stable isotopes <sup>13</sup>C and <sup>15</sup>N. Soil analyses of N, P, C, pH <sup>13</sup>C and <sup>15</sup>N were made, 4 and 8 years after planting. Samples of the major understorey species, P. maximum, were analysed for N, C, <sup>13</sup>C and <sup>15</sup>N. As C<sub>3</sub> (trees, legumes) and C<sub>4</sub> (tropical grasses, e.g., maize) plants have different C assimilation pathways and these pathways discriminate differently against  $^{13}$ C in CO<sub>2</sub>, the natural abundance ( $\delta^{13}$ C) in biomass produced will differ.  $C_3$  plants generally vary from  $\delta = -33$  to -22% and  $C_4$  plants from  $\delta = -16$  to -9% (Deines 1980). This makes it possible to distinguish between these two origins of organic C input to the soil and thus calculate the fractions of organic C derived from trees. The <sup>15</sup>N natural abundance was used, as discussed above, to indicate input of N from BNF. In addition, a maize bioassay experiment was carried out, where maize plants were grown in 5 l polyethylene bags drained by numerous small holes. The bags were filled with topsoil, collected from the tree and grass plots, grown with one seedling per bag, kept in a nursery and watered daily. After 100 days, the maize was harvested, dried and weighed.

#### Site Machakos, Kenya (papers II and III)

For N<sub>2</sub> fixation estimation, <sup>15</sup>N labelling of the soil with a single dose of ammonium sulphate dissolved in water was done inside galvanized iron barriers prior to planting. The allocation of biomass was determined after 6, 12 and 18 months (paper II) and 12, 18 and 22 months (paper III) by whole tree harvests of both N<sub>2</sub>-fixing tree legumes and non-N<sub>2</sub>-fixing reference trees. Above-ground biomass was separated into stem, branches, dead branches, leaves and pods. Root sampling to 0.60 m soil depth was carried out with a modified monolith sampling method, described in paper III, using locally constructed metal samplers. Root sampling from 0.60 to 2.10 m (paper III) was done with an auger. The root samples were hand sorted to remove organic debris and to separate fine roots (< 2 mm), coarse roots (> 2 mm) and root nodules. All samples were dried, ground and analysed for total N and 15N. N2 fixation was estimated based on foliar 15N atom excess (FAE), above-ground <sup>15</sup>N atom excess (AAE, only in paper II) or whole tree <sup>15</sup>N atom excess (WAE) data and using different reference trees. Soil sampling was done with a 7-cm diameter Edelman auger to 0.60 m depth (paper II) or to 1.50 m depth (paper III) at the same times as biomass sampling. Total N and <sup>15</sup>N was analysed.

To assess fallow effects on soil N and maize production (paper III), total soil inorganic N was measured monthly from five months before harvest of the fallows to after the second subsequent maize crop. During the first growing season following the fallows,  $21\text{-m}^2$  areas within each plot of the N<sub>2</sub>-fixing trees, maizebean, continuous maize and weed fallow treatments were kept free of vegetation. Topsoil samples from these areas were analysed for inorganic N. The effects of the different fallows on two subsequent maize crops were evaluated.

All three experiments had a randomised complete block design with four replicate plots of each treatment.

#### **Results**

# Effects of tree species on soils and maize growth after woody fallows in Mafiga, Tanzania. Paper (I)

The tree species studied had significantly different impacts on soils and on maize growth. Already after 4 years there were significant differences between the studied soils in N (P<0.001), C (P<0.01), C:N ratio (P<0.001), and pH (P<0.001). *Prosopis* contributed more C to the soil than the other four tree species, 11% to the total C of the soil over a period of 8 years. N% was higher and the natural abundance of  $^{15}N$  of soil total N was lower under *Prosopis* as compared to in soil collected under the other tree species. This indicated an input of fixed N. The three non-N<sub>2</sub>-fixing species in this study showed a considerable variation in  $\delta^{15}N$ , which resulted in substantial differences in estimates of  $N_2$  fixation using  $^{15}N$  natural abundance method depending on reference species used.

There were large differences between tree species in (lignin+polyphenol):N ratio in leaves (Table 2). The leaves of the N<sub>2</sub>-fixing species had a low ratio of (lignin+polyphenol):N, a parameter negatively correlated with maize growth. Maize biomass production was highest when grown in soil from the *Leucaena* plots followed by *Prosopis*, *Senna*, *E. camaldulensis*, *E. tereticornis* and grass fallow in that order.

Table 2. Chemical properties of leaves of five tropical tree species

Species	Lignin (%)	Polyphenols	(l+p):N	
Senna siamea E. camaldulensis E. tereticornis	24.8±0.5	2.7±0.5	2.01±0.02	13.7±0.3
	24.9±1.5	10.1±1.2	2.17±0.54	18.2±4.5
	31.7±3.0	10.4±1.1	1.48±0.07	28.6±2.9
L. leucocephala	29.3±1.3	5.4±0.7	2.97±0.19	11.8±0.7
Prosopis chilensis	14.9±1.0	1.5±0.3	4.18±0.20	3.9±0.3

Data are means  $\pm$  SEM, n=4 except for the two Eucalyptus spp., where n=3. (l+p)=lignin+polyphenol, the ratio (l+p):N was calculated from individual values not means. L=Leucaena, E=Eucalyptus.

# Nitrogen fixation by Sesbania sesban fallows in the highlands of eastern Kenya. Paper (II)

The early growth patterns differed considerably among species. *Grevillea* exhibited the lowest early growth rate, while *Sesbania* grew fast throughout the study (Figure 2). The other tree species never exceeded the rate of biomass production of *Sesbania*, which, however, showed a substantial variation. Eighteen months after planting, *Grevillea* and *Eucalyptus* were similar in size, but their periods of rapid growth did not coincide (Figure 2). Leaves constituted a higher fraction of total biomass in *Eucalyptus* and *Grevillea* than in *Sesbania* and *Senna*. *Eucalyptus* and *Grevillea* maintained leaf cover all through the year, while *Sesbania* and *Senna* dropped a large portion of their leaves in the dry seasons. *Eucalyptus* and *Sesbania* were the species with the highest total fine root biomass and more than half of that was located in the top 15 cm of the soil at 12 to 18 months after planting (Figure 3). The fine root biomass of *Senna* and *Grevillea* were more homogeneously distributed with depth all through the experimental period.

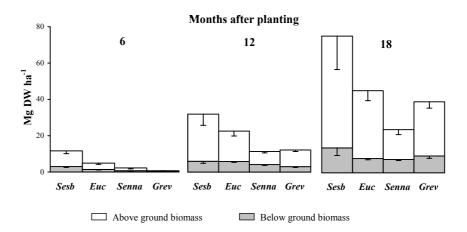


Figure 2. Allocation of the biomass in four tree species after 6, 12 and 18 months. DW=dry weight. Error bars represent 1 SE.

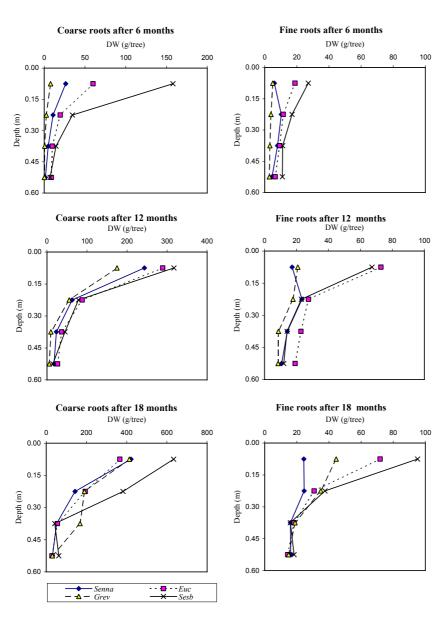


Figure 3. Depth distribution of the coarse and fine root biomass of four tree species after 6, 12 and 18 months at Muange Farm, eastern Kenya. Error bars represent  $\pm SE$ .

Sesbania and Senna had higher N concentrations in the different plant parts than Eucalyptus and Grevillea, and more than 20% of their total N was found in roots throughout the study. After 18 months, none of the reference species accumulated even 40% of the total N within above- plus below-ground biomass of Sesbania. In Sesbania, the N concentration in the different plant parts was fairly constant throughout the study, while it decreased over time in the non-N<sub>2</sub>-fixing species.

After <sup>15</sup>N labelling, <sup>15</sup>N enrichment of the soil declined for a period of 12 months. During the remaining time of the experiment, there were only minor changes in soil atom % <sup>15</sup>N excess. In accordance with soil data, <sup>15</sup>N enrichment in all plant parts decreased over time in all species. The correlation between atom% <sup>15</sup>N excess in total biomass and in leaves was significant for all species and at all times. *Grevillea* was the reference species with the lowest atom % <sup>15</sup>N excess at both 6 and 12 months. Atom % <sup>15</sup>N excess in *Sesbania* biomass was significantly lower than in all the reference species. In contrast to atom% <sup>15</sup>N excess in the soil, fine root <sup>15</sup>N increased with depth.

After 6 months, %Ndfa calculated on the basis of FAE, AAE, and WAE were similar for a given reference species. After 12 and 18 months, higher fixation estimates were obtained using FAE as compared to AAE or WAE. Calculations based on the different reference species, however, resulted in distinct differences in estimates of %Ndfa in *Sesbania* at 6 months, when fixation was still low. After 12 and 18 months the influence of choice of reference tree on %Ndfa was substantially reduced and calculations based on the various reference species resulted in similar N<sub>2</sub> fixation estimates.

In this study, *Senna* was the most suitable of the three reference species because its N uptake pattern and phenology were very similar to those of *Sesbania*. When well established, the amount of N fixed by *Sesbania* accounted for more than 80% of its total N content, according to FAE-based estimates. We estimated the quantity of N fixed from the atmosphere by *Sesbania* to range from roughly 200 (WAE) to 250 (FAE) kg N ha<sup>-1</sup> after 12 months and from 500 (WAE) to 600 (FAE) kg N ha<sup>-1</sup> after 18 months (Table 3).

*Table 3.* Estimates of total N fixed and %Ndfa in *Sesbania sesban* using different reference species 6, 12 and 18 months after planting.

	Plant parts used for calculations						
		Leaves		Above-ground biomass		Whole tree	
Age (months)	Reference species	% No	N fixed lfa(kg ha <sup>-1</sup> )	% No	N fixed dfa(kg ha <sup>-1</sup> )	% No	N fixed dfa(kg ha <sup>-1</sup> )
6	Eucalyptus	32	60	32	61	34	63
	Grevillea	16	30	17	33	16	31
	Senna	41	77	43	80	43	80
	Euc+Senna	37	69	38	71	39	72
12	Eucalyptus	76	264	64	223	60	210
	Grevillea	70	245	55	194	50	174
	Senna	73	255	67	236	66	229
	Euc+Senna	74	260	66	231	63	221
18	Eucalyptus	82	622	63	476	61	465
	Grevillea	85	639	66	497	62	472
	Senna	82	622	70	529	71	534
	Euc+Senna	82	622	67	505	67	506

# Effects of tree fallows on biomass production, $N_2$ fixation, nitrogen dynamics and subsequent maize productivity. Paper (III)

The allocation of biomass and N in *Sesbania*, *Calliandra*, *Grevillea* and *Eucalyptus* after 12, 18 and 22 months is shown in Figure 4. Noteworthy, twelve months after planting, the total biomass of *Grevillea* was only 60% of that for *Sesbania* or *Eucalyptus* while after 22 months, total biomass was highest for *Eucalyptus* followed by *Grevillea*, *Sesbania* and *Calliandra* (Figure 4a). Belowground biomass consisted of 70-90% coarse roots (>2 mm). Fine root biomass was fairly constant throughout the period investigated. Approximately 90% of the total root dry matter in the soil profiles sampled was found in the top 60 cm for all species.

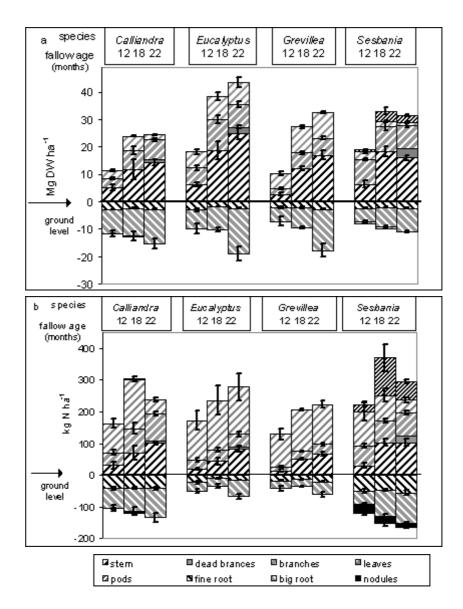


Figure 4. Total biomass (a) and nitrogen (b) in different plant parts at different tree ages. Data are means  $\pm$  SE.

Sesbania had the highest total N content all through the study. The tree species examined differed greatly in N concentration in their plant parts. The two leguminous tree species, Calliandra and Sesbania, had higher N percentage levels in their plant parts than the non-leguminous species, Eucalyptus and Grevillea. For example, the N concentration in leaves was significantly higher in N<sub>2</sub>-fixing than in non-fixing species. Because of the high N concentration in the roots of the N<sub>2</sub>-fixing species, the total N contents of their roots were double those of Eucalyptus and Grevillea even though the root biomass in the non-fixing species was greater (Figure 4).

Dinitrogen fixation in *Calliandra* was weak or absent during the first growing season and did not attain substantial levels until the third season, while *Sesbania* was fixing at a high rate from the second season onwards. One and a half years after planting, the proportion of plant N derived from  $N_2$  fixation was 70-90% in *Sesbania* and 50-70% in *Calliandra*, and these levels persisted until the final harvest. These intervals were based on whether FAE or WAE based estimates were used. Dinitrogen fixation calculated from whole plants and leaves correlated well (r = 0.95-0.99 for the different tree species), with whole plant values being slightly lower. In the control treatment maize-bean rotation only dead or inactive nodules were found on the beans and no  $N_2$  fixation could be verified from atom%  $^{15}N$  excess data.

The N added by N<sub>2</sub> fixation amounted to 280-360 kg N ha<sup>-1</sup> for Sesbania and 120-170 kg N ha<sup>-1</sup> for *Calliandra* (Table 4). This resulted in a positive N balance after two maize cropping seasons of 170-250 kg N ha<sup>-1</sup> for the *Sesbania* fallow and 90-140 kg N ha<sup>-1</sup> for the *Calliandra* fallow. All the other treatments gave rise to negative N balances after two cropping seasons (Table 4). The differences in N concentrations in the maize grown after the different types of previous land use had major consequences for the amount of N exported with the maize at harvest. For example, maize grown following *Sesbania* fallow had significantly higher N concentrations in its total biomass (1.0% N) compared to other treatments (e.g., 0.5% N in maize following unfertilised maize).

We found a strong correlation (r = 0.78) between pre-season topsoil total inorganic N and maize grain yield. The content of inorganic N in the topsoil as well as the quantity of N mineralised during rainy seasons were higher after the *Sesbania* fallows than after the other treatments. Erratic rainfall distribution restricted the growth of the first residual maize crop. In the second growing season the grain yields were significantly higher following the *Sesbania* and fertilised maize treatments than following unfertilised maize (Table 4).

Table 4. Effects of trees and previous cropping history on yield and N accumulation in two successive maize crops

Treatment First residual crop			Second residual crop			N balance for two crops		
	(Mg	Total biomass (Mg ha <sup>-1</sup>		(Mg	Total biomass Mg ha <sup>-1</sup>	plant N (kg	N added by N <sub>2</sub> - fixation or as fertiliser (kg ha <sup>-1</sup> )	N removed with two crops (kg ha <sup>-1</sup> )
Sesbania	1.0	5.0*	43.5**	2.0**	6.8*	68.9***	282-363	112
Calliandra	0.3	2.0	10.3	1.0	4.8	24.7	122-171	35
Continuous maize + N	1.4**	5.1*	28.6	2.0**	7.2*	55.2**	60	84
Maize-bean rotation	1.1	4.3	25.6	1.3	4.8	26.5	0	52
Continuous maize	0.4	2.5	12.4	0.8	3.6	20.0	0	32
Weed fallow	0.7	3.0	18.6	1.3	4.3	22.3	n.d.	41

Net N additions are calculated assuming that N2-fixation accounted for 70-90% of the N supplied in the Sesbania treatment, and 50-70% in the *Calliandra* treatment. Significantly different from continuous maize, \*=p<0.05, \*\*=p<0.01, \*\*\*=p<0.001; Tukey's post hoc test. n.d. = not determined.

In these experiments, there were no visible pest problems as reported from other *Sesbania* fallow field trials (Desaeger & Rao 1999; Sileshi et al. 2000). Neither root-knot nematods (*Meloidogyne javanica*), nor defoliating beetles (*Mesoplatys ochroptera*), seems to have reduced growth of *Sesbania*. Neither was the parasitic weed *Striga* found on the maize.

#### **Discussion**

#### Paper (I)

The study site was deficient in N. The positive effect of  $N_2$ -fixing trees on maize growth, which was found in this study and also reported by others (e.g., Kwesiga & Coe 1994; Mafongoya & Dzowela 1999), was not associated with a major increase in %N of soil, nor was there any changes in %C and C/N ratio in this direction. One explanation to this is that a measure of total N in soil does not reflect the very small fraction of N available to plants (e.g., Binkley & Hart 1989). Attempts to estimate  $N_2$  fixation based on  $^{15}N$  natural abundance technique were not very successful. The use of the technique in woody perennials is thoroughly reviewed by Boddey et al. (2000). The complexity of soil N dynamics makes the

use of  $^{15}$ N natural abundance method for evaluating N dynamics in soils difficult, and it should be used with caution unless differences in  $\delta^{15}$ N between the N<sub>2</sub>-fixer and reference species are substantial (Högberg 1997).

The ratio (lignin+polyphenol):N in plant material has been shown to be strongly negatively correlated with N mineralisation (Fox et al 1990; Constantinides & Fownes 1994, Handayanto et al 1994; Mafongoya et al 1998a,1998b). Our leaf data supported the contention that this ratio is a good predictor of N availability from plant residues. In this paper, chemical analyses were made on fresh but dried leaves. As the main input of organic matter to the soil was leaf litter (material in which senescence and retranslocation of nutrients had occurred) from the growing trees, the relation between the different tree species in (lignin+polyphenol):N ratio, not the absolute figures, was the main interest.

In conclusion, the two  $N_2$ -fixing species *Prosopis* and *Leucaena* turned out to be more appropriate for soil improvement by tree fallows than the two *Eucalyptus* spp. The positive impact on soils by trees as reported above could be expected in a tree fallow system where there is no tree-crop competition.

#### Paper (II)

The early growth of Sesbania was outstanding and supports earlier findings (Kamara & Maghembe 1994, Karachi et al. 1994, Mafongoya & Dzowela 1999, Gathumbi et al. 2002). Its high production in the highlands of Kenya is also confirmed by earlier authors (Mekonnen et al. 1997, Hartemink et al. 2000). Eucalyptus is well known for its high productivity, a quality appreciated and exploited in many parts of the world. The initially slow, but accelerating growth of Grevillea was well in line with data presented by Lott et al. (2000). The main trends for all species were for the stem fraction to increase and the leaf fraction to decrease with time. The seasonal litterfall from Sesbania and Senna was of the same magnitude as the leaf fraction 12 months after planting (L. Ståhl unpubl.). Fine root distribution with depth differed between species (Figure 3). Both Sesbania and Eucalyptus could be characterised as shallow-rooted during their early growth stage, but they formed deeper roots at approximately the same time. The shape and functionality of root systems are determined by environmental factors, such as competition and availability of water and nutrients, management regime, for example pruning frequency (Schroth 1999, Livesley et al. 2000) and genetic factors. An underestimation of root biomass was made due to the omission of roots deeper than 0.60 m, but I think it is of low significance.

The differences in N content between species are striking. If harvested after 18 months, the *Sesbania* biomass left behind (below ground biomass, leaves and pods) to be incorporated into the system would contribute more than 500 kg N ha<sup>-1</sup>, while the corresponding figures for *Eucalyptus* or *Grevillea* would be about 200 kg N ha<sup>-1</sup>.

Temporal and spatial variations in isotope distribution in the soil due to isotopic labelling are major complicating factors when using the <sup>15</sup>N dilution technique. The decline in soil atom% <sup>15</sup>N tends to be rapid directly after labelling, which is reflected in differences in <sup>15</sup>N enrichment between tree species due to differences

in N uptake pattern. In our experiment this was exemplified by the 6-month old *Grevillea*, having lower atom% <sup>15</sup>N excess values than the other reference species due to its initially low growth rate (low N uptake). Thus, differences in N uptake patterns during early growth introduce greater errors in N<sub>2</sub> fixation estimates than at later growth stages (Witty 1983; Danso et al. 1993, Table 3).

Estimated  $N_2$  fixation in *Sesbania* was very high even with low P content in the soil and moisture stress during the dry seasons. At 12 and 18 months, %Ndfa estimates based on FAE were higher than corresponding values based on WAE (Table 3), agreeing with the results Danso et al. (1995) obtained in *Robinia pseudoacacia*. Using FAE for estimating  $N_2$  fixation in deciduous perennials will not produce fully time-integrated figures, but will reflect uptake and translocation during the lifetime of the leaves. This is clearly illustrated in our experiment in the comparisons of atom%  $^{15}N$  excess values after 18 months between leaves and stem or below-ground plant parts (Table 3).

To identify a non-N<sub>2</sub>-fixing reference species, which will have access to N from the same N sources, in the same proportions, and with the same temporal and spatial patterns as any given N<sub>2</sub>-fixing perennial, is very difficult (Boddey et al. 2000). As there are time-related changes in soil <sup>15</sup>N levels, an appropriate reference species should start to accumulate N and reach its maximum N concentration at the same time as the related N<sub>2</sub>-fixing species (Peoples et al. 1989). Well-matched reference crops are crucial when rates of N<sub>2</sub> fixation are low and/or the <sup>15</sup>N/<sup>14</sup>N ratio in the soil declines rapidly (e.g., Peoples et al. 1989; Sanginga et al. 1996). For highly effective symbioses a well-matched reference plant is of minor importance. We consider *Grevillea* unsuitable as a reference tree in this experiment mainly because of its very slow initial growth. Both Senna and Sesbania are known to be very effective in taking up soil N (MacLean et al., 1992 Livesley et al. 2002, Gathumbi et al. 2003). Senna was the most suitable of our reference species because its N uptake pattern and phenology matches that of Sesbania. Also in paper (I), when discussing N<sub>2</sub> fixation in the two leguminous tree species Prosopis and Leucaena, Senna was suggested to be a more appropriate reference species than Eucalyptus. It is important to examine the rooting patterns and the biomass and N contents in order to explain the differences in estimates of fixed N<sub>2</sub> associated with different reference crops. I recommend the use of several reference species since any one of them may help to elucidate and validate the results obtained.

Sesbania sesban has a very high N<sub>2</sub>-fixing ability. When well established, more than 80% of its N was found to originate from N<sub>2</sub> fixation. We estimate that over 18 months Sesbania fixed 500 to 600 kg N ha<sup>-1</sup> from the atmosphere. Furthermore, our figures should be considered underestimates, since root mortality, exudation and litter fall were not taken into account. The total N accumulation in the biomass of planted Sesbania after 18 months was impressive and a strong indicator of its potential as a short-term fallow species, which could contribute substantially to compensating N removed by cropping and thus to maintaining long-term productivity of the soils.

#### Paper (III)

The differences between species in early growth patterns agreed well with the results obtained in paper (II). Grevillea diverged from the other species tested in needing a longer establishment period after planting before entering a period of rapid growth. The high biomass production of the species included in the study was expected and well in line with other reports, e.g., Jama et al. (1998), NAS (1980), Duguma & Mollet (1997). Quantification of root biomass differs substantially depending on sampling techniques used. Root sampling by coring easily underestimates coarse root biomass, as taproots, located directly below the stem, are not included (e.g., Jonsson et al., 1988; Schroth et al., 1996; Torquebiau & Kwesiga, 1996; Livesley et al., 2000). The organic input through roots left in the soil at fallow harvest contributes to improve both soil physical properties and nutrient availability, which is clearly beneficial for soil fertility and plant production in the future. Accurate estimations of total biomass production are important in the discussions of long-term SOM dynamics and nutrient budgets. Also N concentrations in different tree species are characteristics to consider when selecting trees for agroforestry with the aim of improving soil fertility. We found no detectable N<sub>2</sub> fixation in Calliandra during the first growing season, and only low levels in the second season. Weak N<sub>2</sub> fixation in Calliandra during early growth was confirmed by Peoples et al. (1996). This was explained by Calliandra having prolific root growth and consequently an efficient capacity to scavenge soil mineral N. Failure to fix N<sub>2</sub> by beans under unfavourable conditions has been observed in various locations, including semi-arid areas of Kenya (Pilbeam et al. 1995). Possible reasons for this might be high soil temperatures and drought (Sangakkara et al. 1995) and/or phosphorous deficiency (e.g. Högberg 1986, 1989).

The contribution of fixed N<sub>2</sub> to the cropping system by Sesbania fallow was substantial. The effect on maize yield after the second cropping season was significant. Residual benefits of Sesbania fallows lasting for one to four cropping seasons have been reported (Kwesiga et al., 1999; Mafongoya & Dzowela, 1999). Nitrogen content in maize varies and is mainly dependent on environmental conditions like available soil N, soil moisture and stage of maturity. Although more N was exported with maize from the Sesbania treatment than from any other treatment, Sesbania had the highest positive net N balance after two cropping seasons. Also the Calliandra treatment had a positive net N balance (although much lower than Sesbania), while all the others had negative N balances (Table 4). Extractable inorganic N in the topsoil was high after Sesbania, possibly due to easily mineralised N from the high quality litter. Maroko et al. (1998) also showed that N mineralisation was higher after Sesbania fallow than in other land-use systems. To date, the (lignin + polyphenol): N ratio seems to be the most robust index to predict litter mass loss and N release in agroforestry systems (Mafongoya et al., 1998a). Examples of ratios reported for fresh leaves are for Sesbania 2.4 to 3.3 and for Calliandra 5.1 to 6.3 (Kwabiah et al. 2003; Mugendi et al. 1999). The initially low topsoil inorganic N after Calliandra might originate in high polyphenol concentration in all plant parts including roots as reported by Lehman et al. (1995) and Mugendi et al. (1999). When applying tree prunings to improve

maize yield Mafongoya et al. (1997) showed that *Calliandra* prunings released N slowly due to high protein-binding capacity. The strong correlation between maize grain yield and pre-season topsoil total inorganic N was confirmed by Maroko et al. (1998). Barrios et al. (1998) reported similar results from Zambia.

Our study showed that *Sesbania sesban* is a tree species well suited for short-duration fallows in the eastern highlands of Kenya because of its fast growth, high nutrient content in all plant parts, high litter quality and effective  $N_2$  fixation.

## **Concluding remarks**

- The <sup>15</sup>N dilution method is adequate for quantifying N<sub>2</sub> fixation in young trees. The differences in estimates related to choice of reference species could be explained by differences in phenology and were important at an early stage in the long run, the estimates converged. At high fixation rates, the choice of reference species is of little importance (Boddey et al 1990; Unkovich & Pate 2000).
- Sesbania has a very high N<sub>2</sub>-fixing ability and can be recommended for agroforestry in east Africa. The substantial accumulation of N in Sesbania highlighted its potential as a species for soil fertility improvement on N limited soils in the tropics. Impressing biomass production of Sesbania in Kenya is confirmed by, for example, Hartemink et al. 2000, Mekonnen et al. 1997 and Niang et al. 2002. Lower, but still high, production is reported from unimodal rainfall areas in sub-Saharan Africa (e.g., Mafongoya & Dzowela 1999, Torquebiau & Kwesiga 1996). Table 5 gives an indication of quantities of nitrogen fixed by some tree species grown in the tropics. It can be concluded that Sesbania sesban is a tree species well suited for short duration fallows due to its fast growth, high nutrient content, high litter quality and its ability to fix large amounts of N<sub>2</sub> from the atmosphere.

Table 5. Examples of nitrogen fixation estimates (isotope dilution method, whole-tree 15N atom excess values used) by tropical tree species in the field

			Ndfa	_	
Species, location	Plants ha <sup>-1</sup>	Time period	kg N ha <sup>-1</sup> yr <sup>-1</sup>	%	Ref.
Casuarina equisetifolia Puerto Rico Gliricidia sepium	10000	12 months	74	43	Parrotta et al. 1994 Liyanage et al.
Sri Lanka	5000	9 months	166/9 months	55	1994
Faidherbia albida Senegal	1600	12 months	65	20.3	Gueye & Ndoyle 2000
Leucaena leucocephala Nigeria Seshania seshan	10000	4 years	208-238	64-73	Sanginga et al. 1996 Ståhl et al.
Kenya	10000	18 months	337-356	67-71	2005

N.B. Kg ha<sup>-1</sup> is influenced by quantity and distribution of rainfall.

• There was a substantial impact of BNF on subsequent maize production as available N was limited at the study sites. The use of N<sup>2</sup> fixing trees resulted in improved maize production in both studies. In the Kenyan studies considerable quantities of N were fixed by leguminous trees.

When crop yields are increased through input of N from  $N_2$  fixing trees, export of other nutrients in harvestable crops is also increased (van Noordwijk et al 1998, Giller 2001). Planted tree fallows will not eliminate the need for P inputs on P-deficient soils (Sanchez & Palm 1996; Buresh et al. 1997). When N and P are sufficient, attention must be paid to other nutrient limitations. Sustainable outputs from a land-use system will require external inputs of nutrients. Results from an on-farm trial in Zambia, reported by Kwesiga et al. (2003), indicate that application of  $\frac{1}{4}$  dose of the recommended fertiliser (i.e., 112 kg N, 20 kg P and  $\frac{16}{2}$  kg K ha<sup>-1</sup>) to maize after planted tree fallows to enhance yields and sustain the increase beyond two years of cropping, provide farmers with better returns.

There is a need of more investigation of the impact of tree fallows on long-term nutrient budgets (Kwesiga et al. 2003). Also, there is a need to adapt the production to farming systems, with due attention to farmers needs, where for instance bi-products like stakes, firewood and fodder may be vital (Giller & Cadisch 1995). The African small-scale farming systems are diverse and a "basket of choice" is required to meet the heterogeneous farm situations (Raussen 1998). Based on this research, the position of *Sesbania sesban* as an appropriate species to make part of the content of the basket has been further improved.

#### References

- Barrios E, Kwesiga F, Buresh RJ, Sprent IJ & Coe R. 1998. Relating preseason soil nitrogen to maize yield in tree legume-maize rotations. *Soil Science Society of America Journal* 62, 1604-1609.
- Binkley D & Giardina C. 1997. Nitrogen fixation in tropical forest plantations. In *Management of soil, nutrients and water in tropical plantation forests*. (Eds. Nambiar EKS and Brown AG). ACIAR Monograph No 43, Canberra, Australia.
- Binkley D & Hart S. 1989. The components of nitrogen availability assessments in forest soils. *Advances in Soil Science 10*, 57-115.
- Boddey RM, Peoples MB, Palmer B & Dart PJ. 2000. Use of the <sup>15</sup>N natural abundance technique to quantify biological nitrogen fixation by woody perennials. *Nutrient Cycling in Agroecosystems* 5: 235-270.
- Boddey RM, Urquiaga S, Neves MCP, Suhet AR & Peres JR. 1990. Quantification of the contribution of N<sub>2</sub> fixation to field-grown grain legumes a strategy for the practical application of the <sup>15</sup>N isotope dilution technique. *Soil Biology and Biochemistry* 22, 649-655.
- Buresh RJ, Smithson PC & Hellums DT. 1997. Building soil P capital in sub-Saharan Africa. In *Replenishing soil fertility in Africa*. (Eds. Buresh RJ, Sanchez PA and Calhoun FG). SSSA Special Publication Number 51 Soil Science Society of America and American Society of Agronomy, Madison, Wisconsin, USA.
- Buresh RJ & Tian G. 1998. Soil improvement by trees in sub-Saharan Africa. *Agroforestry Systems* 38, 51-76.
- Buresh RJ & Cooper PJM. 1999. The science and practice of short-term improved fallows: symposium synthesis and recommendations. *Agroforestry Systems* 47, 345-356.
- Chalk PM and Ladha JK. 1999. Estimation of legume symbiotic dependence: an evaluation of techniques based on <sup>15</sup>N dilution. *Soil Biology and Biochemistry 31*, 1901-1917.
- Chapin FS III, Moilanen L & Kielland K. 1993. Preferential use of organic nitrogen for growth by a nonmycorrhizal Artic sedge. *Nature 361*, 150-153.
- Chikowo R, Mapfumo P, Nyamugafata P and Giller KE. 2004. Woody legume fallow productivity, biological N<sub>2</sub>-fixation and residual benefits to two successive maize croops in Zimbabwe. *Plant and Soil 262*, 303.315.
- Chirwa TS, Mafongoya PL, Mbewe DNM and Chishala BH. 2004. Changes in soil properties and their effects on maize productivity following *Sesbania sesban* and *Cajanus cajan* improved fallow systems in eastern Zambia. *Biology and Fertility of Soils 40*, 20-27
- Constantinides M & Fownes JH. 1994. Nitrogen mineralization from leaves and litter of tropical plants: relationship to nitrogen, lignin and soluble polyphenol concentrations. *Soil Biology and Biochemistry 26*, 49-55.
- Danso SKA, Hardarson G & Zapata F. 1993. Misconceptions and practical problems in the use of <sup>15</sup>N soil enrichment techniques for estimating N<sub>2</sub> fixation. *Plant and Soil 152*, 25-52
- Danso SKA, Zapata F & Awonaike KO. 1995. Measurement of biological N<sub>2</sub> fixation in field-grown *Robinia pseudoacacia* L. *Soil Biology and Biochemistry* 27, 415-419.
- Deines P. 1980. The isotopic composition of reduced organic carbon. In *Handbook of Environmental Isotope Geochemistry* (Eds. Fritz P and Fontes J). Vol 1: 329-406 Elsevier, Amsterdam.
- Desaeger J & Rao MR. 1999. The root-knot nematode problem in sesbania fallows and scope for managing it in western Kenya. *Agroforestry Systems* 47, 273-288.
- Dulormne M, Sierra J, Nygren P & Cruz P. 2003. Nitrogen-fixation dynamics in a cut-andcarry silvopastoral system in the subhumid conditions of Guadeloupe, French Antilles. *Agroforestry Systems* 59,121-129.
- Duguma B & Mollet M. 1997. Provenance evaluation of *Calliandra calothyrsus* (Meissner) in the humid lowlands of Cameroon. *Agroforestry Systems 37*, 45-57.

- Fox RH, Myers RJK & Vallis I. 1990. The nitrogen mineralization rate of legume residues in soil as influenced by their polyphenol, lignin, and nitrogen contents. *Plant and Soil* 129, 251-259.
- Gallagher RS; Fernandes ECM & McCallie EL. 1999. Weed management through short-term improved fallows in tropical agroecosystems. *Agroforestry Systems* 47, 197-221.
- Gathumbi SM, Cadisch G, Buresh RJ & Giller KE. 2003. Subsoil nitrogen capture in mixed legume stands as assessed by deep nitrogen-15 placement. *Soil Science Society of America Journal* 67, 573-582.
- Gathumbi SM, Cadish G & Giller KE. 2002. <sup>15</sup>N natural abundance as a tool for assessing N<sub>2</sub>-fixation of herbaceous, shrub and tree legumes in improved fallows. *Soil Biology and Biochemistry* 34, 1059-1071.
- Gathumbi SM, Cadish G & Giller KE. 2004. Improved fallows: effects of species interaction on growth and productivity in monoculture and mixed stands. *Forest Ecology and Management 187*, 267-280.
- Giller EK. 2001. Nitrogen fixation in tropical cropping systems (2<sup>nd</sup> edition). CAB International, UK.
- Giller KE & Cadisch G. 1995. Future benefits from biological nitrogen fixation: An ecological approach to agriculture. *Plant and Soil 174*, 255-277.
- Giller KE, Cadish C, Ehaliotis E, Adams E, Sakala WB & Mafongoya PL. 1997. Building soil nitrogen capital in Africa. In *Replenishing soil fertility in Africa*. (Eds. Buresh RJ, Sanchez PA and Calhoun FG). SSSA Special Publication Number 51 Soil Science Society of America and American Society of Agronomy, Madison, Wisconsin, USA.
- Gueye M & Ndoye I. 2000. Trenching: A necessity for assessment of N<sub>2</sub> fixation in field grown *Faidherbia albida* using <sup>15</sup>N-enrichment methodology. *Arid Soil Research and Rehabilitation* 14, 233-237.
- Hairiah K, Van Noordwijk M & Cadisch G. 2000. Quantification of biological N<sub>2</sub> fixation of hedgerow trees in Northern Lampung. *Netherlands Journal of Agricultural Sciences* 48, 47-59.
- Handayanto E, Cadisch G & Giller KE. 1994. Nitrogen release from prunings of hedgerow trees in relation to quality of the pruning and incubation method. *Plant and Soil 160*, 237-248
- Hardarson G & Atkins C. 2003. Optimising biological N<sub>2</sub> fixation by legumes in farming systems. *Plant and Soil* 252, 41-54.
- Hartemink AE, Buresh RJ, Jama B & Janssen BH. 1996. Soil nitrate and water dynamics in Sesbania fallows, weed fallows, and maize. Soil Science Society of America Journal 60, 568-574.
- Hartemink AE, Buresh RJ, van Bodegom PM, Braun AR, Jama B & Janssen BH. 2000. Inorganic nitrogen dynamics in fallows and maize on an Oxisol and Alfisol in the highlands of Kenya. *Geoderma 98*, 11-33.
- Helriegel H & Wilfart H. 1888. Untersuchungen über die Stickstoffnahrung der gramineen und Leguminosen. Beilageheft Zeitschrift vereinigung Rubenzucker- Industrie. Deutsch Reichs. 234 pp.
- Högberg P. 1986. Nitrogen-fixation and nutrient relations in savanna woodland trees (Tanzania). *Journal of Applied Ecology 23*, 675-688.
- Högberg P. 1989. Root symbioses of trees in savannas. In *Mineral nutrients in tropical forest and savanna ecosystems*. (Ed. Proctor J). pp 121-136. Blackwell Scientific Publications, London.
- Högberg P. 1990. N-15 natural abundance as a possible marker of the ectomycorrhizal habit of trees in mixed African woodlands. *New Phytologist 115*, 483-486.
- Högberg P. 1997. <sup>15</sup>N natural abundance in soil-plant systems. *New Phytologist 137*, 179-203
- IFPRI. 2002. Sustainable food security for all by 2020 Proceedings of an international conference, September 4-6, 2001, Bonn, Germany (Washington DC: IFPRI 2002).
- Jama B, Buresh RJ & Place F. 1998. Sesbania tree fallows on phosphorus-deficient sites: maize yield and financial benefit. Agronomy Journal 90, 717-726.

- Jonsson K, Fidjeland L, Maghembe JA & Högberg P. 1988. The vertical distribution of fine roots of five tree species and maize in Morogoro, Tanzania. Agroforestry Systems 6, 63-69
- Kamara CS & Maghembe JA. 1994. Performance of multipurpose tree and shrub species 28 months after planting at Chalimbana, Zambia. *Forest Ecology and Management 64*, 145-151
- Karachi M, Lema N, Sabas E & Shirima D. 1994. Growth, biomass production and plant mortality of seven *Sesbania sesban* var. *nubia* and three *Sesbania macrantha* accessions at Tumbi, Tanzania. *Forest Ecology and Management 64*, 153-159.
- Kwabiah AB, Palm CA, Stoskopf NC & Voroney RP. 2003. Response of soil microbial biomass dynamics to quality of plant materials with emphasis on P availability. *Soil Biology and Biochemistry* 35, 207-216.
- Kwesiga F & Coe R. 1994. The effect of short rotation *Sesbania sesban* planted fallows on maize yields. *Forest Ecology and Management 64*, 199-209.
- Kwesiga FR, Franzel S, Place F, Phiri D & Simwanza CP. 1999. *Sesbania sesban* improved fallows in eastern Zambia: Their inception, development and farmer enthusiasm. *Agroforestry Systems* 47, 49-66.
- Kwesiga F, Akinnifesi FK, Mafongoya PL, McDermott MH & Agumya A. 2003. Agroforestry research and development in southern Africa during the 1990s: Review and challenges ahead. *Agroforestry Systems* 59, 173-186.
- Killham K. 1994. Soil Ecology. Cambridge University Press, UK.
- Leakey RRB. 1996. Definition of agroforestry revisited. Agroforestry today 8, 5-7.
- Lehmann J, Schrot G & Zech W. 1995. Decomposition and nutrient release from leaves, twigs and roots of three alley-cropped tree legumes in central Togo. *Agroforestry Systems* 29, 21-36.
- Livesley SJ, Gregory PJ & Buresh RJ. 2000. Competition in tree row agroforestry systems.

  1. Distribution and dynamics of fine root length and biomass. *Plant and Soil 227*, 149-161.
- Livesley SJ, Gregory PJ & Buresh RJ. 2002. Competition in the tree row agroforestry systems. 2. Distribution, dynamics and uptake of soil inorganic N. *Plant and Soil* 247, 177-187
- Liyanage M de S, Danso SKA & Jayasundara HPS. 1994. Biological nitrogen fixation in four *Gliricidia sepium* genotypes. *Plant and Soil 161*, 267-274.
- Lott JE, Howard SB, Ong CK & Black CR. 2000. Long-term productivity of a *Grevillea robusta*-based overstorey agroforestry system in semi-arid Kenya: I. Tree growth. *Forest Ecology and Management 139*, 175-186.
- MacLean RH, Litsinger JA, Moody K & Watson AK. 1992. The impact of alley cropping *Gliricidia sepium* and *Cassia spectabilis* on upland rice and maize production. *Agroforestry Systems* 20, 213-22.
- Mafongoya PL & Dzowela BH. 1999. Biomass production of tree fallows and their residual effect on maize in Zimbabwe. *Agroforestry Systems* 47, 139-151.
- Mafongoya PL, Giller KE & Palm CA. 1998a. Decomposition and nitrogen release patterns of tree prunings and litter. *Agroforestry Systems* 38, 77-97.
- Mafongoya PL, Nair PKR & Dzowela BH. 1998b. Mineralization of nitrogen from decomposing leaves of multipurpose trees as affected by their chemical composition. *Biology and Fertility of Soils 27*, 143-148.
- Mafongoya PL, Nair PKR & Dzowela BH. 1997. Multipurpose tree prunings as a source of nitrogen to maize under semiarid conditions in Zimbabwe. 2. Nitrogen-recovery rates and crop growth as influences by mixtures and prunings. *Agroforestry Systems* 35, 47-56.
- Maroko J, Buresh RJ & Smithson PC. 1998. Soil nitrogen availability as affected by contrasting fallow-maize systems in two soils in Kenya. *Biology and Fertility of Soils 26*, 229-234.
- McAuliffe C, Chamblee DS, Uribe-Arango H & Woodhouse Jr WW. 1958. Influence of organic nitrogen on nitrogen fixation by legumes as revealed by <sup>15</sup>N. *Agronomy Journal* 50, 334-337.
- Mekonnen K, Buresh RJ & Jama B. 1997. Root and inorganic nitrogen distributions in *Sesbania* fallow, natural fallow and maize fields. *Plant and Soil 188*, 319-327.

- Montagnini F & Nair PKR. 2004. Carbon sequestration: An underexploited benefit of agroforestry systems. Agroforestry Systems 6, 281-295.
- Mugendi DN, Nair PKR, Mugwe JN, O'Neil MK, Swift MJ & Woomer PL. 1999. Alley cropping of maize with *Calliandra* and *Leucaena* in the subhumid highlands of Kenya. Part 2. Biomass decomposition, N mineralization, and N uptake by maize. *Agroforestry Systems* 46, 51-64.
- NAS. 1980. Firewood Crops. National Academy of Science, Washington, D.C.
- Niang AI, Amadalo BA, de Wolf J & Gathumbi SM. 2002. Species screening for short-term planted fallows in the highlands of western Kenya. *Agroforestry Systems* 56, 145-154.
- Nye PH & Greenland DJ. 1960. The soil under shifting cultivation. *Technical Communication No. 51*. Commonwealth Bureau of Soils, Bucks, UK.
- Nygren P & Cruz P. 1998. Biomass allocation and nodulation of *Gliricidia sepium* under two cut-and-carry forage production regimes. *Agroforestry Systems 41*, 277-292.
- Nziguheba G, Palm CA Buresh RJ & Smithson PC. 1998. Soil phosphorus fractions and adsorption as affected by organic an inorganic sources. *Plant and Soil 198*, 159-168.
- Näsholm T, Ekblad A, Nordin A, Giesler R, Högberg M & Högberg P. 1998. Boreal forest plants take up organic nitrogen. *Nature* 392, 914-916.
- Parrotta JA, Baker DD & Fried M. 1994. Application of <sup>15</sup>N-enrichment methodologies to estimate nitrogen fixation in *Casuarina equisetifolia*. *Canadian Journal of Forest Research* 24, 201-207.
- Parrotta JA, Baker DD & Fried M. 1996. Changes in dinitrogen fixation in maturing stands of *Casuarina equisetifolia* and *Leucaena leucocephala*. *Canadian Journal of Forest Research* 26, 1684-1691.
- Peoples MB, Faizah AW, Rerkasem B & Herridge DF (ed). 1989. Methods for evaluating nitrogen fixation by nodulated legumes in the field. ACIAR *Monograph No. 11*. Canberra, Australia.
- Peoples MB, Palmer B, Lilley DM, Duc LM & Herridge DF. 1996. Application of <sup>15</sup>N and xylem ureide methods for assessing N<sub>2</sub> fixation of three shrub legumes periodically pruned for forage. *Plant and Soil 182*, 125-137.
- Pilbeam CJ, Wood M & Muange PG. 1995. Nitrogen use in maize-grain legume cropping systems in semi-arid Kenya. Biology and Fertility of Soils 20, 57-62.
- Rao MR, Mathuva MN, Gacheru E, Radersma S, Smithson PC & Jama B. 2002. Duration of Sesbania fallow effect for nitrogen requirement of maize in planted fallow-maize rotation in western Kenya. *Experimental Agriculture* 38, 223-236.
- Raussen T. 1998. Advocating choice: Options for soil-fertility management on small-scale farms of the eastern Zambian plateau. In *Carbon and nutrient dynamics in natural* agricultural tropical ecosystems. (Eds. Bergström L and Kirchmann H). CAB International, Wallingford, UK, pp 261-279.
- Resh SC, Binkley D and Parrotta JA. 2002. Greater soil carbon sequestration under nitrogen-fixing trees compared with *Eucalyptus* species. *Ecosystems* 5, 217-231.
- Sanchez P. 2002. In International Food Policy Research Institute, Sustainable Food Security for All by 2020 - Proceedings of an International Conference, September 4-6, 2001, Bonn, Germany (Washington, DC: IFPRI, 2002).
- Sanchez PA & Palm CA. 1996. Nutrient cycling and agroforestry in Africa. *Unasylva 185* (47), 24-28.
- Sangakkara UR, Hartwig UA & Nosberger J. 1995. Growth and nitrogen fixation of Phaseolus vulgaris as affected by temperature, soil moisture and potassium. In *Nuclear techniques in soil-plant studies for sustainable agriculture and environmental preservation*, pp 263-272. IAEA, Vienna.
- Sanginga N, Danso SKA & Zapata F. 1996. Field measurements of nitrogen fixation in leguminous trees used in agroforestry systems: Influence of <sup>15</sup>N-labelling approaches and reference trees. *Biology and Fertility of Soils 23*, 26-32.
- Sanginga N, Vanlauwe B & Danso SKA. 1995. Management of biological N<sub>2</sub> fixation in alley cropping systems: Estimation and contribution to N balance. *Plant and Soil 174*, 119-141.
- Schmidt S, Stewart GR, Turnbull MH, Erskine PD & Ashwath N. 1998. Nitrogen relations of natural and disturbed plant communities in tropical Australia. *Oecologia 117*, 95-104.

- Schroth G. 1999. A review of belowground interactions in agroforestry, focussing on mechanisms and management options. *Agroforestry Systems* 43, 5-34.
- Schroth G, Kolbe D, Pity B & Zech W. 1996. Root system characteristics with agroforestry relevance of nine leguminous tree species and a spontaneous fallow in a semi-deciduous rainforest area of West Africa. *Forest Ecology and Management 84*, 199-208.
- Shearer G & Kohl DH. 1986. N<sub>2</sub>-fixation in field settings: estimations based on natural <sup>15</sup>N abundance. *Australian Journal of Plant Physiology* 13, 699-756.
- Sierra J & Nygren P. 2005. Role of root inputs from a dinitrogen-fixing tree in soil carbon and nitrogen sequestration in a tropical agroforestry system. *Australian Journal of Soil Research* 43, 667-675.
- Sileshi G, Maghembe JA, Rao MR, Ogol CKPO & Sithanantham S. 2000. Insects feeding on *Sesbania* species in natural stands and Agroforestry systems in southern Malawi. *Agroforestry Systems* 49, 41-52.
- Torquebiau EF & Kwesiga F. 1996. Root development in a *Sesbania sesban* fallow maize system in Eastern Zambia. *Agroforestry Systems 34*, 193-211.
- Unkovich MJ & Pate JS. 2000. An appraisal of recent field measurements of symbiotic N<sub>2</sub> fixation by annual legumes. *Field Crops Research* 65, 211-228.
- van Noordwijk M, Hairiah K, Luciana B & Cadisch G. 1998. Tree-soil-crop interactions in sequential and simultaneous agroforestry systems. In *Carbon and nutrient dynamics in natural agricultural tropical ecosystems*. (Eds. Bergström L and Kirchmann H) CAB International, Wallingford, UK, pp. 173-190.
- Viera-Vargas MS, de Oliveira O, Souto CM, Cadisch G, Urquiaga S and Boddey RM. 1995. Use of different <sup>15</sup>N labelling techniques to quantify the contribution of biological N2 fixation to legumes. *Soil Biology and Biochemistry 27*, 1185-1192.
- Vågen T-G, Lal R & Singh BR. 2005. Soil carbon sequestration in sub-Saharan Africa: a review. *Land Degradation and Development* 16,53-71.
- WAC. http://www.worldagroforestrycentre.org/ (accessed 29 June 2005).
- Witty JF. 1983. Estimating N<sub>2</sub>-fixation in the field using <sup>15</sup>N-labelled fertilizer: some problems and solutions. *Soil Biology and Biochemistry 15*, 631-639.
- World Bank. 2004. African development indicators 2004. Washington D.C.
- Young A. 1989. Agroforestry for soil conservation. CAB International, Wallingford, UK.
- Young A. 1997. Agroforestry for soil management. CAB International, Wallingford, UK.

## Acknowledgements

Once upon a time I started this work with great enthusiasm. Fortunately, I could not imagine the obstacles on the way before I could complete the task more than a decade later. Many people are involved in the work of generating a thesis. I want to thank all of you who have supported me in one way or another during these years.

I am most grateful to my supervisors Professors Peter Högberg and Anita Sellstedt, and Dr Roland Buresh. I want to thank Peter for giving me the opportunity to dig my way deep into agroforestry and  $N_2$  fixing trees in the tropics, areas of great interest for me already when I started my forestry studies, for introducing me to the field of  $^{15}N$  and for patiently scrutinising my manuscripts.

I want to thank Anita for never failing support, valuable discussions and constructive criticism, for enthusiastic encouragement, helping me to stay on track and for valuable comments on the manuscripts.

Special thanks to Roland for valuable advice and constant interest in the fieldwork. Your great experience, thorough knowledge of soils and never-ending enthusiasm made my periods in the field extremely fruitful. I appreciate your generous support even including practical matters concerning Nairobi life and opening your home for me and my family.

I am indebted to ICRAF for institutional endorsement. The work was greatly facilitated by Obadiah Kyunguti, field technician, and by the committed field staff putting a lot of effort and patience into fieldwork, sorting roots, grinding samples etc. I am obliged to the ICRAF soils laboratory staff for carrying out a huge number of analyses.

I am very grateful to past and present PhD students and colleagues at the Department of Forest Ecology for their companionship and support during all these years. Skilful laboratory analyses were performed by the laboratory staff at the department. Fundamental for this thesis was the huge number of <sup>15</sup>N analysis thoroughly carried out by Håkan Wallmark.

To find a balance in life also the non-working hours are important so thank heavens for IKSU activities, for horses, for public libraries and for FRIENDS!

I want to thank my husband, Johan for support and encouragement and my daughter, Thilini, for putting up with me all these years. Thank you for sharing most of my fieldwork periods in Kenya as well as for all mountain trips, bringing exhaustion of the body and tranquillity of mind.

Finally, I want to thank my mother and my late father for always standing behind me, never questioning my winding ways through life.

This thesis was financially supported by the SAREC grant no. SWE-1993-133, gratefully acknowledged.