

Swedish University of Agricultural Sciences Faculty of Forestry Uppsala, Sweden

Effects of complete deep-soil cultivation on initial forest stand development

GÖRAN ÖRLANDER Växjö University

FREDRIK NORDBORG and PER GEMMEL

Southern Swedish Forest Research Centre

Studia Forestalia Suecica No. 213 · 2002

ISSN 0039-3150 ISBN 91-576-6294-0

Abstract

¹Örlander, G., ^{2.3}Nordborg, F. & ²Gemmel, P. 2002. Effects of complete deep-soil cultivation on initial forest stand development, *Studia Forestalia Suecica 213*, 20 pp. ISSN 0039-3150. ISBN 91-576-6294-0.

Long-term effects of complete deep-soil cultivation on forest growth and yield were evaluated in an experiment initiated in 1988 on six different sites in Sweden. Complete deep-soil cultivation was compared with less intensive site preparation. Ten years after the start, growth, stand structure, damage and survival were evaluated. Conifer seedling growth and survival on sandy sites, frost-prone sites or both, generally increased following deepsoil cultivation compared to patch scarification. Silty sites exposed to summer frost were also positively affected by deep-soil cultivation, although the risk of frost-heaving increased. For deciduous seedlings the result varied, but survival in birch was improved by deep-soil cultivation. On former famland, deep cultivation may effectively control competing vegetation. Deep-soil cultivation in strips over half the area appeared to be as efficient as complete treatment. This has financial and environmental implications. Deep cultivation reduced variability in tree size, since it provided a more uniform environment during stand establishment. When long-term effects of complete deep-soil cultivation on forest growth and yield are evaluated, the significant differences in stand establishment demonstrated in the study must be considered. Future revisions of the experiment must address the question of the long-term effects of intensive soil cultivation on forest growth and yield.

Keywords: forest regeneration, intensive soil scarification, seedling damage, seedling establishment, stand structure, *Picea abies, Pinus contorta, Pinus sylvestris, Betula pendula, Tilia* cordata, Quercus robur, Norway spruce, Lodgepole pine, Scots pine, Silver birch, Smallleaved lime, Pedunculate oak

¹ Dept. of Forestry and Wood Technology, School of Industrial Engineering, Växjö University, SE-351 95 Växjö University, Sweden; ² SLU, Southern Swedish Forest Research Centre, Box 49, SE-230 53 Alnarp, Sweden; ³ Corresponding author.

Contents

Introduction, 3	Discussion, 14
Materials and methods, 4	Damage and mortality, 14
Experimental areas and treatments, 5	Growth, 17
Seedling measurements, 9	Stand structure, 18
Soil sampling and analysis, 9	Practical considerations, 18
Calculations and statistical analysis, 10	Consideration of future uses of
Results, 10	the experiment, 18
Mortality and damage, 10	References, 19
Stand development, 12	Acknowledgements, 20

Introduction

On many site types, the soil is cultivated before being planted after clearfelling. In Sweden, most clearfelled areas are mechanically scarified, predominantly by disc-trenching (Anon., 1998). Soil scarification generally promotes the rapid establishment of planted seedlings (e.g. Nilsson & Örlander, 1999). In many studies, soil scarification or ploughing of forest soil has improved survival and early growth. If a high proportion of the surface is exposed, the risk of night frost decreases (Kohh, 1970; Neckelman, 1998). Owing to the control of competing vegetation, scarification reduces competition for water and nutrients (Ross & Malcolm, 1982; Neckelman, 1998; Nilsson & Örlander, 1999). Scarification methods which result in the exposure of mineral soil around the seedling decrease the risk of damage by the pine weevil (Hylobius abietis; Neckelman, 1998; Örlander & Nilsson, 1999). Scarification increases soil temperature (Lähde. 1978; Ross & Malcolm, 1982; Örlander, Hallsby, Gemmel & Wilhelmsson, 1998), a factor which favours root growth and seedling establishment, especially in northern forests (Örlander. Gemmel & Hunt, 1990). Exposure of mineral soil may also be detrimental in some cases, and may lead, e.g., to an increased risk of frostheaving (Goulet, 1995).

Deep cultivation may result in improved soil aeration (e.g. Thompson, 1984). Soil water relations are often improved by cultivation, since the soil's infiltration capacity may increase and moisture is better conserved if the organic material is ploughed into the mineral soil, rather than kept intact on the surface (Buchholz & Neumann, 1964). Deep cultivation decreases soil density (Ross & Malcolm, 1982). The reduced density, and the incorporation of organic matter in the soil profile, increase root penetration and rooting volume (Hochtanner & Seitschek, 1964; Hetch, Kramer & Wessels, 1981; Ross & Malcolm, 1982), and thereby increase the amount of water and nutrients available for tree growth.

Scarification, and especially the ploughing of forest soil, has sometimes improved site productivity (cf. Wittich, 1942; Hochtanner & Seitschek, 1964; Wilson & Pyatt, 1984).

However, there has been concern that the

early, advantageous effects of intensive soil preparation do not persist throughout the rotation (e.g. Thomson & Neustein, 1973; Lundmark, 1977; Wilson & Pyatt, 1984; Johansson, 1987). As early as 1926, Wittich (Rehfuess, 1978) showed that ploughed soils may lose significant amounts of organic material and N, compared to unploughed soils. Several other examples exist of the loss of C and nutrients after ploughing, mixing or disc-trenching (e.g. Burschel, Eder, Kantari & Rehfuess, 1977; Rehfuess, 1978; Vitousek. Andariese. Matson. Morris & Sanford, 1992). Johansson (1994) demonstrated that needles decompose and release N and Ca faster on scarified than on untreated areas. Results from long-term Swedish experiments on Scots pine on poor, sandy sediments suggest, however, that site productivity may increase despite a considerable loss of C and N (Örlander, Egnell & Albrektson, 1996). The results of Kardell (1987) also support that finding.

A deep-cultivation experiment in Scotland, followed for 30 years, showed that growth improved during the first ten years after complete deep-cultivation. However, during the following ten years, trees on control plots grew better than trees on deep-cultivated plots (Thomson & Neustein, 1973). A third analysis, conducted ten years later, showed (a) that current increment was approximately equal for all treatments, (b) that the difference in volume vield after ten vears still remained, and (c) that benefits from deepcultivation might still be present (Wilson & Pyatt, 1984). This experiment clearly demonstrates that it is difficult to draw any conclusions about long-term yield when the stand is too young.

As mentioned above, site preparation will often lead to higher survival and initial growth, hence to a higher stocking density. Growth conditions become more uniform following site preparation, which may result in decreased variation in the seedling stand. Moreover, variation in tree size usually increases with stand age until crown closure (Lieffers & Titus, 1989). High variability in tree size may increase the level of self-thinning, thereby negatively affecting forest yield (Nilsson & Allen, 2002). In comparisons of the long-term effects of soil treatment, it is important to consider both stocking density and stand structure, since they may be important to carrying capacity and wood production during the rotation.

In 1988, experiments were established at six localities in Sweden, to study the long-term effects of intensive soil preparation on growth, yield and stand structure. The main aim of the present study was to investigate the establishment phase of those experiments; a second aim was to determine whether they could be used in future growth and yield studies. Three main hypotheses were tested in the present study: (i) That deep, complete soil cultivation causes increased seedling growth compared to less intensive site preparation; (ii) That damage and mortality are reduced on plots with deep, complete soil cultivation compared to plots with less intensive site preparation; and (iii) That variation in tree height is smaller on plots with deep, complete soil cultivation compared to plots with less intensive site preparation.

Materials and methods

From 1988, six experiments in the same series were established in three regions of Sweden (Fig. 1). Trollberget and Degerön are situated in the north, Sandbäcken and Norrekvarn in the southern interior, and Sperlingsholm and Härsängen in the southwestern coastal region. In each region, one experiment was situated on former farmland and one on forest land. Only sites that could be ploughed were selected for the study; hence coarse-textured till soils with boulders were excluded. The soil texture varied from sand to clayey till, and the soil moisture class was dry or mesic. Site details are given in Table 1.

Randomised block experiments with four replications were established on all sites except one, which had only two replications (Table 2). Two treatments were included in the study: deep, complete soil cultivation, and a control. The control plots were also subjected to soil treatment, but this was as limited as possible, to secure early seedling establishment (Table 2). On forest land, stumps were removed from the plots before ploughing. For practical reasons, the stumps were replaced on top of the soil on

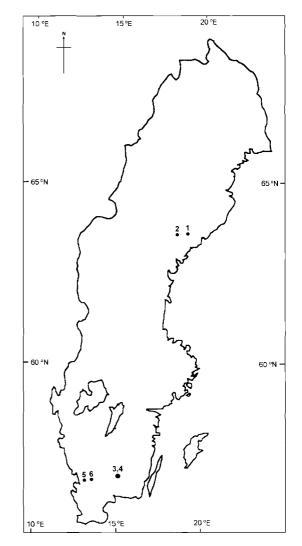


Fig. 1. Geographical location of the experiments. 1 = Trollberget, 2 = Degerön, 3 = Sandbäcken, 4 = Norrekvarn, 5 = Sperlingsholm and <math>6 = Härsängen.

one site, and removed from the other two sites. The soil was ploughed to a depth of 40–60 cm on all sites. The humus layer was placed deep in the soil below the mineral soil, most of it in the deeper half of the ploughed soil profile (Fig. 2). In three of the experiments, agricultural equipment was used for ploughing. In the remaining three experiments, an excavator was used to turn over the soil in a similar way. The plots were planted with various tree species, and in some cases with mixtures of species. The tree species were selected to fit each site. In some cases, restocking was carried out, to create fully stocked plots (Table 2).

	Site	Site											
	Trollberget	Degerön	Sandbäcken	Norrekvarn	Sperlingsholm	Härsängen							
Site number Latitude, 'N Longitude, 'E Altitude (m.a.s.l.) Previous land use Soil texture Soil moisture Vegetation type	1 64-10' 19-55' 120 Farmland Silt Mesic Grass	2 64°11' 19°40' 150 Forest Sand Dry Lichen	3 57°10' 14°46' 180 Farmland Silty sand Mesic Grass	4 57°11' 14°47' 180 Forest Silt Mesic Grass	5 56°41' 12°55' 25 Farmland Clayey till Mesic Grass	6 56°42' 13°20' 170 Forest Sand Dry Grass							

Table 1. Site description

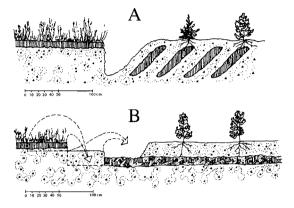


Fig. 2. Principle sketches of the deep soil-cultivation profiles in the experiment. Profile A corresponds to Trollberget and Degerön, while profile B corresponds to Sandbäcken, Norrekvarn, Sperlingsholm and Härsängen.

Experimental areas and treatments

Trollberget

Trollberget is situated *ca.* 50 km NW of Umeå (64°10'N, 19°55'E), on a southwest slope on former farmland (Fig. 1). The land had been used for hay production, and was abandoned several years before the experiment was established. The entire area was covered with grass when the experiment was established. The soil texture was mainly silt, and the organic content in the topsoil was relatively low, since the field had not been intensively cultivated. The bulk density was approx. 1.1 g cm⁻³ in the topsoil and 1.9 g cm⁻³ in the pure mineral soil. The *p*H of the mineral soil was 5.3. The soil had relatively low amounts of N and high amounts of Al, Fe and Mn (Tables 3, 4).

Deep-cultivated plots were ploughed with a large, double-mouldboard farm plough to a depth of ca. 40 cm (Fig. 2a). Control plots were tilt-ploughed, the tilts being about 10 cm deep. The plots were divided into two subplots of

equal size $(20 \times 20 \text{ m})$ and planted with silver birch (*Betula pendula* Roth) and Norway spruce (*Picea abies* (L.) Karst.), respectively. The soil treatment was carried out in November 1987, and planting was done in May 1988.

Degerön

Degerön is situated *ca.* 60 km NW of Umeå (64°11'N, 19°40'E) on a level sand deposit close to the river Vindelälven (Fig. 1). The previous stand was a pure pine forest, felled one year before the experiment was established. The soil texture was sand, the soil moisture class was dry, and the vegetation type was lichen. The humus layer was *ca.* 3 cm thick. The bulk density of the mineral soil before treatment was *ca.* 1.7 g cm⁻³. The *p*H of the mineral soil and humus layer was 6.2 and 5.6, respectively. The sandy soil had small amounts of nutrients, with low values for *e.g.* N and K (Tables 3, 4).

Deep-cultivated plots were ploughed to a depth of *ca.* 50 cm in May 1998, by means of a large, single-mouldboard farm plough (Fig. 2a). Control plots were manually patch-scarified $(4 \times 4 \text{ dm})$. The plots were planted with lodge-pole pine (*Pinus contorta* Douglas) a few days after ploughing.

Sandbäcken

Sandbäcken is situated in Asa Experimental Forest, *ca.* 40 km NW of Växjö (57°10'N, 14°47'E) on a slight, east-facing slope on former farmland (Fig. 1). The land had been used for grazing and hay production, and was abandoned several years before the experiment was established. The area was covered with dense grass when the experiment started. The soil texture was sand with some silt. The cultivated topsoil (down to the previous ploughing depth) was easily distinguished from the mineral soil

	Site					
	Trollberget	Degerön	Sandbäcken	Norrekvarn	Sperlingsholm	Härsängen
No. of blocks	4	4	2	4	4	4
Plot size	40×20 m	30 × 30 m	20×25 m	30×30 m	40×40 m	40×40 m
Tree species (1)	Norway spruce	Lodgepole pine	Silver birch	Norway spruce	Pedunculate oak	Norway spruce
Provenance (1)	Hissjö	SCAa	Asarum	Vitebsk, Tolotjin	Gebeit II, NL	Emmaboda
Seedling type, age (1)	Container, 2 yrs	Container, 2 yrs	Bare-rooted, 2 yrs	Bare-rooted, 3 yrs	Bare-rooted, 4 yrs	Bare-rooted, 4 yrs
Tree species (2)	Silver birch	-	-	Scots pine	Small-leaved lime	
Provenance (2)	AC Bureå 300			Albjershus	Dalby	
Seedling type, age (2)	Container, 1 yr			Bare-rooted, 2 yrs	Bare-rooted, 2 yrs	
Spacing	$2 \times 2 \text{ m}^{\text{b}}$	2×2 m	2×2 m	$2 \times 2 \text{ m}^{c}$	$1.3 \times 1.3 \text{ m}^{d}$	2×2 m
Ploughing, method	Double plough	Single plough	Excavator	Excavator	'Reol' plough	Excavator
Ploughing, depth (cm)	40	50	60	60	60	60
Stump treatment		Returned		Removed		Removed
Reference soil treatment	Shallow-furrow plough	Patch	Herbicide	Pateh + herbicide	Herbicide	Patch
Ploughing date	Nov. 1987	May 1988	March 1990	Apr. 1990	Nov. 1989	Apr. 1990
Planting date	May 1988	May 1988	May 1990	May 1990	May 1990	May 1990
Replacement planting			May 1990, 1991	May 1991		May 1994

Table 2. Description of treatments

^aLat. 60'10', long. 128''20', 800 m. ^bPlanted in separate subplots, 20 × 20 m. ^cMixed 2:1, Norway spruce: Scots pine. ^dMixed 4:1, Oak: Lime.

Location	Soil type	Depth, cm	pН	С	N	Р	К	Ca	Mg	S	Na	В	Al	Cu	Fe	Mn	Мо	Zn	Density
Trollberget	Topsoil	0-25	mv	mv	0.08	0.054	0.20	0.255	0.459	0.014	0.013	0.008	1.51	0.0008	4.45	0.064	0.002	0.005	1.13
D "	Mineral soil	25 - 50	5.30	mv	0.03	0.063	0.26	0.325	0.577	0.006	0.016	0.009	1.60	0.0013	5.21	0.093	0.003	0.007	1.93
Degerön	Humus layer	0-3	5.60	mv	0.31	0.038	0.08	0.154	0.106	0.034	0.010	0.002	0.47	0.0004	1.00	0.016	0.001	0.002	0.35
	Mineral soil	3 - 50	6.20	mv	0.02	0.031	0.07	0.122	0.171	0.007	0.010	0.003	0.87	0.0003	1.79	0.019	0.001	0.003	1.73
Sandbäcken	Topsoil	0-31	6.14	3.57	0.29	0.057	2.12	0.619	0.370	0.012	1.674	0.003	1.05	0.0007	1.46	0.036	0.002	0.005	0.62
	Mineral soil	31-50	5.84	1.33	0.12	0.039	1.84	0.391	0.450	0.012	1.302	0.003	0.82	0.0009	1.57	0.019	0.001	0.005	1.10
Norrekvarn	Humus layer ¹	0-30	3.90	8.11	0.36	0.028	1.88	0.324	0.136	0.014	1.314	0.001	0.90	0.0002	0.57	0.011	0.001	0.002	0.19
	Mineral soil	30-50	4.36	1.75	0.08	0.025	2.22	0.487	0.212	0.003	1.477	0.002	0.94	0.0002	0.94	0.015	0.001	0.002	1.20
Sperlingsholm	Topsoil	0-31	5.98	2.28	0.21	0.054	3.45	0.647	0.431	0.009	1.937	0.004	1.03	0.0006	1.87	0.042	0.002	0.005	0.92
	Mineral soil	31 - 50	6.01	0.52	0.06	0.028	3.09	0.464	0.421	0.003	2.254	0.007	0.82	0.0013	3.33	0.053	0.002	0.005	1.04
Härsängen	Humus laver ¹	0-37	4.51	7.36	0.35	0.039	1.82	0.309	0.128	0.007	1.290	0.003	0.96	0.0002	1.38	0.018	0.001	0.002	0.37
5	Mineral soil	37-50	4.62	1.55	0.09	0.028	6.60	0.453	0.223	0.006	1.629	0.004	0.72	0.0002	1.71	0.025	0.001	0.003	1.51

Table 3. Concentration of elements (%) in the topsoil and mineral soil at each location. Soil density in $g \text{ cm}^{-3}$

mv=missing value. ¹Mineral soil mixed with organic matter (A-horizon) included.

Location	N	Р	K	Ca	Mg	S	Na	В	Al	Cu	Fe	Mn	Мо	Zn
Trollberget	3423	4548	18175	22867	40782	675	1118	668	119979	85	376744	6310	241	502
Degerön	1796	2568	5887	10116	14044	574	858	279	71210	25	146782	1557	123	239
Sandbäcken	8112	1917	79424	20133	16556	483	59560	141	37348	32	61147	1099	64	183
Norrekvarn	4012	762	64156	13560	5873	153	43052	42	27841	6	25899	415	39	50
Sperlingsholm	7152	2088	159088	27552	20566	315	99582	253	45518	43	119025	2231	81	254
Härsängen	6527	1079	154006	13077	6109	213	49458	119	27187	7	52357	728	45	88

Table 4. Amount of some elements in the soil profile (0-50 cm), kg ha⁻¹

below. The cultivated soil was *ca.* 31 cm deep. The bulk density of the mineral soil was *ca.* 1.1 g cm⁻³. The *p*H of the mineral soil and topsoil was 5.8 and 6.1, respectively. The soil was relatively rich in nutrients, *e.g.* N (Tables 3, 4).

Plots 20×25 m in size were laid out and replicated twice. There was insufficient land suitable for further replications, and plots were relatively small. The soil in deep-cultivated plots was turned over by an excavator. The soil was deepcultivated in March 1990, to a depth of 50-60 cm (Fig. 2b). The vegetation on control plots was treated with a herbicide (11 glyphosate ha^{-1}) before planting, and this was repeated the following spring. The plots were planted with silver birch (Betula pendula Roth) in May 1990. The plots were protected by an electric fence from browsing by roe deer (*Capreolus capreolus*) and European elk (Alces alces). Seedlings that died during the first two years after planting were replaced (Table 2). In total, 7% of the seedlings on deep-cultivated plots, and 22% on control plots, were replanted.

Norrekvarn

Norrekvarn is also situated on forest land in Asa Experimental Forest (Fig. 1). The previous forest was a mixed pine and spruce stand that was clearfelled seven years before the experiment was established. The site was unsuccessfully regenerated in 1987 by disc-trenching and planting. The few remaining seedlings were removed from all plots before the experiment began. The soil texture was silty, with some sand and clay. The humus layer was *ca*. 11 cm thick, but there was a relatively thick horizon (*ca*. 20 cm), in which humus and mineral soil were mixed. The bulk density of the mineral soil was *ca*. 1.2 g cm⁻³, and *p*H in the mineral soil and topsoil was 4.4 and 3.9, respectively (Tables 3, 4).

In April 1990, the soil in deep-cultivated plots was turned over by means of an excavator to 50-60 cm depth (Fig. 2b). Two of the blocks were completely tilled, and two were tilled in 1-m-wide strips 1 m apart; thus 50% of the plot was untreated. The control plots were manually patch-scarified before planting. The experimental area was fenced against browsing animals. The plots were planted with Norway spruce (*Picea abies* (L.) Karst.) and Scots pine (*Pinus sylvestris* L.) in May 1990. The spruces were planted at 2×2 m spacing, and the Scots pines

were planted close (25-30 cm) to every second Norway spruce seedling in the same planting position. The two species were mixed in a ratio of 2:1. Immediately after planting, the seedlings were damaged by severe night-frost in May and June 1990 (cf. Örlander & Langvall, 1993). Seedlings with severe damage, which had not recovered during 1990, were replaced in May 1991. On the control plots, 69% of the Scots pine was replaced, whereas the percentage in deep-tilled plots was considerably lower (17%). Corresponding figures for Norway spruce were 18% and 1% for control and deep-cultivated plots, respectively. The control plots were patchscarified before replanting, and the field vegetation was treated with a herbicide (11 glyphosate ha^{-1}) in 1992. The minimum temperature was recorded on the control and deep-cultivated plots twice weekly during June and July 1990. One minimum thermometer each was placed on the control area, on the completely deepcultivated area and on both the cultivated and the untreated area of the partly scarified plots. The thermometers were placed 0.25 m and 1.5 m above the soil surface, but the 1.5 m level was omitted from the cultivated area of the partly scarified plots.

Sperlingsholm

Sperlingsholm is situated *ca.* 10 km NE of Halmstad (56°41′N, 12°55′E), on a south-east slope on former farmland (Fig. 1). The land had been used for agriculture until the year before the experiment was established. The area was covered with dense grass at the time. The soil texture was clay. The cultivated topsoil (down to the previous ploughing depth) was easily distinguished from the pure mineral soil below; the cultivated soil was *ca.* 37 cm deep. The bulk density of the mineral soil was *ca.* 1.0 g cm⁻³. The *p*H of both the mineral soil and the topsoil was 6.0. The soil was rich in most nutrients compared to other sites in the experiment (Tables 3, 4).

Deep-cultivated plots were ploughed in April 1990 by means of a large, double farm plough (Fig. 2b). The ploughing depth was 50–60 cm. The vegetation on control plots was treated with a herbicide (1 kg ha⁻¹ glyphosate) before planting, with a repeat treatment in the winters of 1990 (1 kg ha⁻¹ terbutylazine and 2 kg ha⁻¹ propyzamide) and 1992 (2 kg ha⁻¹ propyzamide)

ide). The plots were planted with pedunculate oak (Quercus robur L.) and small-leaved lime (Tilia cordata Mill.) in May 1990. The oaks and limes were planted at a regular spacing of 1.3×1.3 m, and mixed in a ratio of 4:1 (oak:lime). The plots were fenced against hare (Lepus spp), roedeer and European elk.

Härsängen

Härsängen is situated ca. 20 km E of Halmstad (56°42'N, 13°20'E) on level forest land (Fig. 1). The previous forest was of mixed pine and spruce, felled in the winter of 1986-1987. A shelterwood of Scots pine was retained for natural regeneration, and the stand was scarified for the same reason. The shelterwood was wind-thrown in 1987. The site had then unsuccessfully regenerated, and only a few living seedlings remained when the experiment was established. Those seedlings were removed from all plots. The soil texture was sand. The humus layer was ca. 10 cm thick, but there was a relatively thick horizon (ca. 20 cm) in which the mineral soil had a high organic content. The bulk density of the mineral soil was *ca.* 1.5 g cm⁻³. The *p*H of the topsoil and pure mineral soil was 4.5 and 4.6, respectively.

The soil in deep-cultivated plots was turned over to 50-60 cm depth by means of an excavator, in April 1990 (Fig. 2b). Two of the blocks were completely tilled, and two were tilled in 1-m-wide strips 2 m apart; thus 50% of the plot was untreated. The control plots were manually patch-scarified before planting. In May 1990, the plots were planted with Norway spruce (*Picea abies*) at 2×2 m spacing. Many seedlings were damaged by frost in the years after planting. By 1993, mortality was so high on control plots that additional planting was required. Seedlings of the same provenance were planted at the original spacing in the spring of 1994, but the replanted rows were placed between the original rows. Surviving seedlings were retained. Before replanting, the soil in the planting spots was turned over in 50×50 cm patches with a small excavator.

Seedling measurements

Seedling survival, damage and height were assessed after the first, second, third, fifth and tenth growing seasons after planting. Records were kept for individual trees throughout the ten years. Four classes of severity of seedling damage were recognised: undamaged, slightly damaged, severely damaged, and dead. The category severely damaged included seedlings with damage that could be expected substantially to reduce seedling height growth. The following injures were recorded: frost, drought, flood, damage related to competing vegetation, browsing, insects (mainly pine weevil, *Hylobius abietis*), and unknown. During the first five years, all seedlings were measured, except at Sperlingsholm, where every third row was assessed (owing to the large number of seedlings).

Ten years after planting, stem diameter was measured at 1.3 m height and at the root collar for trees shorter than 1.3 m. At Degerön, both height and diameter were measured on every third tree, and at Trollberget, on every tree. At the other sites, the diameter of all trees was measured, and the height of every fifth tree.

At Härsängen, a dense natural regeneration of Scots pine was established, particularly on deep-cultivated plots. The height and number of naturally regenerated trees were recoded for each species in both treatments, on each of four circular plots of area 10 m^2 .

Soil sampling and analysis

Soil was sampled at the establishment of the experiments, mainly as a reference for future nutrient analysis. The samples were taken systematically over the entire experimental area. and in some cases on control plots if ploughing had been done. At least ten soil samples were collected from each site, except Trollberget, where only three samples were collected. Each soil sample was separated into two sampling levels (Table 3). The first level was pure organic material or mixed humus and mineral soil. On farmland, the former ploughing depth determined the first level. The next sample was taken in pure mineral soil down to 50 cm depth. Soil samples from each level were mixed into one composite sample for each level and site. Sample weights varied between 0.5 and 7.0 kg. Each soil sample was analysed in respect of its texture according to standard procedures, including dry-sieving and sedimentation analysis for fine particles.

The chemical analyses included the total content of N, P, K, Ca, Mg, S, Na, B, Al, Cu, Fe, Mn, Mo, and Zn for all soil samples, and the total content of C in soil samples from all southern experiments. Analyses were made by inductive-coupled plasma atomic emission spectrometry (ICP-AES, Perkin Elmer, Plasma II Emission Spectrometer: Perkin-Elmer Instruments, Shelton, CT, USA). Before analysis, the soil samples were wet-digested in 10 ml $HNO_3 + 1$ ml $HClO_4$ and 10 ml HF. The total N and C content was analysed with a CHN elemental analyser (Perkin Elmer 2400). Soil pH was measured after mixing in deionised water at a ratio of 1:2 by weight (solid/extractant).

Calculations and statistical analysis

Before each test, mean values for height and diameter were calculated for each plot. The frequency of damaged and dead seedlings was also calculated per plot; data were then arcsinesquare root-transformed according to Zar (1986). The general linear model (GLM) procedure of the SAS software (SAS Institute, Inc., Cary, NC, USA) for randomised block designs was used for statistical testing.

At Sandbäcken, some seedlings were replaced in the first two years after planting. These seedlings were not included in the analysis of growth and damage. At Norrekvarn, replanted seedlings did not differ significantly as regards growth and damage in the following years, and were therefore not separated in the presentations. The figures for seedlings killed during the first season are therefore not presented in Table 5, but are included in the analysis of frost damage in Fig. 3. The Norway spruce seedlings were divided into two groups before their growth was analysed. The one group consisted of seedlings planted in the same planting position as a Scots pine seedling, while the other consisted of Norway spruce planted without a neighbour. The SAS-GLM procedure for split-plot designs was used to analyse the effect of a neighbouring tree. Growth and survival of seedlings planted after the two intensities of soil treatment, complete and striptreatment, were also statistically tested by the same procedure. Since the difference between the two soil treatments was not significant, they were not separated in subsequent analyses.

Finally, at Härsängen, original and replanted seedlings were separated in the statistical analyses. At Härsängen and Norrekvarn, an analysis of frost damage was carried out for the planting season and the following year. At Norrekvarn, where frost damage was very severe during the first growing season after planting, frost damage for this year was analysed. At Härsängen, the most severe frost damage for every seedling during the two first seasons after planting was used in the analysis. The classes analysed were severe damage, severe damage + dead, and dead.

Top height, defined as the mean height of the 100 tallest trees ha⁻¹, was calculated for all sites except Trollberget in years 5 and 10. On sites with mixed stands, the species with the largest mean height was used for this calculation.

Results

Mortality and damage

First 5 years

There was great variation in mortality and severe damage between the sites (Table 5).

At both Härsängen and Norrekvarn, low night air temperatures occurred during the first part of the growing season, and a high proportion of the damaged seedlings on these sites was injured by frost. At Norrekvarn, an analysis of the damage by frost during year 1 showed that control plots had both more dead and dead + severely damaged seedlings of both Scots pine and Norway spruce than deep-cultivated plots (Fig. 3: for Scots pine, P = 0.0029 for dead plants. 0.0198 for dead+severely damaged plants: for Norway spruce the corresponding P values were 0.0082 and 0.0065). An analysis of Härsängen showed that deep-cultivated plots had significantly fewer dead + severely damaged seedlings than the control plots for year 1 and 2 (Fig. 3, P value = 0.0029). The minimum air temperature at 25 cm height was 3-7 °C higher on deep-cultivated plots than on control plots at Norrekvarn (Fig. 4). The minimum temperature on strip-cultivated blocks was about the same as that on completely cultivated blocks. The minimum temperature was higher at 1.5 m than at 25 cm, and there was only one minor difference between treatments.

Year 10

Deep-cultivated plots generally had lower mortality than control plots ten years after planting,

			Dead					Dead + severely damaged					
Location	Tree species	Soil treatment	Year 1	Year 2	Year 3	Year 5	Year 10	Year 1	Year 2	Year 3	Year 5	Year 10	
Degerön	Lodgepole pine	Control Deep-cultivated	0.7 0.7	1.1 0.7	1.1 0.9	1.3 1.0	_	0.7 0.7	1.8 2.4	1.3 1.2	3.0 1.4		
Trollberget Trollberget	Silver birch Norway spruce	Control Deep-cultivated Control Deep-cultivated	5.0 6.7 0.0 0.0	6.0 10.0 0.3 0.3	10.3 14.3 0.8 1.5	20.3 24.5 8.8 2.5	64.2 43.0 9.5 5.3	11.5 12.7 0.3 0.0	21.0 24.0 12.7 22.8	44.7 45.2 19.3 24.2	79.3 82.3 57.0 64.0	99.7 99.8 16.2 28.2	
Sandbäcken	Silver birch	Control Deep-cultivated	$\begin{array}{c} 0.0 \\ 0.0 \end{array}$	15.4 5.8	20.4 6.7	20.4 7.5	33.8 20.0	12.9 10.4	28.3 13.8	29.2 13.3	32.1 12.1	35.8 20.0	
Norrekvarn Norrekvarn	Scots pine Norway spruce	Control Deep-cultivated Control Deep-cultivated	0.0 0.0 0.0 0.0	0.0 0.2 0.1 0.0	2.4 2.9 1.9 0.1	5.6 3.6 5.4 0.6	7.3 4.7 18.2 1.3	79.1 43.6 18.9 8.9	3.8 3.8 5.3 0.9	6.7 4.0 17.8 0.7	7.6 4.4 25.3 3.8	8.7 5.1 20.9 1.8	
Sperlingsholm Sperlingsholm	Oak Small-leaved lime	Control Deep-cultivated Control Deep-cultivated	1.7 3.5 2.6 2.6	3.8 3.5 3.5 5.3	4.6 3.8 3.5 10.5	4.6 3.8 3.5 10.5	6.1 5.5 4.4 10.5	2.9 5.8 2.6 2.6	14.2 12.7 7.0 6.1	11.3 10.4 5.3 15.8	24.3 13.0 3.5 10.5	7.8 6.4 5.3 11.4	
Härsängen Härsängen	Norway spruce 90 Norway spruce 94	Control Deep-cultivated Control	1.1 0.0 1.1	2.1 0.1 12.4	19.1 0.1 12.7	28.7 0.2 12.7	43.6 1.3	13.2 7.9 10.0	66.7 28.6 21.7	56.7 8.7 50.7	76.1 31.9 47.2	55.2 16.1	

 Table 5. Dead and severely damaged seedlings, per cent of number of planted seedlings

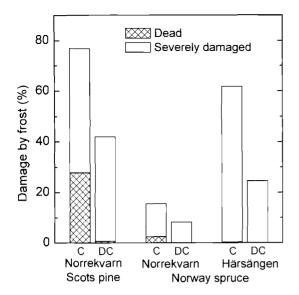


Fig. 3. Seedlings severely damaged or dead from frost during the first growing season at Norrekvarn. Accumulated values from the two first growing seasons are shown at Härsängen. At Norrekvarn both dead and dead + severely damaged seedlings are significantly different for both Scots pine and Norway spruce, but at Härsängen only dead + severely damaged seedlings are significantly different.

excluding lime at Sperlingsholm (Table 5). The positive effect of soil treatment was statistically significant only for Norway spruce at Härsängen and Norrekvarn (P values 0.001 and 0.02, respectively). It is noteworthy that both stands planted with birch showed high mortality and severe damage (Table 5). On both sites, the cause of damage was unknown for most of the trees on which damage was recorded. At Trollberget, which was unfenced, a high proportion of severe damage was caused by browsing. Frost-heaving was recorded in the fine-textured soil at Trollberget for both birch and Norway spruce, especially on deep-cultivated plots. At Sperlingsholm, drought was the most commonly recorded cause of damage to oak seedlings.

Stand development

Five years after planting, deep-cultivation was significantly positive for height growth in Lodgepole pine at Degerön, for Norway spruce at Härsängen, for Norway spruce and Scots pine at Norrekvarn, for oak at Sperlingsholm and for Silver birch at Sandbäcken. In year 10, the significant effect of deep-cultivation remained on all plots, with the exception of birch at

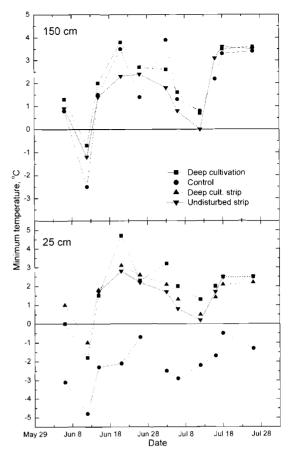


Fig. 4. Minimum temperatures at 25 cm and 1.5 m height, measured during the summer of 1990 at Norrekvarn. Deep-cultivated strip is the deep-cultivated area in the two blocks with partial deep-cultivation, and undisturbed strip is the undisturbed area in between.

Sandbäcken, oak at Sperlingsholm and Scots pine at Norrekvarn (Fig. 5, Table 6). Height growth of lime at Sperlingsholm and of birch at Trollberget was not significantly affected by soil treatment, neither five nor ten years from planting. Only for Norway spruce at Trollberget was height growth on deep-cultivated plots significantly less than that on control plots. No difference was found in height growth between complete deep-cultivation, and deep-cultivation in strips, at Härsängen and Norrekvarn, since no statistically significant block effects were detected in any year (data not shown).

Ten years after planting, basal area was significantly greater for deep-cultivated plots on all sites except Sperlingsholm (Fig. 6). The basal area at Trollberget was not calculated, because of the low mean height of the trees.

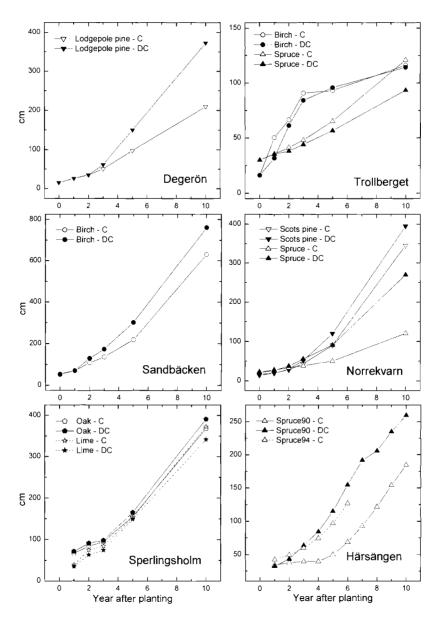


Fig. 5. Effect of soil treatment on mean tree height. C = Control plots and DC = Deep Cultivated plots. At Härsängen, Spruce90 and Spruce94 the seedlings are planted on control plots in the spring of 1990 and 1994, respectively.

At Härsängen, the deep-cultivated treatment mostly improved natural regeneration, especially for Scots pine (Table 7). Only the number of birches + others was not positively affected by deep soil cultivation. The basal area of naturally regenerated trees in year 10 was $3.4 \text{ m}^2 \text{ ha}^{-1}$ and $0.3 \text{ m}^2 \text{ ha}^{-1}$, for the deep-cultivated and control plots, respectively.

Top height was significantly greater on deepcultivated plots than on the control at Degerön only (Lodgepole pine, Table 8). On all other sites, soil treatment had no significant effect on top height ten years after planting. The coefficient of variation (CV) for tree height in the stands was calculated for four sites (Trollberget was excluded because of low mean tree height, and Härsängen because of replacement planting). Deep cultivation resulted in a lower CV, *i.e.* lower variability of tree height at Degerön, Sandbäcken and Norrekvarn (Fig. 7).

		P values										
Location	Tree species	Year 0	Year 1	Year 2	Year 3	Year 5	Year 10					
Degerön	Lodgepole pine	0.841	0.975	0.705	0.022	0.007	0.004					
Trollberget Trollberget	Silver birch Norway spruce	0.845 0.995	0.003 0.919	0.113 0.120	0.126 0.077	0.662 0.065	0.452 0.036					
Sandbäcken	Silver birch	0.335	0.064	0.051	0.016	0.006	0.116					
Norrekvarn Norrekvarn	Scots pine Norway spruce	0.060 0.247	0.518 0.443	0.124 0.017	0.024 0.0004	0.045 0.0002	0.232 0.002					
Sperlingsholm Sperlingsholm	Oak Small-leaved lime	_	0.130 0.277	0.190 0.090	0.405 0.115	0.012 0.430	$\begin{array}{c} 0.088\\ 0.470\end{array}$					
Härsängen	Norway spruce 90	_	0.031	0.011	0.001	0.003	0.004					

Table 6. *P-values from ANOVA testing for mean height, years* 0-10 *after planting, for the soil treatments deep-cultivated and control*

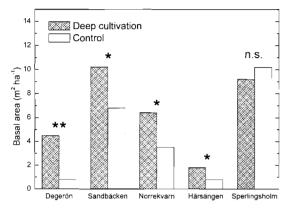


Fig. 6. Basal area for all living trees, ten years after planting, for deep-cultivated and control plots. In the mixed stands at Norrekvarn and Sperlingsholm, the figure shows the basal area for both tree species. Naturally regenerated trees were not included in the calculation.

Discussion

Damage and mortality

In general, complete soil-cultivation decreased damage and improved survival compared with the control. This was expected, and accords with previous Scandinavian studies (Örlander *et al.*, 1990, Neckelmann, 1995, 1998), whereas experiments elsewhere, *e.g.* Great Britain, have shown fewer problems with damage and mortality (Thomson & Neustein, 1973). The most significant positive effect of complete cultivation was the reduction of frost injury. This was especially evident at the frost-prone sites Norrekvarn and Härsängen (Figures 2, 3; *cf.* Kohh, 1970; Neckelmann, 1998). Competition between seedlings and field-layer vegetation was not a sig-

14

nificant problem in the present experiment, because vegetation close to the seedlings was removed on the control plots too. Pine weevil usually causes severe damage on regeneration areas in Sweden (e.g. Örlander & Nilsson, 1999), but since all plots were either established on old farmland or in clearfelled areas older than four years, this insect did not cause damage in the present study. One significant disadvantage observed for complete soil-cultivation, was the increased risk of frost-heaving. This was most pronounced on the silty site at Trollberget, but the problem was evident also on other sites with fine-textured soils. An increased risk of frostheaving was expected after deep cultivation. since fine-textured soil was brought up from deep in the soil profile (cf. Goulet, 1995).

Even though survival was lower on control plots than on deep-cultivated plots, this is not regarded as a problem for the future analysis of the experiments. However, there is one exception: the plots planted with Silver birch at Trollberget. Birch was established on two sites, both of which showed high mortality. We can only partly explain the reason for the poor survival of Silver birch. At Trollberget, dieback at the top of the seedlings was recorded already in the after first year after planting. A plausible explanation for this was that a fungus infected the seedlings while they were still at the nursery. The infection may have been caused by any one of several fungi, e.g. Godronia multispora, Fusarium sp, Botrytis cinerea, all of which give similar symptoms. Browsing damage was also recorded, as well as damage by frost-heaving, but the agents of most of the damage were

		Stems ha ⁻¹									Height (cm)							
		Year 5				Year 10				Year 5				Year 10	- с			
Block _	Treatment	Scots pine	Norway spruce	Birch + others	Total	Scots pine	Norway spruce	Birch + others	Total	Scots pine	Norway spruce	Birch + others	Mean	Scots pine	Norway spruce	Birch + others	Mean	
1	DC C	25250 1750	2500 0	0 750	27750 2500	22700 3000	2150 0	0 200	24850 3200	75 50	44	43	72 48	208 99	65	74	196 97	
2 2	DC C	14750 500	1500 250	750 500	17000 1250	12750 3400	1600 0	0 200	$\begin{array}{r}14350\\3600\end{array}$	73 132	42 18	35 57	68 79	191 73	75	90	178 74	
3 3	DC C	9250 250	3000 0	250 250	12500 500	7950 2000	3200 400	200 200	11350 2600	69 19	42	105 80	64 50	204 89	69 47	113 25	165 78	
4 4	DC C	6000 2000	9000 0	0 250	15000 2250	6350 2700	6950 200	0 400	13300 3300	74 33	40	110	54 41	199 83	57 30	126	125 85	
All All	DC C	13800 1100	4000 50	250 450	18100 1600	12450 2800	3500 150	50 250	1 <i>5</i> 9 <i>5</i> 0 3200	73 49	41 18	53 62	66 52	202 86	63 41	113 88	171 84	

Table 7. Natural regeneration at Härsängen in years 5 and 10. DC = Deep Cultivation and C = Control

			Height (cr	m)	P values	
Location	Tree species	Soil treatment	Year 5	Year 10	Year 5	Year 10
Degerön	Lodgepole pine	Control Deep cultivated	151 205	315 460	0.014	0.023
Trollberget	Silver birch	Control Deep cultivated	148 151	162 167	0.432	0.802
Trollberget	Norway spruce	Control Deep cultivated	97 89	177 158	0.306	0.340
Sandbäcken	Silver birch	Control Deep cultivated	337 434	882 957	0.066	0.205
Norrekvarn	Scots pine	Control Deep cultivated	148 183	474 519	0.012	0.159
Norrekvarn	Norway spruce	Control Deep cultivated			-	
Sperlingsholm	Oak	Control Deep cultivated	211 235	499 518	0.056	0.268
Sperlingsholm	Small-leaved lime	Control Deep cultivated	_	-	_	_
Härsängen	Norway spruce 90	Control Deep cultivated	137 219	434 451	0.002	0.633

Table 8. Top height, defined as the mean height of the 100 tallest trees ha^{-1} , and p-values from ANOVA

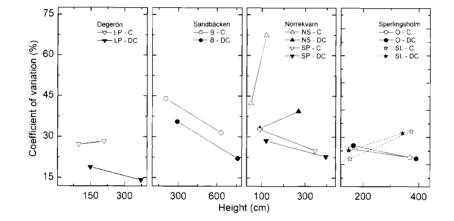


Fig. 7. The coefficient of variation for height for year 5 and 10 at four of the sites. The X-axis shows the mean height at the two inventories. C = Control plots and DC = Deep Cultivated plots. LP = Lodgepole pine, B = Silver birch, NS = Norway spruce, SP = Scots pine, O = Pedunculate oak and <math>SL = Small-leaved lime.

unknown. Mortality was also high in the Silver birch plantation at Sandbäcken, without any obvious explanation. However, enough seedlings survived to make future assessments interesting.

At Härsängen, seedlings from the first planting on control plots were severely injured by summer frosts during the years after planting. Therefore, we decided to replant these plots in 1994. This was done slightly differently than the original planting. The same seedling type and provenance were used, but they were planted in 'inverted' patches (humus and mineral soil placed upside down) instead of in scarified patches. Inversion has proved to be a more favourable establishment method than scarified patches (cf. Örlander et al., 1998). Seedlings from the replanting were less affected by frost injury than those originally planted. Data from the most relevant weather station (Torup, 30 km from Härsängen) showed that minimum temperatures during the frost-sensitive period did not differ for the original planting and replanting during the establishment periods. Thus

it is likely that a more favourable soil treatment could decrease frost injury (cf. Langvall et al., 2001).

Growth

In general, deep-cultivated plots showed considerably higher initial growth than control plots (Fig. 5). The positive relative effect of deep cultivation was larger for basal area (Fig. 6) than for height growth, a finding in accordance with the results of Thomson & Neustein (1973). However, since stems shorter than 1.3 m are not included when basal area is calculated, it is likely that we underestimated basal-area growth on control plots, where there are more small trees. Since basal area was calculated only for the last measurement (year 10), it was not possible to predict whether there was a different growth trend when the two soil treatments were compared. On most sites, height growth data indicated (Fig. 5) that the superiority of deep, complete cultivation, when measured in absolute terms, increased with time, whereas the relative differences tended to decrease with time. This was even more evident for top height (Table 8).

In view of the differences in damage and mortality, lower growth was expected on control plots than on deep-cultivated plots, for some years after planting. The growth reduction was most pronounced for control plots on sites where severe frost damage occurred (Norrekvarn and Härsängen), and for Lodgepole pine at Degerön. It is commonly reported that site preparation results in a relatively short positive growth response period (e.g. Nilsson & Örlander, 1999). The site preparation effect achieved in practice often corresponds to 0.5-1 year of growth. The effect is explicable as a result of reduced damage (e.g. Nilsson & Örlander, 1995; Örlander & Nilsson, 1999; Langvall, Nilsson & Örlander, 2001). Following site preparation (patches, mounds or trenches), nutrient and water availability usually improves, but with time this effect becomes less important as the seedlings' roots grow and exploit the soil outside the scarified area.

On two of the sites, no positive effect of site preparation on seedling growth was found (Trollberget and Sperlingsholm). Both sites were former farmland and both locations had finetextured soil. At Trollberget, frost-heaving of the seedlings was certainly a major factor which reduced growth for several years, especially on deep-cultivated plots. Silty sites, such as Trollberget, are sensitive to frost-heaving (Goulet, 1995). The soil movements during frost-heaving injure fine roots, hence leads to reduced seedling growth - if the seedling survives. At Sperlingsholm, both initial damage and growth were similar for both species on control and deep-cultivated plots. Thus growth conditions were probably comparable, regardless of soil treatment. The site quality at Sperlingsholm is very good for Swedish conditions, and the farmland had produced good crops before the experiment was established. Competition between seedlings and vigorously growing grass was probably the only potential growth-limiting factor at that site. However, the vegetation was controlled by deep cultivation, and by herbicides on control plots. The vegetation, therefore, did not significantly influence seedling growth.

The long-term aim of the present experiment is to assess whether deep cultivation improves or reduces site quality. So far, the only site at which top height remained greater over the first ten years on deep-cultivated plots was that with Lodgepole pine at Degerön. Ten vears after planting, soil density was still lower and competing field-laver vegetation was still sparser on deep-cultivated plots than on controls. Both factors are important to root and stem growth, and could explain the advantage of deep cultivation (cf. Ross & Malcolm, 1982). The positive growth response on poor sandy soil and for pine agrees well with previous findings in Swedish experiments (Örlander et al., 1996). However, it would be unwise to draw conclusions about long-term growth at this early stage of the present experiment.

The results from Norrekvarn indicate that there were positive long-term effects of deep soil cultivation on height growth in Norway spruce. However, we consider that differences in frost damage caused most of the observed difference in growth between treatments. Repeated frost probably reduced growth for several years, especially on the control plot (*cf.* Langvall *et al.*, 2001). Moreover, the superior growth of Norway spruce on deep-cultivated plots probably is also an effect of differences in competition with Scots pine. Norway spruce was more damaged than was Scots pine. Since seedlings on control plots were damaged more than seedlings on deep-cultivated plots, the result was a larger size difference between the two species on control plots. This has probably favoured height growth in Scots pine, and disfavoured Norway spruce on control plots.

At Härsängen, the rate of height growth on deep-cultivated plots decreased for 6-7 years after planting (Fig. 5). It was also clearly observed that the spruce needles were vellower on deep-cultivated plots than on the control. The soil at Härsängen is acidic and relatively poor in nutrients. We therefore suspected that a nutrient deficiency had occurred. Rapid mineralisation of nutrients in the early years after deep cultivation could theoretically have caused a soil nutrient deficiency after several years (Johansson, 1994). Another hypothesis was that competition from the abundant natural regeneration of Scots pine (cf. Table 7) caused nutrient deficiency in spruce. Interestingly, there were no signs of nutrient deficiency in Scots pine. A small experiment was therefore established in the buffer zone of the experimental plots. The results from this study have not yet been fully evaluated, and will be reported elsewhere, but so far (at age 10), fertilisation or the removal of Scots pine and field-layer vegetation has not improved growth in spruce. The causes of growth reduction are therefore still unclear.

Stand structure

As expected, deep-cultivation resulted in a more even stand structure (*cf.* Weiner & Thomas, 1986; Nilsson & Allen, in prep.). The lower CV of height is probably a reflection of a more stable environment, a lower degree of competition and less damage during the establishment period, for seedlings planted on deep-cultivated plots than for those on control plots.

Sperlingsholm, which was intensively managed and homogeneous farmland when the experiment began, showed almost no effect of soil treatment on the CV. The relatively intensive herbicide treatment on control plots probably also decreased site heterogeneity.

Variability in forests of equal age generally increases with age or size, but at the onset of self-thinning, variability generally decreases as a result of higher mortality among smaller trees in the stand (Weiner & Thomas, 1986). The stands in this study have not yet attained their maximum leaf area, and self-thinning is very low. In the future, variability between the two soil treatments will probably decrease as a result of both self-thinning and thinning operations.

Practical considerations

The long-term effects on growth of complete deep-cultivation still remain to be evaluated. On the basis of ten years' results, we conclude that the growth and survival of conifer seedlings (Norway spruce, Scots pine and Lodgepole pine) on sandy or frost-prone sites or both, generally will benefit from deep soil-cultivation compared to patch scarification. Silty sites exposed to summer frosts are also positively affected by deep soil-cultivation, but on such sites, the risk of frost-heaving increases after deep soilcultivation. For deciduous seedlings the result varied, but survival of birch was improved by deep soil-cultivation. Frost-heaving was also a problem for deciduous seedlings planted in finetextured soils after deep cultivation. On former farmland, deep cultivation may be an effective way of controlling field-layer vegetation. Deep cultivation provides a more uniform environment during the establishment phase, which probably leads to reduced variability in tree size in the future stand. Soil treatment in strips, with half the surface area cultivated, seems to be equally as efficient as complete treatment.

Consideration of future uses of the experiment

With the exception of the Silver birch plots at Trollberget, regeneration has been secured at age ten, and we believe that all other sites can be used in future yield studies. The trees from the different planting occasions on control plots at Härsängen must be separated in future, since the age difference may affect the analyses. The dense natural regeneration of Scots pine on deep-cultivated plots at Härsängen may have affected the growth of Norway spruce seedlings. However, after the ten-year revision, natural regeneration was removed from that plot and the long-term effect of the pines is probably limited. The spots with two seedlings in each position (Scots pine/Norway spruce) at Norrekvarn were cleared after year 10, leaving a first choice Scots pine (undamaged trees only). Since the spots with double seedlings were mixed with plots

planted with Norway spruce only, a mixed Scots pine/Norway spruce stand was created. At Sperlingsholm, a cleaning/thinning is planned for year 15, when the species mixture (oak/lime) will also be regulated. On all sites, it is important that thinning is done from below in future, in order to allow for analysis of top-height development.

References

- Anon. 1998. Beståndsanläggning. Skogsstyrelsen, meddelande 1998, 5, 1–30. (Swedish)
- Buchholz, F. & Neumann, E. 1964. Der Einfluss der Bodenbearbeitung und Dungung auf den Wasserhaushalt und die Durchwurzelung sandiger Waldböden Brandenburgs. *Albrecht-Thaer-Archiv* 8, 525–536. (German)
- Burschel, P., Eder, R., Kantari, D. & Rehfuess, K.E. 1977. Wirkungen verschiedener Bodenbearbeitungsverfahren auf Wachstum, Phytomasseakkumulation und Nährelementvorräte junger Kiefernwaldökosysteme (*Pinus sylvestris* L.) *Forstwissenschaftliches Centralblatt* 96, 321–338. (German)
- Goulet, F. 1995. Frost heaving of forest tree seedlings: a review. *New Forest* 9, 67–94.
- Hetch, W., Kramer, W. & Wessels, W. 1981. Bodenkundliche und waldbauliche Auswirkungen einer kombinierten Meliorationsmassname in Forstamt Syke. *Der Forst- und Holzwirt 36*, 548–554 (German).
- Hochtanner, G. & Seitschek, O. 1964. Wuchsleistungen von Kiefernbestände auf Meliorierungsflächen nach den Bodenwöhrer Verfaren. *Forstwissenschaftliches Centralblatt* 83, 1–23 (German).
- Johansson, M-B. 1987. Radikal markberedning olämpligt sätt att utnyttja kväveförrådet i avverkningsresterna. Sveriges Skogsvårdsförbunds Tidsskrift 2, 35-41 (Swedish).
- Johansson, M-B. 1994. The influence of soil scarification on the turn-over rate of slash needles and nutrient release. *Scandinavian Journal of Forest Research* 9, 170–179.
- Kardell, L. 1987. Kan naturen undvara ris och stubbar? Skogsfakta konferens, no. 10, 9–27. Swedish University of Agricultural Science, Uppsala, Sweden. (Swedish).
- Kohh, E. 1970. Bidrag till frågan om skogsmarksplöjning. Sveriges Skogsvårdsförbunds Tidskrift 2, 35-41 (Swedish).
- Lähde, E. 1978. Effect of soil treatment on physical properties of the soil and on development of Scots pine and Norway spruce seedlings. *Communicationes Instituti Forestalis Fenniae* 94(5), 1-59. (Finnish, Eng. summary).
- Langvall, O., Nilsson, U. & Örlander, G. 2001. Frost damage to planted Norway spruce seedlings – influence of site preparation and seedling type. *Forest Ecology and Management 141*, 225–237.

Lieffers, V.J. & Titus, S.J. 1989. The effects of stand

density and nutrient status on size inequality and resource allocation in lodgepole pine and white spruce seedlings. *Canadian Journal of Botany* 67, 2900–2903.

- Lundmark, J.-E. 1977. Marken som en del i det skogliga ekosystemet. Sveriges Skogvårdsförbunds Tidskrift 2, 109–122. (Swedish)
- Neckelmann, J. 1995. To foryngelseforsøg i rødgran på midtjysk hedeflade. Skovbrugsserien, forskningscentret for skov og landskab 16, 1–180. (Danish).
- Neckelman, J. 1998. Foryngelse av rødgran på heden II. Jordbearbejdning og hjælpetræer på renavdrift. Dansk Skovbruks Tidsskrift 98(1), 1–24. (Danish)
- Nilsson, U. & Örlander, G. 1995. Effects of regeneration methods on drought damage to newly planted Norway spruce seedlings. *Canadian Journal of Forest Research 25*, 790–802.
- Nilsson, U. & Örlander, G. 1999. Vegetation management on grass dominated clearcuts in southern Sweden. *Canadian Journal of Forest Research 29*, 1015–1026.
- Nilsson, U. & Allen, H.L. 2002. Development of size hierarchies prior to the onset of density-dependent mortality in irrigated and fertilized loblolly pine stands. *Canadian Journal of Forest Research 32*, 989–996.
- Örlander, G., Egnell, G. & Albrektson, A. 1996. Longterm effects of site preparation – an evaluation of five 24 to 71-years-old field experiments in Scots pine in Sweden. *Forest Ecology and Management* 86, 27–37.
- Örlander, G., Gemmel, P. & Hunt, J. 1990. Site preparation. A Swedish overview. *FRDA Report* 105, 1-57.
- Örlander, G., Hallsby, G., Gemmel, P. & Wilhelmsson, C. 1998. Inverting improves establishment of *Pinus contorta* and *Picea abies* – 10-year results from a site preparation trial in northern Sweden. *Scandinavian Journal of Forest Research* 13, 160–168.
- Örlander, G. & Langvall, O. 1993. The Asa shuttle A system for mobile sampling of air temperature and radiation. *Scandinavian Journal of Forest Research* 8, 359–372.
- Örlander, G. & Nilsson, U. 1999. Effect of reforestation methods on pine weevil (*Hylobius abietis*) damage and seedling survival. *Scandinavian Journal* of Forest Research 14, 341–354.
- Rehfuess, K.E. 1978. Aufgaben und Leitlinien waldbodenkundlicher Forschung – Zum Gedanken an Walter Wittich. Forstarchiv 49, 85–89. (German).

- Ross, S.M. & Malcolm, D.C. 1982. Effects of intensive forestry cultivating practices on upland heath soils in south-east Scotland. *Forestry* 55, 155–171.
- Thompson, D.A. 1984. Ploughing of forest soils. Forestry Commission, UK, Leaflet 71, 1-23.
- Thomson, J.H. & Neustein, S.A. 1973. An experiment in intensive cultivation of an upland heath. *Scottish Forestry* 27, 211–221.
- Vitousek, P.M., Andariese, S.W., Matson, P.A., Morris, L. & Sanford, R.L. 1992. Effects of harvest intensity, site preparation, and herbicide use on soil nitrogen transformations in a young loblolly pine plantation. *Forest Ecology and Management 49*, 277–292.
- Weiner, J. & Thomas, S.C. 1986. Size variability and competition in plant monocultures. *Oikos* 47, 211–222.
- Wilson, K. & Pyatt, D.G. 1984. An experiment in intensive cultivation of an upland heath. *Forestry* 57, 117–141.
- Wittich, W. 1942. Die Aktivierung von Rohhumus

extrem ungünstiger Beschaffenheit. Zeitschrift für Forst- und Jagdwesen 74, 241–271 (German).

Zar, J. 1986. *Biostatistical Analysis*. Prentice-Hall Inc., New Jersey, USA.

Acknowledgements

The Swedish Council for Forestry and Agricultural Research provided financial support and the Swedish National Forestry Board supported this study. Urban Nilsson (Southern Swedish Forest Research Centre, SLU) is thanked for statistical calculations and valuable comments on the manuscript. Göran Hallsby (Department of Silviculture, SLU), Torkel Welander (Southern Swedish Forest Research Centre, SLU) and two anonymous referees also made valuable comments on the manuscript. Morgan Erixon, Eric Jansson, Magnus Petersson and Rolf Övergaard are thanked for technical assistance.